

1 December 2023

Emily Shepherd Branch Secretary Australian Nursing and Midwifery Federation - Tasmanian Branch Sent via email: <u>enquiries@anmftas.org.au</u> CC: Cassandra.Gravenall@crowehorwath.com.au

Dear Emily Shepherd

Australian Nursing and Midwifery Federation - Tasmanian Branch Financial Report for the year ended 30 June 2023 – (FR2023/145)

I acknowledge receipt of the financial report for the year ended 30 June 2023 for the Australian Nursing and Midwifery Federation - Tasmanian Branch. The documents were lodged with the Fair Work Commission (the Commission) on 9 November 2023.

The financial report has now been filed.

The financial report was filed based on a primary review. This involved confirming that the financial reporting timelines required under sections 253, 265, 266 and 268 of the *Fair Work (Registered Organisations) Act 2009* (RO Act) have been satisfied, all documents required under section 268 of the RO Act were lodged and that various disclosure requirements under the Australian Accounting Standards, RO Act and reporting guidelines have been complied with. A primary review does not examine all disclosure requirements.

Please note that the financial report for the year ending 30 June 2024 may be subject to an advanced compliance review.

You are not required to take any further action in respect of the report lodged. I make the following comments to assist you when you next prepare a financial report. The Commission will confirm these concerns have been addressed prior to filing next year's report.

Reference to Registered Organisations Commissioner

The Fair Work Commission (the Commission) has been the regulator for registered organisations since 6 March 2023. All references to the Registered Organisations Commission and Commissioner of the Registered Organisations Commission must be changed to the Fair Work Commission and General Manager of the Fair Work Commission.

I note that item (5)(v) of the Committee of Management statement and note 18 refer to the Commissioner instead of the General Manager of the Fair Work Commission.

In future years, please update these items accordingly.

Reporting Requirements

The Commission's website provides a number of factsheets in relation to the financial reporting process and associated timelines. The website also contains the section 253 reporting guidelines and a model set of financial statements.

The Commission recommends that reporting units use these model financial statements to assist in complying with the RO Act, the section 253 reporting guidelines and Australian Accounting Standards. Access to this information is available via <u>this link</u>.

If you have any queries regarding this letter, please call 1300 341 665 or email regorgs@fwc.gov.au.

Yours sincerely

Kylie Ngo Fair Work Commission



13 November 2023

Fair Work Commission Financial Reporting Team

Via email: regorgs@fwc.gov.au

Contact: Jessica Bennett Phone: (03) 6223 6777 Email: Jessica.bennett@anmftas.org.au

Re: Australian Nursing and Midwifery Federation (Tasmanian Branch) Financial Report for Year Ended 30 June 2023

Further to our phone communication on 10 November 2023 following our contact with the Commission to remedy a referencing matter in our lodged Financial Report for Year Ended 30 June 2023, that being an inconsistency in the inclusion of 'Tasmanian Branch' where the Australian Nursing and Midwifery Federation is referenced in the report.

As has been suggested by Commission representatives, we have replaced the cover sheet to the Financial Report with a sheet that includes the words 'Tasmanian Branch' in the title. We have also created a notes page to attach to the front of the Financial Report that clarifies that referencing to the Australian Nursing and Midwifery Federation should be taken to mean the Tasmanian Branch where the Branch name is not stated. Also noted is the exception of circumstances where it implicitly states the words 'National Office', 'Federal Office' or the reference to the Australian Nursing and Midwifery Federation journal level and capitation fees on page 22.

The amended cover page and referencing cover notes are attached to the Financial Report that has been made available to members on our website.

Please find attached the amended Financial Report for lodgement.

Yours sincerely,

Emily Shepherd Branch Secretary

Enc. Financial Report YE 30 June 2023

Australian Nursing and Midwifery Federation (Tasmanian Branch)

s.268 Fair Work (Registered Organisations) Act 2009

Certificate by prescribed designated officer

Certificate for the year ended 30 June 2023

I, Emily Shepherd, being the Branch Secretary of the Australian Nursing and Midwifery Federation (Tasmanian Branch) certify:

- that the documents lodged herewith are copies of the full report for the Australian Nursing and Midwifery Federation (Tasmanian Branch) for the period ended referred to in s.268 of the *Fair Work (Registered Organisations) Act 2009*; and
- that the full report was provided to members of the reporting unit on 25 October 2023 (via the Branch website); and
- that the full report was presented to a meeting of the committee of management of the reporting unit on 3 November 2023 in accordance with s.266 of the *Fair Work* (*Registered Organisations*) Act 2009.

Signature of prescribed designated officer:

theat

Name of prescribed designated officer: Emily Shepherd

Title of prescribed designated officer: Branch Secretary

Dated: 3 November 2023



Notes on Referencing

This is the consolidated Financial Report of the Australian Nursing and Midwifery Federation (Tasmanian Branch) for the Year Ended 30 June 2023.

All referencing to the Australian Nursing and Midwifery Federation contained within the report is taken to be referencing the Tasmanian Branch. This is with the exception of where it implicitly states the Australian Nursing and Midwifery Federation National Office or Federal Office and the reference to the Australian Nursing and Midwifery Federation journal levy and capitation fees on page 22.

Yours sincerely,

theatthe

Emily Shepherd Australian Nursing & Midwifery Federation (Tasmanian Branch) Branch Secretary

Australian Nursing and Midwifery Federation Tasmanian Branch

Consolidated Financial Report

For the Year Ended 30 June 2023

Contents

For the Year Ended 30 June 2023

-	-		
- E		~	-
- 6	- d	u	e

÷

٠

Financial Report	
Operating Report	1
Statement by the Branch Committee	4
Consolidated Statement of Comprehensive Income	5
Consolidated Statement of Financial Position	7
Consolidated Statement of Changes in Equity	8
Consolidated Statement of Cash Flows	9
Notes to the Financial Statements	10
Subsection 225 (2A) Report	40
Auditors Independence Declaration	41
Independent Audit Report	42

Operating Report

30 June 2023

.

.

I, Emily Shepherd, being the designated officer responsible for preparing this financial report for the financial year ended 30 June 2023 of Australian Nursing and Midwifery Federation, report as follows:

(a). General information

Committee Members

The members of the Committee throughout the year and at the date of this report were:

Names	Appointed/Resigned
James Lloyd	
Monica Werner	
Emily Shepherd	
Kylie Atwell	
Sarah Hill	
Andrew Ostler	
Astrid Tiefholz	
Grace Patten	
Tristan Streefland	Resigned 30/11/2022
Tom Millen	Resigned 30/11/2022
William Gordon	Appointed 30/11/2022

Members of the Committee have been in office since the start of the financial year to the date of this report unless otherwise stated.

Operating Report

30 June 2023

(a). General information

Principal Activities

- i) The Australian Nursing and Midwifery Federation ("the Branch") provides industrial advocacy and services to members involved in the nursing profession.
- ii) The Branch functions as a single entity and acts under its Constitution and Rules and reports under the *Fair Work (Registered Organisations) Act 200*9.
- iii) The development of Branch policy is the responsibility of the governing body, the National Council, on which all State and Territory Branches are represented.
- iv) The implementation of this policy is overseen by the National Executive through the Australian Nursing and Midwifery Federation National Office.
- v) Within the framework of National policy, development and implementation of the activities and operations of the Tasmanian Branch is set by the members of the Tasmanian Committee.
- vi) These activities are referred to the various Tasmanian Branch Divisions who deliver the activities and services that address the various objectives and targets set for them.

Significant Changes in principal activities

There were no significant changes in the Branch's principal activities during the financial year.

Significant Changes in financial affairs

There were no significant changes in the Branch's financial activities during the financial year.

Number of Members & Right to Resign

As at 30 June 2023 the Australian Nursing and Midwifery Federation, had 8,153 members (2022: 8,188 (inclusive all categories)).

In accordance with Rule 10 of the Federal Rules of the Australian Nursing and Midwifery Federation a member may resign from membership by written notice addressed and delivered to the Branch Secretary in which he or she is a member.

Number of Employees

As at 30 June 2023, the Australian Nursing and Midwifery Federation maintains full time equivalent employment of 31 employees (2022: 31).

Superannuation Trustees

No officer or employee of the reporting unit holds a position as a trustee or director of a superannuation entity or exempt public superannuation fund scheme, where the criteria for holding such as position is that they are an officer or member of the reporting unit.

Operating Report

30 June 2023

.

.

(b). Members Advice

- vii) Under Section 174 of Fair Work (Registered Organisations) Act 2009, a member may resign from membership written notice addressed and delivered to the Branch Secretary; and
- viii) The register of members of the reporting unit was maintained in accordance with the Fair Work (Registered Organisations) Act 2009.

(c). Operating Results and Review of Operations for the Year

The surplus from ordinary activities for the year amounted to \$ 305,144 (2022: \$464,553). There have been no significant changes in the nature of ordinary activities during the 2023 financial year.

Signed in accordance with a resolution of the Members of the Committee:

..... Signature of Branch Secretary:

Name and title of designated officer: Emily Shepherd Branch Secretary

Signed in accordance with a resolution of the Members of the Branch Committee:

Dated this 6th day of October 2023.

Statement by the Branch Committee

On the 6th October 2023 the Committee of the Australian Nursing and Midwifery Federation passed the following resolution in relation to the general purpose financial report (GPFR) of the reporting unit for the period ended 30 June 2023.

The Committee declares in relation to the GPFR that in its opinion:

- (1) The financial statements and notes comply with the Australian Accounting Standards;
- (2) The financial statements and notes comply with the reporting guidelines of the Commissioner;
- (3) The financial statements and notes give a true and fair view of the financial performance, financial position and cash flows of the reporting unit for the financial year to which they relate;
- (4) There are reasonable grounds to believe that the reporting unit will be able to pay its debts as and when they become due and payable;
- (5) During the financial year to which these GPFR relate and since the end of that year:

i) meetings of the Committee were held in accordance with the rules of the organisation including the rules of the Branch concerned; and

ii) the financial affairs of the reporting unit have been managed in accordance with the rules of the organisation including the rules of the Branch concerned; and

iii) the financial records of the reporting unit have been kept and maintained in accordance with *Fair Work* (*Registered Organisations*) *Act* 2009; and

iv) where the organisation consists of two or more reporting units, the financial records of the reporting unit have been kept, as far as practicable, in a consistent manner to each of the other reporting units of the organisation; and

v) where information has been sought in any request of a member of the reporting unit or the Commissioner duly made under section 272 of the *Fair Work (Registered Organisations) Act 2009* has been provided to the member or Commissioner; and

vi) no orders have been made by the Fair Work Commission under section 273 of the *Fair Work* (*Registered Organisations*) Act 2009 during the period.

Signed in accordance with a resolution of the Members of the Committee:

Signature of Branch Secretary:	\ \
	1
Name and title of designated officer: Emily Shepherd Bran	N ich Secretary

023.	
	023.

Consolidated Statement of Comprehensive Income

For the Year Ended 30 June 2023

•

•

Revenue from contracts with customers 20,009 36,340 Delegates sponsorship 20,009 36,340 RTO fees 845,472 797,071 Subscriptions received 5,354,878 5,195,797 Capitation fees and other revenue from another reporting unit 2(a) - Levies 2(b) - - Total Revenue from contracts with customers 6,267,894 6,069,222 Income from furthering objectives 2(c) - - Grants 2(c) - - Infection Control Training income - 48,060 - Infection Control Training income - - - Cher revenue -8,219 12,917 - Gain on disposal of assets 30,683 18,955 <		Note	2023 \$	2022 \$
Delegates sponsorship 20,009 36,340 Seminars 47,553 40,014 RTO fees 845,472 77,071 Subscriptions received 5,354,878 5,195,797 Capitation fees and other revenue from another reporting unit Levies 2(a) - Total Revenue from contracts with customers 6,267,894 6,069,222 Income from furthering objectives 2(c) - - Income recognised from volunteer services 2(d) - - Other income - 48,060 - Interest income 25,100 4,627 Movie ticket sales 8,279 12,917 Other revenue 72,072 222,495 - - - Total Income - - - - - Gain on disposal of asets 30,583 18,955 Recovery of wages for employees - - - Total Income 72,072 222,495 744,007 Affiliation fees, adjetaion fees and levies 3(a) 249,619 232,557 Adve	Revenue from contracts with customers			
Seminars 47,535 40,014 RTO fees 845,472 797,071 Capitation fees and other revenue from another reporting unit Levies 2(a) - Total Revenue from contracts with customers 6,267,894 6,069,222 Income from furthering objectives 2(c) - - Corter income - - - Infection Cortol Training income 2(d) - - Infection Cortol Training income - - - Other revenue - reporting services - - - Gain on disposal of assets 30,583 18,955 - Recovery of wages for employees - - - Total ther income - - - Total corting fees 38,925 36,525 - - Adventising 11,916 <			20 009	36,340
RTO fees 845,472 797,071 Subscriptions received 5,354,878 5,195,797 Capitation fees and other revenue from another reporting unit Levies 2(a) - Total Revenue from contracts with customers 6,267,894 6,069,222 Income from furthering objectives 6,267,894 6,069,222 Income recognised from volunteer services 2(d) - Other income - 48,060 Inferest income - 48,060 Interest income 8,110 137,936 Other revenue - - Other revenue - - Total other income 72,072 222,495 Total Income - - Total other income - - Total Income 6,339,966 6,291,717 Less: Expenses - <td< td=""><td></td><td></td><td></td><td></td></td<>				
Subscriptions received 5,354,878 5,195,797 Capitation fees and other revenue from another reporting unit Levies 2(a) - - Total Revenue from contracts with customers (b) - - Income from furthering objectives (c) - - Grants 2(c) - - - Income recognised from volunteer services 2(d) - - - Other income - 48,060 - - - Infection Control Training income - 48,060 48,279 12,917 Other revenue 7,921 2,917 12,917 13,7936 18,955 Recovery of wages for employees - - - - - Retal income - - - - - - Total other income 72,072 222,495 - - - - Total other income - - - - - - - - - -			1	
Capitation fees and other revenue from another reporting unit Levies 2(a) - - Total Revenue from contracts with customers 6,267,894 6,069,222 Income from furthering objectives 2(c) - - Grants 2(c) - - Income recognised from volunteer services 2(d) - - Other income 2(d) - - Infection Control Training income - 48,060 Interest income 8,110 137,936 Other revenue 8,110 137,936 Other revenue 8,110 137,936 Other revenue 8,110 137,936 Other revenue - reporting services - - Gain on disposal of assets 30,583 18,955 Recovery of wages for employees - - Total throme 72,072 222,495 Total income 72,072 222,495 Accounting fees 38,925 36,525 Advertising 11,916 11,843 Bank charges				
Levies 2(b) - - Total Revenue from contracts with customers 6,267,894 6,069,222 Income from furthering objectives 2(c) - - Grants 2(c) - - Income recognised from volunteer services 2(d) - - Other income 2(d) - - Infection Control Training income - 48,060 Interest income 8,110 137,936 Other revenue 8,110 137,936 Other revenue - reporting services - - Gain on disposal of assets 30,583 18,955 Recovery of wages for employees - - Total Income 72,072 222,495 Total Income 6,339,966 6,291,717 Less: Expenses 3(a) 249,619 232,557 Adventilies 3(a) 249,619 232,557 Adventilies 11,916 11,843 18,916 Commissions 40,567 32,002 2002		2(2)	5,554,676	5,155,757
Total Revenue from contracts with customers 6,267,894 6,069,222 Income from furthering objectives 2(c) - - Grants 2(c) - - Income recognised from volunteer services 2(d) - - Other income Infection Control Training income - 48,060 Interest income 8,110 137,936 Other revenue - reporting services - - Other revenue - reporting services - - Gain on disposal of assets 30,583 18,955 Recovery of wages for employees - - Rental income - - Total other income 72,072 222,495 Total income 6,339,966 6,291,717 Less: Expenses 3(a) 249,619 232,557 Advertising 51,917 44,007 27,432 Affiliation fees, capitation fees and levies 3(a) 249,619 232,557 Amenities 11,976 11,843 Bank charges 137,840 108,916 </td <td></td> <td></td> <td>-</td> <td>-</td>			-	-
Income from furthering objectives 5,267,394 6,059,222 Income from furthering objectives 2(c) - - Income recognised from volunteer services 2(d) - - Other income 2(d) - - Infection Control Training income - 48,060 4,627 Movie ticket sales 8,279 12,917 - - Other revenue 8,110 137,936 - - Gain on disposal of assets 30,583 18,955 - - - Rental income - - - - - - Total other income 72,072 222,495 - - - - Total ncome 6,339,966 6,291,717 Less - - - Accounting fees 3(a) 249,619 232,557 - - - - - Advertising 51,917 44,007 Affliation fees, capitation fees and levies 3(a) 249,619 232,557		2(0) -		
Grants 2(c) - Income recognised from volunteer services 2(d) - Other income - 48,060 Interest income 25,100 4,627 Movie ticket sales 8,279 12,917 Other revenue 8,110 137,936 Other revenue - reporting services - - Gain on disposal of assets 30,583 18,955 Recovery of wages for employees - - Rental income - - Total other income 72,072 222,495 Total neome 6,339,966 6,291,717 Less: Expenses - - Accounting fees 36,925 36,525 Advertising 51,917 44,007 Affiliation fees, capitation fees and levies 3(a) 249,619 232,557 Advertising 51,917 44,007 Affiliation fees, capitation fees and levies 3(a) 249,619 232,557 Advertising 11,916 11,843 119,910 27,432			6,267,894	6,069,222
Income recognised from volunteer services 2(d) - Other income - 48,060 Infection Control Training income 25,100 4,627 Movie ticket sales 8,279 12,917 Other revenue 8,110 137,936 Other revenue - reporting services - - Gain on disposal of assets 30,583 18,955 Recovery of wages for employees - - Rental income 72,072 222,495 Total other income 72,072 222,495 Total lncome 6,339,966 6,291,717 Less: Expenses - - Accounting fees 38,925 36,525 Advertising 51,917 44,007 Affiliation fees, capitation fees and levies 3(a) 249,619 232,557 Armenities 11,918 11,843 137,840 108,916 Commissions 40,567 32,002 2002 Commissions 40,567 32,002 230,023 Computer expenses 116,66		10.10		
Other income - 48,060 Infection Control Training income - 48,060 Interest income 25,100 4,627 Movie ticket sales 8,279 12,917 Other revenue 8,110 137,936 Other revenue - reporting services - - Gain on disposal of assets 30,583 18,955 Recovery of wages for employees - - Total other income - - Total norme 6,339,966 6,291,717 Less: Expenses 3(a) 249,619 232,557 Accounting fees 3(a) 249,619 232,557 Arteritising 11,916 11,843 Bank charges 19,790 27,432 Clinical placement charges 19,790 27,432 Clinical placement charges 1137,840 108,916 Computer expenses 118,60 84,897 20,002 2,0002 Computer expenses 116,60 84,897 21,158 24,200 Employee expenses 3(b) 4,341,170 <td></td> <td></td> <td>-</td> <td>-</td>			-	-
Infection Control Training income - 48,060 Interest income 25,100 4,627 Movie ticket sales 8,279 12,917 Other revenue - reporting services - - Gain on disposal of assets 30,583 18,955 Recovery of wages for employees - - Rental income - - Total other income 72,072 222,495 Total ncome - - Accounting fees 38,925 36,525 Advertising 51,917 44,007 Affiliation fees, capitation fees and levies 3(a) 249,619 232,557 Amenities 11,916 11,843 108,916 232,557 Amenities 19,790 27,432 Clinical placement charges 137,840 108,916 Commissions 40,567 32,002 40,567 32,002 Computer expenses 118,660 84,897 29,093 20,730 Depreciation and amortisation 6(a)7(a) 175,318 189,903 20,016	Income recognised from volunteer services	2(d)	-	-
Interest income 25,100 4,627 Movie ticket sales 8,279 12,917 Other revenue 8,110 137,936 Other revenue - reporting services - - Gain on disposal of assets 30,583 18,955 Recovery of wages for employees - - Rental income - - Total other income 72,072 222,495 Total ncome 6,339,966 6,291,717 Less: Expenses - - Accounting fees 38,925 36,525 Advertising 51,917 44,007 Affiliation fees, capitation fees and levies 3(a) 249,619 232,557 Amenities 11,916 11,843 Bank charges 19,790 27,432 Clinical placement charges 137,840 108,916 Commissions 40,567 32,002 Computer expenses 118,660 84,897 Depreciation and amortisation 6(a)7(a) 175,318 169,903 Donations and grants 3(c) 1,000				49.000
Movie ticket sales 8,279 12,917 Other revenue 8,110 137,936 Other revenue - reporting services - - Gain on disposal of assets 30,583 18,955 Recovery of wages for employees - - Rental income - - Total other income 72,072 222,495 Total other income 6,339,966 6,291,717 Less: Expenses 38,925 36,525 Advertising 51,917 44,007 Affiliation fees, capitation fees and levies 3(a) 249,619 232,557 Amenities 11,916 11,843 118,916 11,843 Bank charges 137,840 108,916 Commissions 40,567 32,002 Computer expenses 18,660 84,897 Depreciation and amortisation 6(a)7(a) 175,318 169,903 Donations and grants 3(c) 1,000 2,300 2,402 2,730 Education centre facilities and programs 11,918 12,509 24,4280 29	and the state of t		-	1000 C 1000 C 1000 C
Other revenue 8,110 137,936 Other revenue - reporting services - - Gain on disposal of assets 30,583 18,955 Recovery of wages for employees - - Rental income - - Total other income - - Total ncome 6,339,966 6,291,717 Less: Expenses - - Accounting fees 38,925 36,525 Advertising 51,917 44,007 Affiliation fees, capitation fees and levies 3(a) 249,619 232,557 Amenities 11,916 11,843 118,4007 Affiliation fees, capitation fees and levies 3(a) 249,619 232,557 Amenities 11,916 11,843 Bank charges 119,790 27,432 Clinical placement charges 137,840 108,916 Computer expenses 40,657 32,002 Computer expenses 41,860 84,897 24,260 30,00 2,300 Education centre facilities and programs 11,918				
Other revenue - reporting services - - Gain on disposal of assets 30,583 18,955 Recovery of wages for employees - - Rental income - - Total other income 72,072 222,495 Total ncome 6,339,966 6,291,717 Less: Expenses 8 6,291,717 Accounting fees 38,925 36,525 Advertising 51,917 44,007 Affiliation fees, capitation fees and levies 3(a) 249,619 232,557 Amenities 11,916 11,843 11,843 Bank charges 19,790 27,432 201 Clinical placement charges 137,840 108,916 23,006 Commissions 40,567 32,002 2,000 2				
Gain on disposal of assets 30,583 18,955 Recovery of wages for employees - - Rental income 72,072 222,495 Total other income 72,072 222,495 Total ncome 6,339,966 6,291,717 Less: Expenses 38,925 36,525 Advertising 51,917 44,007 Affiliation fees, capitation fees and levies 3(a) 249,619 232,557 Amenities 11,916 11,843 Bank charges 19,790 27,432 Clinical placement charges 137,840 108,916 Commissions 40,567 32,002 Computer expenses 118,660 84,897 Depreciation and amortisation 6(a)7(a) 175,318 169,903 Donations and grants 3(c) 1,000 2,300 24,280 24,158 24,280 Employee expenses 3(b) 4,341,170 4,138,841 1ndustrial campaigns 29,409 27,730 Insurance 151,071 142,916 1151,071 142,916 1151,071 <t< td=""><td></td><td></td><td>8,110</td><td>137,936</td></t<>			8,110	137,936
Recovery of wages for employees - - Rental income - - Total other income 72,072 222,495 Total other income 6,339,966 6,291,717 Less: Expenses 38,925 36,525 Advertising 51,917 44,007 Affiliation fees, capitation fees and levies 3(a) 249,619 232,557 Amenities 31,9790 27,432 21,158 24,020 Clinical placement charges 137,840 108,916 20,001 Computer expenses 118,660 84,897 30,002 2,300 Education centre facilities and programs 3(c) 1,000 2,300 2,300 Education centre facilities and programs 21,158 24,280 29,409 27,730 Industrial campaigns 29,409 27,730 11,918 12,509 27,730 Insurance 151,071 142,916 143,841 144,949 29,409 27,730 Insurance 151,071 142,916 151,071 142,916 <td< td=""><td></td><td></td><td>-</td><td>-</td></td<>			-	-
Rental income - - Total other income 72,072 222,495 Total Income 6,339,966 6,291,717 Less: Expenses 38,925 36,525 Accounting fees 38,925 36,525 Advertising 51,917 44,007 Affiliation fees, capitation fees and levies 3(a) 249,619 232,557 Amenities 11,916 11,843 11,916 11,843 Bank charges 19,790 27,432 21,158 240,667 32,002 Computer expenses 137,840 108,916 108,916 108,916 20,002 20,002 20,002 20,002 20,002 20,002 20,002 20,002 20,003 20,002 20,003 20,003 20,003 20,003 20,003 20,003 20,003 20,003 2,300 2,300 2,300 2,300 2,409 2,7,730 11,918 12,509 21,158 24,280 29,409 2,7,730 1,918 12,509 21,158 24,280 29,409 <			30,583	18,955
Total other income 72,072 222,495 Total Income 6,339,966 6,291,717 Less: Expenses 38,925 36,525 Accounting fees 38,925 36,525 Advertising 51,917 44,007 Affiliation fees, capitation fees and levies 3(a) 249,619 232,557 Amenities 11,916 11,843 108,916 202,257 Amenities 19,790 27,432 21,168 240,619 232,257 Clinical placement charges 19,790 27,432 202 2002 2300 2,503 300 2,300 2,300 2,300 2,300 2,300 2,300 2,300			-	-
Total Income 6,339,966 6,291,717 Less: Expenses 38,925 36,525 Accounting fees 38,925 36,525 Advertising 51,917 44,007 Affiliation fees, capitation fees and levies 3(a) 249,619 232,557 Amenities 11,916 11,843 11,843 Bank charges 19,790 27,432 108,916 Computer expenses 137,840 108,916 32,002 Computer expenses 118,660 84,897 32,002 Depreciation and amortisation 6(a)7(a) 175,318 169,903 Donations and grants 3(c) 1,000 2,300 Education centre facilities and programs 11,918 12,509 Electricity & water 21,158 24,280 Employee expenses 3(b) 4,341,170 4,138,841 Industrial campaigns 29,409 27,730 Insurance 151,071 142,916 Interest expense - - IT expenses 131,278 127,0	Rental income	-	-	-
Less: Expenses 38,925 36,525 Advertising 51,917 44,007 Affiliation fees, capitation fees and levies 3(a) 249,619 232,557 Amenities 11,916 11,843 Bank charges 19,790 27,432 Clinical placement charges 137,840 108,916 Commissions 40,567 32,002 Computer expenses 118,660 84,897 Depreciation and amortisation 6(a)7(a) 175,318 169,903 Donations and grants 3(c) 1,000 2,300 Education centre facilities and programs 11,918 12,509 Electricity & water 21,158 24,280 Employee expenses 3(b) 4,341,170 4,138,841 Industrial campaigns 29,409 27,730 Insurance 151,071 142,916 Interest expense - - IT expenses 131,278 127,041 Management consultancy 13,000 7,925 Membership services 94,166	Total other income	-	72,072	222,495
Accounting fees 38,925 36,525 Advertising 51,917 44,007 Affiliation fees, capitation fees and levies 3(a) 249,619 232,557 Amenities 11,916 11,843 Bank charges 19,790 27,432 Clinical placement charges 137,840 108,916 Commissions 40,567 32,002 Computer expenses 118,660 84,897 Depreciation and amortisation 6(a)7(a) 175,318 169,903 Donations and grants 3(c) 1,000 2,300 Education centre facilities and programs 11,916 24,280 Employee expenses 3(b) 4,341,170 4,138,841 Industrial campaigns 29,409 27,730 Insurance 151,071 142,916 Interest expense - - IT expenses 131,278 127,041 Management consultancy 13,000 7,925 Membership services 94,166 103,465	Total Income		6,339,966	6,291,717
Advertising 51,917 44,007 Affiliation fees, capitation fees and levies 3(a) 249,619 232,557 Amenities 11,916 11,843 Bank charges 19,790 27,432 Clinical placement charges 137,840 108,916 Commissions 40,567 32,002 Computer expenses 118,660 84,897 Depreciation and amortisation 6(a)7(a) 175,318 169,903 Donations and grants 3(c) 1,000 2,300 Education centre facilities and programs 11,918 12,509 Electricity & water 21,158 24,280 Employee expenses 3(b) 4,341,170 4,138,841 Industrial campaigns 29,409 27,730 Insurance 151,071 142,916 Interest expense - - IT expenses 131,278 127,041 Management consultancy 13,000 7,925 Membership services 94,166 103,465	Less: Expenses			
Affiliation fees, capitation fees and levies 3(a) 249,619 232,557 Amenities 11,916 11,843 Bank charges 19,790 27,432 Clinical placement charges 137,840 108,916 Commissions 40,567 32,002 Computer expenses 118,660 84,897 Depreciation and amortisation 6(a)7(a) 175,318 169,903 Donations and grants 3(c) 1,000 2,300 Education centre facilities and programs 11,918 12,509 Electricity & water 21,158 24,280 Employee expenses 3(b) 4,341,170 4,138,841 Industrial campaigns 29,409 27,730 Insurance 151,071 142,916 Interest expense - - IT expenses 131,278 127,041 Management consultancy 13,000 7,925 Membership services 94,166 103,465	Accounting fees		38,925	36,525
Amenities 11,916 11,843 Bank charges 19,790 27,432 Clinical placement charges 137,840 108,916 Commissions 40,567 32,002 Computer expenses 118,660 84,897 Depreciation and amortisation 6(a)7(a) 175,318 169,903 Donations and grants 3(c) 1,000 2,300 Education centre facilities and programs 11,918 12,509 Electricity & water 21,158 24,280 Employee expenses 3(b) 4,341,170 4,138,841 Industrial campaigns 29,409 27,730 Insurance 151,071 142,916 Interest expense 131,278 127,041 Management consultancy 13,000 7,925 Membership services 94,166 103,465	Advertising		51,917	44,007
Bank charges 19,790 27,432 Clinical placement charges 137,840 108,916 Commissions 40,567 32,002 Computer expenses 118,660 84,897 Depreciation and amortisation 6(a)7(a) 175,318 169,903 Donations and grants 3(c) 1,000 2,300 Education centre facilities and programs 11,918 12,509 Electricity & water 21,158 24,280 Employee expenses 3(b) 4,341,170 4,138,841 Industrial campaigns 29,409 27,730 Insurance 151,071 142,916 Interest expense - - IT expenses 131,278 127,041 Management consultancy 13,000 7,925 Membership services 94,166 103,465	Affiliation fees, capitation fees and levies	3(a)	249,619	232,557
Clinical placement charges 137,840 108,916 Commissions 40,567 32,002 Computer expenses 118,660 84,897 Depreciation and amortisation 6(a)7(a) 175,318 169,903 Donations and grants 3(c) 1,000 2,300 Education centre facilities and programs 11,918 12,509 Electricity & water 21,158 24,280 Employee expenses 3(b) 4,341,170 4,138,841 Industrial campaigns 29,409 27,730 Insurance 151,071 142,916 Interest expense - - IT expenses 131,278 127,041 Management consultancy 13,000 7,925 Membership services 94,166 103,465	Amenities		11,916	11,843
Commissions 40,567 32,002 Computer expenses 118,660 84,897 Depreciation and amortisation 6(a)7(a) 175,318 169,903 Donations and grants 3(c) 1,000 2,300 Education centre facilities and programs 11,918 12,509 Electricity & water 21,158 24,280 Employee expenses 3(b) 4,341,170 4,138,841 Industrial campaigns 29,409 27,730 Insurance 151,071 142,916 Interest expense - - IT expenses 131,278 127,041 Management consultancy 13,000 7,925 Membership services 94,166 103,465	Bank charges		19,790	27,432
Commissions 40,567 32,002 Computer expenses 118,660 84,897 Depreciation and amortisation 6(a)7(a) 175,318 169,903 Donations and grants 3(c) 1,000 2,300 Education centre facilities and programs 11,918 12,509 Electricity & water 21,158 24,280 Employee expenses 3(b) 4,341,170 4,138,841 Industrial campaigns 29,409 27,730 Insurance 151,071 142,916 Interest expense - - IT expenses 131,278 127,041 Management consultancy 13,000 7,925 Membership services 94,166 103,465	Clinical placement charges		137,840	108,916
Depreciation and amortisation 6(a)7(a) 175,318 169,903 Donations and grants 3(c) 1,000 2,300 Education centre facilities and programs 11,918 12,509 Electricity & water 21,158 24,280 Employee expenses 3(b) 4,341,170 4,138,841 Industrial campaigns 29,409 27,730 Insurance 151,071 142,916 Interest expense - - IT expenses 131,278 127,041 Management consultancy 13,000 7,925 Membership services 94,166 103,465	Commissions		40,567	32,002
Depreciation and amortisation 6(a)7(a) 175,318 169,903 Donations and grants 3(c) 1,000 2,300 Education centre facilities and programs 11,918 12,509 Electricity & water 21,158 24,280 Employee expenses 3(b) 4,341,170 4,138,841 Industrial campaigns 29,409 27,730 Insurance 151,071 142,916 Interest expense - - IT expenses 131,278 127,041 Management consultancy 13,000 7,925 Membership services 94,166 103,465	Computer expenses		118,660	84,897
Donations and grants 3(c) 1,000 2,300 Education centre facilities and programs 11,918 12,509 Electricity & water 21,158 24,280 Employee expenses 3(b) 4,341,170 4,138,841 Industrial campaigns 29,409 27,730 Insurance 151,071 142,916 Interest expense - - IT expenses 131,278 127,041 Management consultancy 13,000 7,925 Membership services 94,166 103,465		6(a)7(a)	175,318	169,903
Education centre facilities and programs 11,918 12,509 Electricity & water 21,158 24,280 Employee expenses 3(b) 4,341,170 4,138,841 Industrial campaigns 29,409 27,730 Insurance 151,071 142,916 Interest expense - - IT expenses 131,278 127,041 Management consultancy 13,000 7,925 Membership services 94,166 103,465			1,000	2,300
Electricity & water 21,158 24,280 Employee expenses 3(b) 4,341,170 4,138,841 Industrial campaigns 29,409 27,730 Insurance 151,071 142,916 Interest expense - - IT expenses 131,278 127,041 Management consultancy 13,000 7,925 Membership services 94,166 103,465			11,918	12,509
Employee expenses 3(b) 4,341,170 4,138,841 Industrial campaigns 29,409 27,730 Insurance 151,071 142,916 Interest expense - - IT expenses 131,278 127,041 Management consultancy 13,000 7,925 Membership services 94,166 103,465				24,280
Industrial campaigns 29,409 27,730 Insurance 151,071 142,916 Interest expense - - IT expenses 131,278 127,041 Management consultancy 13,000 7,925 Membership services 94,166 103,465	-	3(b)		
Insurance 151,071 142,916 Interest expense - - IT expenses 131,278 127,041 Management consultancy 13,000 7,925 Membership services 94,166 103,465		- (/		
Interest expense - - IT expenses 131,278 127,041 Management consultancy 13,000 7,925 Membership services 94,166 103,465				
IT expenses 131,278 127,041 Management consultancy 13,000 7,925 Membership services 94,166 103,465				-
Management consultancy13,0007,925Membership services94,166103,465	and and an		131 278	127.041
Membership services 94,166 103,465				
	מפוואפוטווא אפועוכס		04,100	

Consolidated Statement of Comprehensive Income

For the Year Ended 30 June 2023

		2023	2022
	Note	\$	\$
Motor vehicle expenses		27,407	27,486
Movie ticket purchases		8,762	14,033
Occupancy costs		30,258	26,471
Office equipment expenses		17,219	21,218
Other administrative expenses	3(d)	(3,600)	88,211
PayPal fees		6,294	8,971
Postage		21,509	23,423
Rates		26,776	24,293
Repairs and maintenance		42,393	34,958
RTO expenses		75,244	69,470
Security		1,509	2,175
Services - Launceston and Devonport		8,869	8,408
Subscriptions		9,781	10,723
Sundry expenses		48,912	64,602
Telephone and fax		36,999	35,626
Travel/accommodation and conference		23,175	14,575
Website/newsletter		14,592	17,432
Total Expenses		6,034,821	5,827,164
Net Surplus/(deficit) for the year		305,145	464,553
Other comprehensive income		-	
Total comprehensive income for the year		305,145	464,553

Consolidated Statement of Financial Position

As At 30 June 2023

.

.

	Note	2023 \$	2022 \$
ASSETS			
CURRENT ASSETS			
Cash and cash equivalents	4	1,128,434	997,285
Trade and other receivables	5	44,730	54,362
Other financial assets		1,050,462	1,107,476
Prepayments	10 7	121,942	128,759
TOTAL CURRENT ASSETS	-	2,345,568	2,287,882
NON-CURRENT ASSETS	100		
Property, plant and equipment	6	2,328,853	2,063,474
Intangible assets	7 _	12,181	24,395
TOTAL NON-CURRENT ASSETS	_	2,341,034	2,087,869
TOTAL ASSETS	1	4,686,602	4,375,751
LIABILITIES			
CURRENT LIABILITIES			
Trade and other payables	8	322,786	280,644
Other payables	9	2,654	8,206
Employee benefits	11	463,959	418,896
Other financial liabilities	: .	218,586	277,903
TOTAL CURRENT LIABILITIES	23-	1,007,985	985,649
NON-CURRENT LIABILITIES			
Borrowings	10	-	-
Employee benefits	11 _	228,287	244,917
TOTAL NON-CURRENT LIABILITIES	_	228,287	244,917
TOTAL LIABILITIES	2	1,236,272	1,230,566
NET ASSETS	-	3,450,330	3,145,185
	-		
EQUITY			
Accumulated surpluses		3,450,330	3,145,185
TOTAL EQUITY		3,450,330	3,145,185
	-		

Consolidated Statement of Changes in Equity

For the Year Ended 30 June 2023

2023

	Accumulated Surpluses			
	\$	\$		
Balance at 1 July 2022	3,145,185	3,145,185		
Net surplus/(deficit) for the year	305,145	305,145		
Balance at 30 June 2023	3,450,330	3,450,330		

2022

	Accumulated		
	Surpluses	Total	
	\$	\$	
Balance at 1 July 2021	2,680,632	2,680,632	
Net surplus/(deficit) for the year	464,553	464,553	
Balance at 30 June 2022	3,145,185	3,145,185	

Consolidated Statement of Cash Flows

For the Year Ended 30 June 2023

•

.

	Note	2023 \$	2022 \$
CASH FLOWS FROM OPERATING ACTIVITIES:			7 000 005
Receipts from members and customers	10(-)	7,246,921	7,009,325
Receipts from other reporting units	12(c)	-	-
Payments to suppliers, employees & holders of office	10(-)	(6,497,407)	(6,147,431)
Payments to other reporting units	12(c) _	(216,283)	(206,846)
Net cash provided by operating activities	12(b)	533,231	655,048
CASH FLOWS FROM INVESTING ACTIVITIES:			
Proceeds from sale of property, plant & equipment		52,800	38,055
Payments for purchases of property, plant & equipment		(454,882)	(150,698)
Proceeds from term deposits	_	-	(458,981)
Net cash used in investing activities	-	(402,082)	(571,624)
CASH FLOWS FROM FINANCING ACTIVITIES:	5 -		
Net cash used in financing activities	÷.	-	
Net increase/(decrease) in cash and cash equivalents held		131,149	83,424
Cash and cash equivalents at beginning of year	2	997,285	913,861
Cash and cash equivalents at end of financial year	12(a) _	1,128,434	997,285

Notes to the Financial Statements

For the Year Ended 30 June 2023

1 Summary of Significant Accounting Policies

The financial report covers the Australian Nursing and Midwifery Federation Tasmanian Branch and its controlled entity as an individual entity, incorporated and domiciled in Australia. Australian Nursing and Midwifery Federation Tasmanian Branch is a registered employee organisation under the *Fair Work* (*Registered Organisations*) Act 2009.

(a) Basis of Preparation

The financial report is a general purpose financial report that has been prepared in accordance with Australian Accounting Standards and the *Fair Work (Registered Organisations) Act 2009.* The Branch is a not for profit entity for financial reporting purposes under Australian Accounting Standards.

Australian Accounting Standards set out accounting policies that the AASB has concluded would result in financial statements containing relevant and reliable information about transactions, events and conditions. Material accounting policies adopted in the preparation of these financial statements are presented below and have been consistently applied unless otherwise stated.

The financial statements, except for the cash flow information, have been prepared on an accruals basis and are based on historical costs, modified, where applicable, by the measurement at fair value of selected non-current assets, financial assets and financial liabilities. The amounts presented have been rounded to the nearest dollar.

(b) Principles of Consolidation

The consolidated financial report incorporates the assets, liabilities and results of entities controlled by the Australian Nursing and Midwifery Federation at the end of the reporting period. A controlled entity is any entity over which the Australian Nursing and Midwifery Federation has the power to govern the financial and operating policies so as to obtain benefits from the entity's activities. Control will generally exist when a parent owns, directly or indirectly, more than half of the voting power of an entity. In assessing the power to govern, the existence and effect of holdings of actual and potential voting rights are also considered. The Nurses Club Limited is a 100% controlled entity of the Australian Nursing and Midwifery Federation.

In preparing the consolidated financial statements, all inter-group balances and transactions between entities in the group have been eliminated on consolidation. Accounting policies of subsidiaries have been changed where necessary to ensure consistency with those adopted by the Branch entity.

(c) Comparative Figures

When required by Accounting Standards, comparative figures have been adjusted to conform to changes in presentation for the current financial year.

(d) Cash and Cash Equivalents

Cash and cash equivalents include cash on hand, deposits held at call with banks, other short-term highly liquid investments and bank overdrafts. Bank overdrafts are shown within short-term borrowings in current liabilities in the consolidated statement of financial position.

Notes to the Financial Statements

For the Year Ended 30 June 2023

1 Summary of Significant Accounting Policies

(e) Property, Plant and Equipment

Property, plant and equipment are measured on the cost basis less, where applicable, any accumulated depreciation. Under the cost model, the asset is carried at its cost less any accumulated depreciation and any impairment losses. Costs include purchase price, other directly attributable costs and the initial estimates of the costs of dismantling and restoring the asset where applicable.

Depreciation

Property, plant and equipment are depreciated using both the straight line basis and the diminishing value basis over the useful lives of the assets to the Branch commencing from the time the asset is held ready for use.

The depreciation rates used for Property, Plant & Equipment range between 13-40% Diminishing Value and 7.5%-27% straight line.

The carrying amount of property, plant and equipment is reviewed annually to ensure it is not in excess of the recoverable amount of those assets.

The recoverable amount is assessed on the basis of expected net cash flows which will be received from the assets employment and subsequent disposal. The expected net cash flows have not been discounted to their present values in determining the recoverable amounts.

(f) Critical Accounting Estimates and Judgements

The Branch evaluate estimates and judgements incorporated into the financial statements based on historical knowledge and best available current information. Estimates assume a reasonable expectation of future events and are based on current trends and economic data, obtained both externally and within the Group.

These estimates and judgements are based on the best information available at the time of preparing the financial statements, however as additional information is known then the actual results may differ from the estimates.

Key estimates - Control

Control is achieved where a reporting unit is exposed or has rights to variable return from its involvement with an investee and has the ability to affect those returns through its power over the reporting unit. The other reporting units (subsidiaries) controlled by the Australian Nursing and Midwifery Federation Tasmanian Branch are outlined at Note 19.

Notes to the Financial Statements

For the Year Ended 30 June 2023

1 Summary of Significant Accounting Policies

(f) Critical Accounting Estimates and Judgements

Key estimates - Impairment

The Branch assesses impairment at the end of each reporting period by evaluating conditions specific to the Group that may be indicative of impairment triggers. There are no indicators of impairment as at 30 June 2023.

Key judgements - Revenue

For many of revenue received, the determination of whether the revenue contract includes sufficiently specific performance obligations was a significant judgement involving discussions, review of the revenue documents and consideration of the terms and conditions. Revenue received by the Branch have been accounted for under AASB 15 and/or AASB 1058 depending on the terms and conditions and decisions made. If this determination was changed then the revenue recognition pattern would be different from that recognised in this financial report.

(g) Intangible Assets

RTO Accreditation

RTO Accreditation is recognised at cost of acquisition. RTO Accreditation has a finite life and is carried at cost less any accumulated amortisation and any impairment losses. RTO accreditation amortised over its estimated useful life of 10 years.

Software

Software is recorded at cost. Software has a finite life and is carried at cost less any accumulated amortisation and impairment losses. It has an estimated useful life of between 1 and 5 years.

Amortisation

Amortisation is based on the cost of an asset less its residual value.

Amortisation is recognised in profit or loss on a straight-line basis over the estimated useful lives of intangible assets, other than goodwill, from the date that they are available for use.

Amortisation methods, useful lives and residual values are reviewed at each reporting date and adjusted if appropriate.

(h) Impairment of Assets

At the end of each reporting period, the Group reviews the carrying values of its tangible and intangible assets to determine whether there is any indication that those assets have been impaired. If such an indication exists, the recoverable amount of the asset, being the higher of the asset's fair value less costs to sell and value in use, is compared to the asset's carrying value. Any excess of the asset's carrying value over its recoverable amount is expensed to the consolidated statement of comprehensive income.

Notes to the Financial Statements

For the Year Ended 30 June 2023

.

٠

1 Summary of Significant Accounting Policies

(i) Financial Instruments

Initial recognition and measurement

Financial instruments are recognised initially on the date that the Group becomes party to the contractual provisions of the instrument.

On initial recognition, all financial instruments are measured at fair value plus transaction costs (except for instruments measured at fair value through profit or loss where transaction costs are expensed as incurred).

Financial assets

All recognised financial assets are subsequently measured in their entirety at either amortised cost or fair value, depending on the classification of the financial assets.

Classification

On initial recognition, the Group classifies its financial assets into the following categories, those measured at:

- amortised cost
- fair value through profit or loss FVTPL
- fair value through other comprehensive income equity instrument (FVOCI equity)
- fair value through other comprehensive income debt investments (FVOCI debt)

Financial assets are not reclassified subsequent to their initial recognition unless the Group changes its business model for managing financial assets.

Notes to the Financial Statements

For the Year Ended 30 June 2023

1 Summary of Significant Accounting Policies

(i) Financial Instruments

Financial assets

Amortised cost

Assets measured at amortised cost are financial assets where:

- the business model is to hold assets to collect contractual cash flows; and
- the contractual terms give rise on specified dates to cash flows are solely payments of principal and interest on the principal amount outstanding.

The Group's financial assets measured at amortised cost comprise trade and other receivables and cash and cash equivalents in the consolidated statement of financial position.

Subsequent to initial recognition, these assets are carried at amortised cost using the effective interest rate method less provision for impairment.

Interest income, foreign exchange gains or losses and impairment are recognised in profit or loss. Gain or loss on derecognition is recognised in profit or loss.

Fair value through other comprehensive income

There are no financial assets classified as fair value through Other Comprehensive Income.

Financial assets through profit or loss

All financial assets not classified as measured at amortised cost or fair value through other comprehensive income as described above are measured at FVTPL.

Net gains or losses, including any interest or dividend income are recognised in profit or loss.

Impairment of financial assets

Impairment of financial assets is recognised on an expected credit loss (ECL) basis for the following assets:

- financial assets measured at amortised cost
- debt investments measured at FVOCI

Notes to the Financial Statements

For the Year Ended 30 June 2023

1 Summary of Significant Accounting Policies

(i) Financial Instruments

Financial assets

When determining whether the credit risk of a financial assets has increased significant since initial recognition and when estimating ECL, the Group considers reasonable and supportable information that is relevant and available without undue cost or effort. This includes both quantitative and qualitative information and analysis based on the Group's historical experience and informed credit assessment and including forward looking information.

The Group uses the presumption that an asset which is more than 30 days past due has seen a significant increase in credit risk.

The Group uses the presumption that a financial asset is in default when:

- the other party is unlikely to pay its credit obligations to the Group in full, without recourse to the Group to actions such as realising security (if any is held); or
- the financial assets is more than 90 days past due.

Credit losses are measured as the present value of the difference between the cash flows due to the Group in accordance with the contract and the cash flows expected to be received. This is applied using a probability weighted approach.

Trade receivables and contract assets

Impairment of trade receivables and contract assets have been determined using the simplified approach in AASB 9 which uses an estimation of lifetime expected credit losses. The Group has determined the probability of non-payment of the receivable and contract asset and multiplied this by the amount of the expected loss arising from default.

The amount of the impairment is recorded in a separate allowance account with the loss being recognised in finance expense. Once the receivable is determined to be uncollectable then the gross carrying amount is written off against the associated allowance.

Where the Group renegotiates the terms of trade receivables due from certain customers, the new expected cash flow are discounted at the original effective interest rate and any resulting difference to the carrying value is recognised in profit or loss.

Other financial assets measured at amortised cost

Impairment of other financial assets measured at amortised cost are determined using the expected credit loss model in AASB 9. On initial recognition of the asset, an estimate of the expected credit losses for the next 12 months is recognised. Where the asset has experienced significant increase in credit risk then the lifetime losses are estimated and recognised.

Notes to the Financial Statements

For the Year Ended 30 June 2023

1 Summary of Significant Accounting Policies

(i) Financial Instruments

Financial liabilities

The Group measures all financial liabilities initially at fair value less transaction costs, subsequently financial liabilities are measured at amortised cost using the effective interest rate method. The financial liabilities of the Group comprise trade and other payables, bank and other loans.

(j) Trade and Other Payables

Trade and other payables are stated at cost, which approximates fair value due to the short term nature of these liabilities.

(k) Employee Benefits

Provision is made for the Branch's liability for employee benefits arising from services rendered by employees to balance date. Employee benefits expected to be settled within one year together with benefits arising from wages and salaries, annual leave and long service leave which will be settled after one year, have been measured at their nominal amount. Other employee benefits payable later than one year have been measured at the present value of the estimated future cash outflows to be made for those benefits.

Contributions are made by the Branch to an employee superannuation fund and are charged as expenses when incurred.

(I) Provisions

Provisions are recognised when the Group has a legal or constructive obligation, as a result of past events, for which it is probable that an outflow of economic benefits will result and that outflow can be reliably measured.

(m) Leases

Australian Nursing and Midwifery Federation as a lessee

At lease commencement, Australian Nursing and Midwifery Federation recognises a right of use asset and associated lease liability for the lease term. The lease term includes extension periods where Australian Nursing and Midwifery Federation believes it is reasonably certain that the option will be exercised. Finance leases are recognised at an amount equal to the present value of the minimum lease payments determined at the inception of the lease or initial recognition in the case of first application of AASB 16 Leases.

The right of use asset using the cost model where cost on initial recognition comprises; the lease liability, indirect cost, prepaid lease payments, estimated cost of removal and restoration, less any lease incentives. The right of use asset is depreciated over the lease term on a straight-line basis and assessed for impairment in accordance with the impairment of asset accounting policy.

Notes to the Financial Statements

For the Year Ended 30 June 2023

1 Summary of Significant Accounting Policies

(m) Leases

The lease liability is initially recognised at the present value of the remaining lease payments at the commencement of the lease.

Australian Nursing and Midwifery Federation as a lessor

The Branch does not transfer substantially all the risks and rewards incidental to ownership of an asset are classified as operating leases. Rental income arising is accounted for on a straight-line basis over the relevant lease term. Initial direct costs incurred in negotiating and arranging an operating lease are added to the carrying amount of the leased asset are recognised over the lease term on the same basis as rental income. Contingent rents are recognised as revenue in the period which they are earned.

(n) Revenue

Revenue is measured at the fair value of the consideration received or receivable net of the amount of goods and services tax (GST) payable to the Australian Taxation Office. Revenue is measured on major income categories as follows;

Operating Grants - under AASB 15

Where grant income arises from an agreement which is enforceable and contains sufficiently specific performance obligations, then the revenue is recognised when control of each performance obligation is satisfied.

Each performance obligation is considered to ensure that the revenue recognition reflects the transfer of control and within grant agreements there may be some performance obligations where control transfers at a point in time and others which have continuous transfer of control over the life of the contract. Where control is transferred over time, generally the input methods being either costs or time incurred are deemed to be the most appropriate method to reflect the transfer of benefit.

Operating Grants/Subsidies - Under AASB 1058

Assets arising from grants in the scope of AASB 1058 (i.e. agreements that are not enforceable or do not have sufficiently specific performance obligations) are recognised at their fair value when the asset is received.

The Branch then considers whether there are any related liability or equity items associated with the asset which are recognised in accordance with the relevant accounting standard. Once the assets and liabilities have been recognised, then income is recognised for any difference between the recorded asset and liability.

Notes to the Financial Statements

For the Year Ended 30 June 2023

1 Summary of Significant Accounting Policies

(n) Revenue

Fees and levies

Fees and levies are recognised when or as the performance obligation is completed and the customer receives the benefit of service being performed.

Donation

Donation income is recognised when the Branch obtains control over the funds which is generally at the time of receipt.

Membership subscriptions

For membership subscription arrangements that meet the criteria to be contracts with customers, revenue is recognised when the promised goods or services transfer to the customer as a member of the Branch.

The Branch recognises revenue as the membership services is provided, which is typically based on the passage of time over the subscription period to reflect the Branch's promise to stand ready to provide assistance and support to the member as required.

For member subscriptions paid annually in advance, the Branch has elected to apply the practical expedient to not adjust the transaction price for the effects of a significant financing component because the period from when the customer pays and the good or services will transfer to the customer will be one year or less.

When a member subsequently purchases additional goods or services from the Branch at their standalone selling price, the Branch's accounts for those sales as a separate contract with a customer.

Interest revenue

Interest revenue is recognised over the period for which the funds are invested.

Rental income

Rental income is recognised over the the period to which the rent relates.

(o) Goods and Services Tax (GST)

Revenues, expenses and assets are recognised net of the amount of GST, except where the amount of GST incurred is not recoverable from the Tax Office. In these circumstances the GST is recognised as part of the cost of acquisition of the asset or as part of an item of the expense. Receivables and payables in the consolidated statement of financial position are shown inclusive of GST.

Cash flows are presented in the consolidated statement of cash flows on a net basis, and the net movement in GST for the period shown as a separate operating cash flow. The GST components of

Notes to the Financial Statements

+

For the Year Ended 30 June 2023

1 Summary of Significant Accounting Policies

 Goods and Services Tax (GST) investing and financing activities are disclosed as operating cash flows.

(p) Income Tax

No provision for income tax has been raised as the Branch is exempt from income tax under Section 50-15 of the *Income Tax Assessment Act 1997*.

(q) Adoption of new and revised accounting standards

The Group has adopted all standards which became effective for the first time at 30 June 2023, the adoption of these standards has not caused any material adjustments to the reported financial position, performance or cash flow of the Group.

(r) Adoption of New and Revised Accounting Standards

The AASB has issued new and amended Accounting Standards and Interpretations that have mandatory application dates for future reporting periods. The Group has decided not to early adopt these Standards.

(s) Going Concern

Australian Nursing and Midwifery Federation has not received or provided any going concern support. The Branch does not have any going concern agreements in place with any other entity. No other entity has administered the financial affairs of the Branch.

(t) Transaction Occurrence

Any transactions required to be specifically disclosed under the Fair Work (Registered Organisations) Act 2009. that have not been disclosed in this financial report have not occurred during the financial year.

(u) Acquisition of Assets and or Liabilities That Do Not Constitute a Business Combination

There are no acquisitions of assets and or liabilities that do not constitute a business combination as at reporting date to be disclosed.

Notes to the Financial Statements

For the Year Ended 30 June 2023

1 Summary of Significant Accounting Policies

(v) Current Versus Non-current Classification

Australian Nursing and Midwifery Federation presents assets and liabilities in the statement of financial position based on current/ non-current classification.

As asset is current when it is;

- Expected to be realised or intended to be sold or consumed in the normal operating cycle;
- · Held primarily for the purpose of trading;
- · Expected to be realised within twelve months after the reporting period or
- Cash or cash equivalent unless restricted from being exchanged or used to settle a liability for at least twelve months after the reporting period.

All other assets are classified as non-current.

A liability is current when;

- It is expected to be settled in the normal operating cycle;
- It is held primarily for the purpose of trading;
- It is due to be settled within twelve months after the reporting period; or
- There is no unconditional right to defer the settlement of the liability for at least twelve months
 after the reporting period.

The terms of the liability that could, at the opinion of the counterparty, result in its settlement by the issue of equity instruments do not affect its classification.

Australian Nursing and Midwifery Federation classifies all other liabilities as non-current.

2 Revenue

(a) Capitation Fees and Other Revenue from another Reporting Unit

	2023	2022
	\$	\$
Capitation fees received	-	-
		-
		-

Notes to the Financial Statements

For the Year Ended 30 June 2023

- 2 Revenue
- (b) Levies

•

٠

		2023	2022
		\$	\$
	Levies	-	-
			-
(c)	Grants and Donations Grants Donations		-
(d)	Income Recognised from Volunteer Services	2023	2022
	Amounts recognised from volunteer services	\$ 	\$
(e)	Dissaggregation of Revenue from contracts with Customers	2023 \$	2022 \$
	Type of Customers Members	5,354,878	5,195,797
	Other reporting units		-
	Government		
	Other parties	913,015	873,425
	Total Revenue from Contracts with customers	6,267,893	6,069,222

Notes to the Financial Statements

For the Year Ended 30 June 2023

2 Revenue

(f) Dissaggregation of Income for Furthering Activities

	2023	2022
	\$	\$
Income Funding Sources		
Members	-	-
Other reporting units	-	-
Government	-	-
Other parties	-	-

3 Expenses

(a) Affiliation Fees, Capitation Fees and Levies

	2023	2022
	\$	\$
ACTU IR levy	9,824	1,818
Affiliation fees, capitation fees and levies	268	-
Affiliation fees - Unions Tasmania	47,025	44,444
Australian Nursing & Midwifery Federation journal levy	5,982	6,870
Australian Nursing & Midwifery Federation capitation fees	186,520	179,425
	249,619	232,557

٠

Notes to the Financial Statements

For the Year Ended 30 June 2023

3 Expenses

(c)

×

.

(b) Employee Expenses

	2023	2022
	\$	\$
Holders of office		
Wages and salaries	214,033	208,984
Superannuation	29,973	28,303
Leave and other entitlements	1,725	7,420
Separation and redundancies	-	-
Other employee expenses		-
Employees other than office holders		
Wages and salaries	3,314,194	3,177,000
Superannuation	468,742	452,406
Leave and other entitlements	26,708	7,046
Separation and redundancies	-	5
Other employee expenses	55,688	28,496
Other payroll expenses		
Honorarium for president	3,000	3,000
Payroll tax	227,107	226,186
Payroll deductions for memberships	-	-
	4,341,170	4,138,841
Grants and Donations		
	2023	2022
	\$	\$
Grants Total paid that were \$1,000 or less	_	200
Total paid that exceeded \$1,000 or more		-
Donations		
Total paid that were \$1,000 or less	1,000	2,100
Total paid that exceeded \$1,000 or more	-	-
	1,000	2,300

Notes to the Financial Statements

For the Year Ended 30 June 2023

3 Expenses

(d) Other Administrative Expenses

	2023	2022
	\$	\$
Compulsory levies	-	-
Consideration to employers for payroll deductions	-	-
Penalties via the RO Act or RO Regulations	-	-
Fees/allowances - meetings and conferences	4,859	3,580
Litigation fees	-	-
Other legal fees	(34,612)	63,286
Meetings and conferences expenses	26,153	21,345
	(3.600)	88,211

4 Cash and Cash Equivalents

	2023	2022
	\$	\$
Cash on hand	85	85
Cash at bank	1,128,349	997,200
	1,128,434	997,285

.

....

Notes to the Financial Statements

For the Year Ended 30 June 2023

,

.

5 Trade and Other Receivables

	2023 \$	2022 \$
- 1	•	-
Trade receivables	40,830	49,762
Other reporting units - Australian Nursing and Midwifery Federation (Federal Office)		-
	40,830	49,762
Allowance for expected credit loss		
Non-reporting units	(3,100)	(2,400)
Other reporting units	-	-
	(3,100)	(2,400)
Deposits	7,000	7,000
	44,730	54,362

2022

2022

The carrying value of trade receivables is considered a reasonable approximation of fair value due to the short-term nature of the balances.

The maximum exposure to credit risk at the reporting date is the fair value of each class of receivable in the financial statements.

(a) Ageing analysis

	2023	2022
	\$	\$
Less than 30 days	5,001	5,146
31 days to 60 days	32,156	32,898
61+ days (impaired)	7,573	16,318
	44,730	54,362

Notes to the Financial Statements

For the Year Ended 30 June 2023

6	Property, Plant and Equipment		
		2023 \$	2022 \$
		ф	Ŷ
	LAND AND BUILDINGS		
	Land At directors' valuation	419,358	100,000
	Total land	419,358	100,000
	Buildings At cost	2,449,828	2,449,828
	Accumulated depreciation	(800,786)	(738,378)
	Total buildings	1,649,042	1,711,450
	Total land and buildings	2,068,400	1,811,450
	PLANT AND EQUIPMENT		
	Plant and equipment At cost	342,042	480,765
	Accumulated depreciation	(286,740)	(406,523)
	Total plant and equipment	55,302	74,242
	Furniture, fixture and fittings At cost	335,966	329,416
	Accumulated depreciation	(295,856)	(279,532)
	Total furniture, fixture and fittings	40,110	49,884
	Motor vehicles At cost Accumulated depreciation	184,421 (43,532)	130,472
	Total motor vehicles	ada and a service of	(25,202)
		140,889	105,270
	Computer equipment At cost Accumulated depreciation	181,495 (157,355)	163,970 (141,357)
	Total computer equipment		UNREAL DAMAGE
		24,140	22,613
	Library At cost	3,057	3,057
	Accumulated depreciation	(3,045)	(3,042)
	Total library	12	15
	Total property, plant and equipment	2,328,853	2,063,474

.

•

٠

•

Notes to the Financial Statements

For the Year Ended 30 June 2023

- Property, Plant and Equipment 9
- Movements in Carrying Amounts (a)

Movement in the carrying amount for each class of property, plant and equipment between the beginning and the end of the current financial year:

			· 또 같은 지 않는 것이 같이 않는 것이 같이	Furniture)			
	Land	Buildings	Plant and Equipment	Fixtures and Fittings	Motor Vehicles	Computer Equipment	Library	Total
	Ş	s	\$	\$	S	s	\$	\$
2023		1 711 450	74 242	49 884	105 270	22.613	15	2.063.474
	319.358	-	14 250	6.550	94.244	20.481	'	454,883
Disnosals - written down value	-	,			(26,400)	•	1	(26,400)
Depreciation expense	ſ	(62,408)	(33,190)	(16,324)	(32,225)	(18,954)	(3)	(163,104)
Impairment loss in equity	'	•	1		1			•
Carrying amount as at 30 June 2023	419,358	1,649,042	55,302	40,110	140,889	24,140	12	2,328,853
• •								
2022								
Balance at the beginning of year	100,000	1,745,181	59,832	53,399	100,187	30,946	19	2,089,564
Additions	1	28,734	50,187	15,320	48,439	8,018	L	150,698
Disposals - written down value	3	1		'	(19,100)	ı	,	(19,100)
Depreciation expense	'	(62,465)	(35,777)	(18,835)	(24,256)	(16,351)	(4)	(157,688)

1,711,450 (DDL '30) 100,000 Carrying amount as at 30 June 2022 **Depreciation expense**

2,063,474

15

22,613

105,270

49,884

74,242

27

Notes to the Financial Statements

For the Year Ended 30 June 2023

7 Intangible Assets

	2023	2022
	\$	\$
Patents, trademarks and other rights		
At cost	122,146	122,146
Accumulated amortisation	(109,965)	(97,751)
	12,181	24,395
Computer software		
At cost	89,563	89,563
Accumulated amortisation	(89,563)	(89,563)
		-
	12,181	24,395

0000

(a) Reconciliation of opening and closing balances

	Patents, trademarks and other rights	Total
	\$	\$
2023		
Balance at the beginning of the year	24,395	24,395
Amortisation	(12,214)	(12,214)
Impairment	-	-
Closing amount at 30 June 2023	12,181	12,181
2022		
Balance at the beginning of the year	36,610	36,610
Amortisation	(12,215)	(12,215)
Impairment	-	-
Closing amount at 30 June 2022	24,395	24,395

.

Notes to the Financial Statements

For the Year Ended 30 June 2023

8 Trade Payables

•

.

	2023	2022
	\$	\$
Trade payables		
Trade payables	23,961	16,447
Australian Nursing & Midwifery Federation (Federal office)	87,973	37,129
Non-reporting units		-
Consideration to employers for payroll deductions	-	-
Other legal fees	-	-
Litigations	-	-
Employee benefits	108,172	111,616
GST	102,680	115,452
	322,786	280,644

All amounts are short term and the carrying values are considered to be a reasonable approximation of fair value.

9 Other Payables

2023	2022
\$	\$
2,654	8,206
-	
	Ξ_
2,654	8,206
	\$ 2,654 -

10 Borrowings

No Current and non current borrowings

Notes to the Financial Statements

For the Year Ended 30 June 2023

11 Employee Benefits

nen – Elsen instructuren en kerditur.	2023	2022
	\$	\$
Current		
Annual leave - officers	24,686	26,248
Annual leave- employees	275,765	299,374
Long service leave - officers	-	-
Long service leave - employees	131,400	72,099
Other employee provisions (ADOs) - officers	8,813	5,212
Other employee provisions (ADOs) - employees	23,295	15,963
Separation and redundancies - officers		1
Separation and redundancies - employees		
	463,959	418,896
Non current		
Long service leave - employee	195,001	220,065
Long service leave - officers	33,286	24,852
	228,287	244,917
12 Cash Flow Information		
(a) Reconciliation of cash		
	2023	2022
	\$	\$
Cash at the end of the financial year as shown in the statement		

Cash at the end of the financial year as shown in the statement of cash flow is reconciled to items in the statement of financial position as follows: Cash and cash equivalents

its	4	1,128,434	997,285
		1,128,434	997,285

.

Notes to the Financial Statements

×

.

For the Year Ended 30 June 2023

12 Cash Flow Information

(b) Reconciliation of Cash Flow from Operations

(b) Reconciliation of Cash How from Operations	2023	2022
	\$	\$
Net surplus/(deficit) for the year	305,144	464,553
Non-cash flows in surplus/(deficit)		
Depreciation and amortisation	163,104	169,903
- Net (gain)/loss on disposal of property and equipment	(26,400)	(18,955)
- Net gain/(loss) on disposal of investments	12,214	-
Changes in assets and liabilities		
- (Increase)/decrease in trade and other receivables	9,631	123,559
 - (Increase)/decrease in prepayments 	6,817	(57,889)
 - (Increase)/decrease in investment 	57,014	- 17 5.4
- (Increase)/decrease in income in advance	(59,317)	-
- Increase/(decrease) in trade and other payables	36,591	(108,312)
- Increase/(decrease) in income in advance	-	67,724
- Increase/(decrease) in employee benefits	28,433	14,465
Cashflow from operations	533,231	655,048
(c) Cash Flows with Other Reporting Units		
	2023	2022
	\$	\$
Cash Inflows		
Australian Nursing & Midwifery Federation (Federal Office)	2,586	-
Cash Outflows		
Australian Nursing & Midwifery Federation (Federal Office)	216,283	206,846

Notes to the Financial Statements

For the Year Ended 30 June 2023

13 Financial Risk Management

The Branch's financial instruments consist mainly of deposits with banks, accounts receivable and accounts payable and bank loans.

The totals for each category of financial instruments, measured in accordance with the accounting policies to these financial statements, are as follows:

(a) Categories of Financial Instruments

		2023	2022
	Note	\$	\$
Financial assets			
Cash and cash equivalents	4	1,128,434	997,285
Term deposit		1,050,462	1,107,476
Trade and other receivables	5 _	44,730	54,362
Total Financial Assets	=	2,223,626	2,159,123
Financial liabilities			
Trade payables	8	322,787	280,644
Other payables	9	2,654	8,206
Borrowings	10	-	-
Total Financial Liabilities		325,441	288,850

(b) Net Income and Expense from Finance Assets

	2023	2022
	\$	\$
Finance Income		
Interest income	25,100	4,627
Total Finance Income	25,100	4,627
Interest expense on preference shares issued classified as financial liabilities		
Interest expense	-	
Total Finance Expenses		-
Net Income/ (Expense) from Finance Assets	-	

Notes to the Financial Statements

.

For the Year Ended 30 June 2023

13 Financial Risk Management

(c) Net Income and Expense from Finance Liabilities

	2023	2022
	\$	\$
Finance Income		
Interest income	-	
Total Finance Income		-
Finance expense		
Total Finance Expenses		-
Net Income/(Expense) from Finance Liabilities		

(d) Specific Financial Risk Exposures and Management

The main risks the reporting unit is exposed to through its financial instruments are credit risk, liquidity risk and market risk consisting of interest rate risk, foreign currency risk and commodity and equity price risk.

(i) Credit risk

The Australian Nursing and Midwifery Federation does not have any material credit risk exposure to any single receivable or group of receivables under financial instruments entered into by the reporting unit.

Notes to the Financial Statements

For the Year Ended 30 June 2023

13 Financial Risk Management

(ii) Liquidity risk

Australian Nursing and Midwifery Federation manages liquidity risk by monitoring forecast cash flows and ensuring that adequate cash reserves are maintained.

The tables below reflect an undiscounted contractual maturity analysis for financial liabilities.

Financial liability maturity analysis - Non-derivative

	Within	1 Year	1 to 5	Years	Тс	otal	
	2023	2023	2023 2022 2	2023	2022	2023	2022
	\$	\$	\$	\$	\$	\$	
Financial liabilities due for payment							
Trade Payables	322,786	280,644	-	-	-	603,430	
Other Payables	2,654	8,206	-	-	-	10,860	
Borrowings		-	-	-	-	-	
Total contractual outflows	325,440	288,850	-	-	-	614,290	

The timing of expected outflows is not expected to be materially different from contracted cashflows.

(iii) Interest rate risk

The Branch is not exposed to any significant interest rate risk.

(iv) Foreign exchange risk

The Branch is not exposed to fluctuations in foreign currencies.

Notes to the Financial Statements

For the Year Ended 30 June 2023

13 Financial Risk Management

(v) Price Risk

.....

The Branch is not exposed to any material commodity price risk.

Sensitivity Analysis

The Branch Committee has performed an assessment of its exposure to interest rate risk, liquidity risk and credit risk at balance date. Australian Nursing and Midwifery Federation is not currently subject to any interest rate risk on its financial liabilities and has assessed that there is no exposure to liquidity risk required to meet its financial obligations. Australian Nursing and Midwifery Federation's exposure to credit risk has been assessed as not material, due to the nature, collectability and recoverability of amounts owed.

As a result of the risk assessment performed, any positive or negative changes in the interest rate risk, liquidity risk or credit risk would not have a material effect on the financial statements. Hence quantitative disclosures are not required.

14 Other Specific Disclosures - Funds

Compulsory levy/voluntary contribution fund

	2023	2022
	\$	\$
Compulsory levy/voluntary contribution fund	-	-
Other fund(s) required by rules		
	2023	2022
	\$	\$
Balance as at start of year	-	-
Transferred to reserve	-	-
Transferred out of reserve	· · · · · · · · · · · · · · · · · · ·	-
Balance as at year end	-	<u> </u>

There have been no fund or account operated in respect of compulsory levies or voluntary contributions.

Notes to the Financial Statements

For the Year Ended 30 June 2023

15 Related Party Transactions

	Membership Subscriptions	Outstanding as at 30 June 2023
Name	\$	\$
James Lloyd	855	-
Monica Werner	1,697	-
Emily Shepherd	856	-
Kylie Atwell	514	-
Sarah Hill	855	-
Andrew Ostler	855	-
Astrid Tiefholz	858	: .
Grace Patten	889	-
Tristan Streefland	856	-
Tom Millen	856	-
William Gordon	858	-
	9,949	-

There have been no related party transactions for the financial year outside those disclosed in notes 3,5,8, and 14. Where transactions between related parties do occur these are on normal commercial terms and conditions no more favourable than those available to other parties unless otherwise stated. There is no doubtful debt provision raised against related parties.

Notes to the Financial Statements

.

For the Year Ended 30 June 2023

16 Key Management Personnel Compensation

The totals of remuneration paid to key management personnel of the Group during the year are as follows:

	2023	2022
	\$	\$
Short term employee benefits	219,072	211,934
Long-term benefits	8,434	7,469
Post-employment benefit	29,973	28,303
Termination benefits	-	-
Share-based payments		-
	257,479	247,706

(a) Compensation Practices

The Branch Committee's policy for determining the nature and amount of compensation of key management for Australian Nursing and Midwifery Federation is as follows:

The compensation structure for key management personnel is based on a number of factors, including length of service, particular experience of the individual concerned, and overall performance of the Branch. The contracts for service between the Branch and key management personnel are on a continuing basis, the terms of which are not expected to change in the immediate future. Upon retirement key management personnel are paid employee benefit entitlements accrued to date of retirement.

17 Auditors' Remuneration

	2023	2022
	\$	\$
Remuneration of the auditor Crowe Audit Australia for:		
- auditing or reviewing the financial statements	15,000	14,500
- other services	-	-
	15,000	14,500

Notes to the Financial Statements

For the Year Ended 30 June 2023

18 Section 272 Fair Work (Registered Organisations) Act 2009

In accordance with the requirements of the Fair Work (Registered Organisations) Act 2009, the attention of members is drawn to the provisions of subsections (1) to (3) of section 272, which reads as follows:

Information to be provided to members or Commissioner:

(1) A member of a reporting unit, or the Commissioner of Fair Work Commission, may apply to the reporting unit for specified prescribed information in relation to the reporting unit to be made available to the person making the application.

(2) The application must be in writing and must specify the period within which, and the manner in which the information is to be made available. The period must not be less than 14 days after the application is given to the reporting unit.

(3) A reporting unit must comply with an application made under subsection (1).

19 Interests in Subsidiaries

	Principal place of business / Country of Incorporation	Percentage Owned (%)* 2023	Percentage Owned (%)* 2022
Subsidiaries:	-	100	100
Nurses Club Limited	Tasmania, Australia.	100	100

*The percentage of ownership interest held is equivalent to the percentage voting rights for all subsidiaries.

Subsidiaries with material non-controlling interests

The amounts disclosed below are prior to any inter-company eliminations.

	2023	2022
Nurses Club Limited	\$	\$
Summarised consolidated statement of financial position		
Current assets	152,486	429,520
Non-current assets	764,138	434,421
Current liabilities	2,081	14,616
Non-current liabilities	-	-
Net assets	914,543	849,325
Nurses Club Limited		
Summarised statement of profit or loss and other comprehensive income		
Revenue	265,062	376,139
Surplus/ (deficit)	76,219	270,554
	and the second sec	270,554

2022

2022

Notes to the Financial Statements

For the Year Ended 30 June 2023

20 Fair Value Measurement

.

There are no financial instruments at fair value.

21 Events After the End of the Reporting Period

There are no subsequent events as at reporting date to be disclosed or adjusted for (2022: \$300,000)

22 Capital and Leasing Commitments

There are no capital commitments as at 30 June 2023 (2022:Nil).

	2023	2022
	\$	\$
Payable - minimum lease payments:		
- no later than 1 year	25,584	17,641
- between 1 and 5 years	55,018	29,756
- More than 5 years	-	-
Minimum lease payments	80,602	47,397

Operating leases have been taken out for 3 photocopiers and a franking machine. These 5 leases have been exempt from AASB 16 Leases on the basis of they are low value assets.

23 Contingent Liabilities and Contingent Assets

There are no contingent liabilities or contingent assets as at 30 June 2023 (2022:Nil).

24 Operating Segments

The Group operates predominately in one business and geographical segment being the provision of services to nurses throughout Tasmania.

25 Branch Details

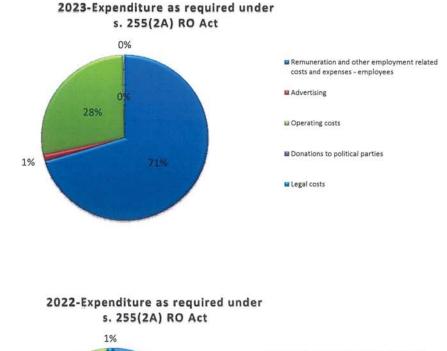
The registered office of the Branch is: Australian Nursing and Midwifery Federation 182 Macquarie Street Hobart Tasmania 7000

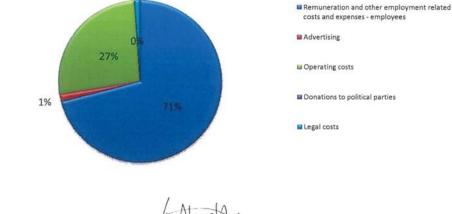
Australian Nursing and Midwifery Federation Tasmanian Branch

Subsection 255 (2A) Report

For the year ended 30 June 2023

The Branch Committee presents the Subsection 255 (2A) report on the Reporting Unit for the year ended 30 June 2023.





hepv Signature of Branch Secretary

Name and title of designated officer: Emily Shepherd (Branch Secretary)

Dated this 6th day of October 2023



Auditors Independence Declaration

I declare that, to the best of my knowledge and belief, during the year ended 30 June 2023 there have been:

- (i) no contraventions of the auditor independence requirements as set out in the Accounting Professional Ethical Pronouncements in relation to the audit; and
- (ii) no contraventions of any applicable code of professional conduct in relation to the audit.



Crowe Audit Australia



Cassandra Gravenall Engagement Partner

Dated this 6th day of October 2023.

Geelong, Victoria

Some of the Crowe personnel involved in preparing this document may be members of a professional scheme approved under Professional Standards Legislation such that their occupational liability is limited under that Legislation. To the extent that applies, the following disclaimer applies to them. If you have any questions about the applicability of Professional Standards Legislation to Crowe's personnel involved in[preparing this document, please speak to your Crowe adviser.

Liability limited by a scheme approved under Professional Standards Legislation.

The title 'Partner' conveys that the person is a senior member within their respective division and is among the group of persons who hold an equity interest (shareholder) in its parent entity. Findex Group Limited. The only professional service offering which is conducted by a partnership is external audit, conducted via the Crowe Australasia external audit division and Unison SMSF Audit. All other professional services offered by Findex Group Limited are conducted by a privately-owned organisation and/or its subsidiaries.

Findex (Aust) Pty Ltd, trading as Crowe Australasia is a member of Crowe Global, a Swiss verein. Each member firm of Crowe Global is a separate and independent legal entity. Findex (Aust) Pty Ltd and its affiliates are not responsible or liable for any acts or omissions of Crowe Global or any other member of Crowe Global. Crowe Global does not render any professional services and does not have an ownership or partnership interest in Findex (Aust) Pty Ltd. Services are provided by Crowe Audit Australia, an affiliate of Findex (Aust) Pty Ltd.



Independent Audit Report to the members of Australian Nursing and Midwifery Federation

Opinion

We have audited the financial report of Australian Nursing and Midwifery Federation Tasmanian Branch, which comprises the consolidated statement of financial position as at 30 June 2023, the consolidated statement of comprehensive income, the consolidated statement of changes in equity and the consolidated statement of cash flows for the year then ended, and notes to the financial statements, including a summary of significant accounting policies, the statement by the members of the Branch Committee, and the Subsection 225 (2A) report.

In our opinion, the accompanying financial report presents fairly, in all material respects, the financial position of the Australian Nursing and Midwifery Federation as at 30 June 2023, and of its financial performance and its cash flows for the year then ended in accordance with:

- a) the Australian Accounting Standards; and
- b) any other requirements imposed by the Reporting Guidelines or Part 3 of Chapter 8 of the Fair Work (Registered Organisations) Act 2009 (the RO Act).

Basis for Opinion

We conducted our audit in accordance with Australian Auditing Standards. Our responsibilities under those standards are further described in the *Auditor's Responsibilities for the Audit of the Financial Report* section of our report. We are independent of the Branch in accordance with the ethical requirements of the Accounting Professional and Ethical Standards Board's APES 110 *Code of Ethics for Professional Accountants* (the Code) that are relevant to our audit of the financial report in Australia. We have also fulfilled our other ethical responsibilities in accordance with the Code.

We believe that the audit evidence we have obtained is sufficient and appropriate to provide a basis for our opinion.

Other Information

The Branch Committee are responsible for the other information. The other information comprises the Operating Report the year ended 30 June 2023, but does not include the financial report and our auditor's report thereon. Our opinion on the financial report does not cover the other information and accordingly we do not express any form of assurance conclusion thereon.

In connection with our audit of the financial report, our responsibility is to read the other information and, in doing so, consider whether the other information is materially inconsistent with the financial report or our knowledge obtained in the audit or otherwise appears to be materially misstated.

If, based on the work we have performed, we conclude that there is a material misstatement of this other information, we are required to report that fact. We have nothing to report in this regard.

Liability limited by a scheme approved under Professional Standards Legislation.

Some of the Crowe personnel involved in preparing this document may be members of a professional scheme approved under Professional Standards Legislation such that their occupational liability is limited under that Legislation. To the extent that applies, the following disclaimer applies to them. If you have any questions about the applicability of Professional Standards Legislation to Crowe's personnel involved in[preparing this document, please speak to your Crowe adviser.

The title 'Partner' conveys that the person is a senior member within their respective division and is among the group of persons who hold an equity interest (shareholder) in its parent entity, Findex Group Limited. The only professional service offering which is conducted by a partnership is external audit, conducted via the Crowe Australasia external audit division and Unison SMSF Audit. All other professional services offered by Findex Group Limited are conducted by a privately-owned organisation and/or its subsidiaries.

Findex (Aust) Pty Ltd, trading as Crowe Australasia is a member of Crowe Global, a Swiss verein. Each member firm of Crowe Global is a separate and independent legal entity. Findex (Aust) Pty Ltd and its affiliates are not responsible or liable for any acts or omissions of Crowe Global or any other member of Crowe Global. Crowe Global does not render any professional services and does not have an ownership or partnership interest in Findex (Aust) Pty Ltd. Services are provided by Crowe Audit Australia, an affiliate of Findex (Aust) Pty Ltd.



Responsibilities of the Branch Committee of Management for the Financial Report

The Branch Committee is responsible for the preparation and fair presentation of the financial report in accordance with Australian Accounting Standards and the *Fair Work (Registered Organisations) Act* 2009. This responsibility includes; designing, implementing and maintaining internal control relevant to the preparation and fair presentation of the financial report that is free from material misstatement, whether due to fraud or error.

In preparing the financial report, the Branch Committee is responsible for assessing the Branch's ability to continue as a going concern, disclosing, as applicable, matters relating to going concern and using the going concern basis of accounting unless the Branch Committee either intends to liquidate the Branch or to cease operations, or has no realistic alternative but to do so.

Those charged with governance are responsible for overseeing the Branch Committee's financial reporting process.

Auditor's Responsibilities for the Audit of the Financial Report

Our objectives are to obtain reasonable assurance about whether the financial report as a whole is free from material misstatement, whether due to fraud or error, and to issue an auditor's report that includes our opinion. Reasonable assurance is a high level of assurance, but is not a guarantee that an audit conducted in accordance with the Australian Auditing Standards will always detect a material misstatement when it exists.

Misstatements can arise from fraud or error and are considered material if, individually or in the aggregate, they could reasonably be expected to influence the economic decisions of users taken on the basis of this financial report.

As part of an audit in accordance with the Australian Auditing Standards, we exercise professional judgement and maintain professional scepticism throughout the audit. We also:

- Identify and assess the risks of material misstatement of the financial report, whether due to
 fraud or error, design and perform audit procedures responsive to those risks, and obtain audit
 evidence that is sufficient and appropriate to provide a basis for my opinion. The risk of not
 detecting a material misstatement resulting from fraud is higher than for one resulting from error,
 as fraud may involve collusion, forgery, intentional omissions, misrepresentations, or the
 override of internal control.
- Obtain an understanding of internal control relevant to the audit in order to design audit procedures that are appropriate in the circumstances, but not for the purpose of expressing an opinion on the effectiveness of the Branch Committee's internal control.
- Evaluate the appropriateness of accounting policies used and the reasonableness of accounting estimates and related disclosures made by the Branch Committee.
- Conclude on the appropriateness of the Branch Committee's use of the going concern basis of accounting and, based on the audit evidence obtained, whether a material uncertainty exists related to events or conditions that may cast significant doubt on the Branch Committee's ability to continue as a going concern. If we conclude that a material uncertainty exists, we required to draw attention in the auditor's report to the related disclosures in the financial report or, if such disclosures are inadequate, to modify our opinion. Our conclusions are based on the audit evidence obtained up to the date of the auditor's report. However, future events or conditions may cause the Reporting Unit to cease to continue as a going concern.
- Evaluate the overall presentation, structure and content of the financial report, including the disclosures, and whether the financial report represents the underlying transactions and events in a manner that achieves fair presentation.




Obtain sufficient appropriate audit evidence regarding the financial information of the entities or business activities within the Branch Committee to express an opinion on the financial report. Our responsible for the direction, supervision and performance of the Branch Committee audit. We remain solely responsible for our audit opinion.

We communicate with the Branch Committee regarding, among other matters, the planned scope and timing of the audit and significant audit findings, including any significant deficiencies in internal control that we identify during the audit.

I declare that I am an auditor registered under the RO Act.







Cassandra Gravenall Engagement Partner

Fair Work (Registered Organisations) Act 2009 – Registered Auditor No AA2017/234 Registered Company Auditor No. 498441

Dated this 6th day of October 2023.

Geelong, Victoria.