

3 June 2025

Roderick McRae Federal Secretary Australian Salaried Medical Officers Federation Sent via email: asmof@asmof.org.au

CC: gkent@mgisq.com.au

Dear Roderick McRae

Australian Salaried Medical Officers Federation
Financial Report for the year ended 31 December 2024 – (FR2024/227)

I acknowledge receipt of the financial report for the year ended 31 December 2024 for the Australian Salaried Medical Officers Federation (the reporting unit). The documents were lodged with the Fair Work Commission (the Commission) on 13 May 2025.

The financial report has now been filed.

The financial report was filed based on a primary review. This involved confirming that the financial reporting timelines required under sections 253, 265, 266 and 268 of the *Fair Work (Registered Organisations) Act 2009* (RO Act) have been satisfied, all documents required under section 268 of the RO Act were lodged and that various disclosure requirements under the Australian Accounting Standards, RO Act and reporting guidelines have been complied with. A primary review does not examine all disclosure requirements.

Please note that the financial report for the year ending 31 December 2025 may be subject to an advanced compliance review.

You are not required to take any further action in respect of the report lodged. I make the following comments to assist you when you next prepare a financial report. The Commission will confirm these concerns have been addressed prior to filing next year's report.

Difference in figure reporting in loans, grants and donations statement and financial report

A loans, grants and donations statement for the reporting unit was lodged with the Commission under subsection 237(1) of the RO Act on 14 March 2025. The lodged loans, grants and donation statement included \$nil amount for grants and an amount of \$5,000 for donations that exceeded \$1,000. However, note 4E Grants or donations of the financial report disclosed an amount of \$5,000 in grants exceeded \$1,000 and the officer declaration statement disclosed that the reporting unit did not pay any grants exceeding \$1,000.

The reporting unit advised the Commission on 29 May 2025, that the inconsistency in the figures reported was due to the misalignment in characterisation of donation expenses in the financial report.

Please ensure in the following year that the comparative figures for grants and donations expenses in the financial report are updated accordingly.

Reporting Requirements

The Commission's website provides a number of factsheets in relation to the financial reporting process and associated timelines. The website also contains the section 253 reporting guidelines and a model set of financial statements.

The Commission recommends that reporting units use these model financial statements to assist in complying with the RO Act, the section 253 reporting guidelines and Australian Accounting Standards. Access to this information is available via this link.

If you have any queries regarding this letter, please call 1300 341 665 or email regorgs@fwc.gov.au.

Yours sincerely

Fair Work Commission

Australian Salaried Medical Officers Federation

s.268 Fair Work (Registered Organisations) Act 2009

Certificate by prescribed designated officer¹

Certificate for the year ended 31 December 2024

I Dr Roderick McRae being the Federal Secretary of the Australian Salaried Medical Officers Federation certify:

- that the documents lodged herewith are copies of the full report for the Australian Salaried Medical Officers Federation for the period ended 31 December 2024 referred to in s.268 of the Fair Work (Registered Organisations) Act 2009; and
- that the full report was provided to members of the reporting unit on 16 April 2025;
 and
- that the full report was presented to a meeting of the committee of management of the reporting unit on 6 May 2025 in accordance with s.266 of the Fair Work (Registered Organisations) Act 2009.

Signature of prescribed designated officer:



Name of prescribed designated officer: Dr Roderick McRae

Title of prescribed designated officer: Federal Secretary

Dated: 7 May 2025

Regulation 162 of the Fair Work (Registered Organisations) Regulations 2009 defines a 'prescribed designated officer' of a reporting unit for the purposes of s.268(c) as:

⁽a) the secretary; or

⁽b) an officer of the organisation other than the secretary who is authorised by the organisation or by the rules of the organisation to sign the certificate mentioned in that paragraph.

AUSTRALIAN SALARIED MEDICAL OFFICERS FEDERATION ABN 28 648 719 021 FINANCIAL STATEMENTS

FOR THE YEAR ENDED 31 DECEMBER 2024

CONTENTS

	Page No
Committee of Management's Operating Report	
Auditor's Independence Declaration	
Committee of Management Statement	6
ndependent Audit Report	7
Statement of Comprehensive Income	10
Statement of Financial Position	11
Statement of Changes in Equity	12
Statement of Cash Flows	13
Report Required under Subsection 255(2A) of the Fair Work (Registered Organisations) Act 200	914
Notes to the Financial Statements	15
Officer Declaration Statement	53

COMMITTEE OF MANAGEMENT'S OPERATING REPORT

FOR THE YEAR ENDED 31 DECEMBER 2024

Operating Report

The Committee of Management presents its report on the operations of the Australian Salaried Medical Officers Federation (the Federation) for the financial year ended 31 December 2024.

Principal Activities

The principal activities of the Federation during the year were to provide industrial services to members consistent with the objects of the Federation and particularly the object of protecting and improving the interest of members.

There have been no changes in the principal activities of the Federation during the year.

Operating Result

The surplus of the Federation amounted to \$218,827.

Significant Changes in Financial Affairs

No matters of circumstances arose during the year which significantly affected the financial affairs of the Federation during the year.

After Balance Date Events

No matters or circumstances have arisen since the end of the financial year which significantly affected or may significantly affect the operations of the Federation, the results of those operations or the state of affairs of the Federation in future financial years.

Members Right to Resign

The right of members to resign from the Federation is set out at Rule 15 – Resignation of Ordinary Members and Rule 16 -Resignation of Associate Member of the Rules of the Australian Salaried Medical Officers Federation and Chapter 6, Part 3 of the *Fair Work (Registered Organisations) Act 2009*.

A member may resign membership by written notice addressed and delivered to either the Federation Secretary or a Branch Secretary to which the member is attached.

Number of Employees

The number of persons who were, at the end of the period to which the report relates, employees of the Federation, where the number of employees includes both full-time employees and part-time employees measured on a full-time equivalent basis is 5.0.

Number of Members

Total number of members at 31 December 2024: 18.886.

COMMITTEE OF MANAGEMENT'S OPERATING REPORT (CONTINUED)

FOR THE YEAR ENDED 31 DECEMBER 2024

Officer or Members who are superannuation Fund Trustees/ Directors of a Company that is a Superannuation fund Trustee

No officer or member of the Federation holds a position of trustee or director of an entity, scheme or company as described in s.254 (2)(d) of the *Fair Work (Registered Organisations) Act 2009*, where a criterion of such entity is that the holder of such position must be a member or official of a registered organisation.

Members of the Committee of Management

The name of each person who has been a member of the Committee of Management of the Federation at any time during the reporting period, and the period for which he or she held such as position is as follows:

Name	Position	Period of Office
Dr Tony Sara	President	01/01/24 - 31/12/24
Dr Stuart Day	Vice President	01/01/24 - 31/12/24
Dr Roderick McRae	Secretary	01/01/24 – 31/12/24
Dr Hau Tan	Assistant Secretary/ Treasurer	01/01/24 – 31/12/24
Dr David Pope	Executive Member	01/01/24 - 31/12/24
Dr Tom Fowles	Executive Member	01/01/24 - 31/12/24
Dr Jeffrey Looi	Executive Member	01/01/24 - 31/12/24
Dr David Mountain	Executive Member	01/01/24 – 31/12/24

Auditor's Independence Declaration

A copy of the auditor's independence declaration is set out on page 5.

This report is made in accordance with a resolution of the Committee of Management and is signed for and on behalf of the Committee of Management by:



Dr Roderick McRae Secretary

1 April 2025

Sydney

accountants + auditors



Brisbane & Gold Coast GPO Box 1087 Brisbane Qld 4001 Australia

> e. info@mgisq.com.au w. www.mgisq.com.au t. +61 7 3002 4800

AUDITOR'S INDEPENDENCE DECLARATION TO THE COMMITTEE OF MANAGEMENT OF THE AUSTRALIAN SALARIED MEDICAL OFFICERS FEDERATION

As lead auditor for the audit of the Australian Salaried Medical Officers Federation for the year ended 31 December 2024; I declare that, to the best of my knowledge and belief, there have been no contraventions of any applicable code of professional conduct in relation to the audit.

MGI Audit Pty Ltd



Director - Audit & Assurance

Brisbane

1 April 2025

Registration number (as registered by the General Manager under the RO Act): AA2017/2

COMMITTEE OF MANAGEMENT STATEMENT

FOR THE YEAR ENDED 31 DECEMBER 2024

On 1 April 2025, the Committee of Management of the Federation passed the following resolution to the General Purpose Financial statements (GPFR) of the reporting unit for the financial year ended 31 December 2024.

The Committee of Management declares in relation to the GPFR that in its opinion:

- (a) the financial statements and notes comply with the Australian Accounting Standards;
- (b) the financial statements and notes comply with the reporting guidelines of the General Manager;
- (c) the financial statements and notes give a true and fair view of the financial performance, financial position and cash flows of the reporting unit for the financial year to which they relate;
- (d) there are reasonable grounds to believe that the reporting unit will be able to pay its debts as and when they become due and payable; and
- (e) during the financial year to which the GPFR relates and since the end of that year:
- meetings of the Committee of Management were held in accordance with the rules of the organisation and
- ii. the financial affairs of the reporting unit have been managed in accordance with the rules of the organisation;
- iii. the financial records of the reporting unit have been kept and maintained in accordance with the RO Act;
- iv. where the organisation consists of two or more reporting units, the financial records of the reporting unit have been kept, as far as practicable, in a consistent manner to each of the other reporting units of the organisation;
- v. where information has been sought in any request of a member of the reporting unit or the General Manager duly made under section 272 of the RO Act, that information has been provided to the member or the General Manager; and
- vi. where any order for inspection of financial records made by the Fair Work Commission under section 273 of the RO Act during the year, there has been compliance.

This declaration is made in accordance with a resolution of the Committee of Management.

Name of Designated Officer:	Dr Roderick McRae
Title of Designated Officer:	Secretary
Signature:	
Date:	1 April 2025

accountants + auditors



Brisbane & Gold Coast GPO Box 1087 Brisbane Qld 4001 Australia

> e. info@mgisq.com.au w. www.mgisq.com.au t. +61 7 3002 4800

Independent Audit Report to the Members of Australian Salaried Medical Officers **Federation**

Report on the Audit of the Financial Report

Opinion

We have audited the financial report of the Australian Salaried Medical Officers Federation (the Federation), which comprises the statement of financial position as at 31 December 2024, the statement of comprehensive income, statement of changes in equity and statement of cash flows for the year ended, notes to the financial statements, including a summary of significant accounting policies; and the Committee of Management Statement, the subsection 255(2A) report and the Officer Declaration Statement.

In our opinion, the accompanying financial report presents fairly, in all material aspects, the financial position of the Australian Salaried Medical Officers Federation as at 31 December 2024, and its financial performance and its cash flows for the year ended on that date in accordance with:

- a) the Australian Accounting Standards; and
- any other requirements imposed by the Reporting Guidelines or Part 3 of Chapter 8 of the Fair b) Work (Registered Organisations) Act 2009 (the RO Act).

We declare that management's use of the going concern basis in the preparation of the financial statements of the Federation is appropriate.

Basis for Opinion

We conducted our audit in accordance with Australian Auditing Standards. Our responsibilities under those standards are further described in the Auditor's Responsibilities for the Audit of the Financial Report section of our report. We are independent of the Federation in accordance with the ethical requirements of the Accounting Professional and Ethical Standards Board's APES 110 Code of Ethics for Professional Accountants (the Code) that are relevant to our audit of the financial report in Australia. We have also fulfilled our other ethical responsibilities in accordance with the Code.

We believe that the audit evidence we have obtained is sufficient and appropriate to provide a basis for our opinion.

Information Other than the Financial Report and Auditor's Report Thereon

The Committee of Management is responsible for the other information. The other information obtained at the date of this auditor's report is in the Operating Report accompanying the financial report.

Our opinion on the financial report does not cover the other information and accordingly we do not express any form of assurance conclusion thereon.

In connection with our audit of the financial report, our responsibility is to read the other information and, in doing so, consider whether the other information is materially inconsistent with the financial report or my knowledge obtained in the audit or otherwise appears to be materially misstated. If, based on the work we have performed, we conclude that there is a material misstatement of this other information, we are required to report that fact. We have nothing to report in this regard.

Responsibilities of Committee of Management for the Financial Report

The Committee of Management of the Federation is responsible for the preparation of the financial report that gives a true and fair view in accordance with Australian Accounting Standards and the RO Act, and for such internal control as the Committee of Management determine is necessary to enable the preparation of the financial report that gives a true and fair view and is free from material misstatement, whether due to fraud or error.

In preparing the financial report, the Committee of Management is responsible for assessing the Federation's ability to continue as a going concern, disclosing, as applicable, matters related to going concern and using the going concern basis of accounting unless the Committee of Management either intend to liquidate the Federation or to cease operations, or have no realistic alternative but to do so.

Auditor's Responsibilities for the Audit of the Financial Report

Our objective is to obtain reasonable assurance about whether the financial report as a whole is free from material misstatement, whether due to fraud or error, and to issue an auditor's report that includes my opinion. Reasonable assurance is a high level of assurance but is not a guarantee that an audit conducted in accordance with Australian Auditing Standards will always detect a material misstatement when it exists. Misstatements can arise from fraud or error and are considered material if, individually or in the aggregate, they could reasonably be expected to influence the economic decisions of users taken on the basis of the financial report.

As part of an audit in accordance with the Australian Auditing Standards, we exercise professional judgement and maintain professional scepticism throughout the audit. We also:

- Identify and assess the risks of material misstatement of the financial report, whether due to fraud or
 error, design and perform audit procedures responsive to those risks, and obtain audit evidence that is
 sufficient and appropriate to provide a basis for my opinion. The risk of not detecting a material
 misstatement resulting from fraud is higher than for one resulting from error, as fraud may involve
 collusion, forgery, intentional omissions, misrepresentations, or the override of internal control.
- Obtain an understanding of internal control relevant to the audit in order to design audit procedures that
 are appropriate in the circumstances, but not for the purpose of expressing an opinion on the
 effectiveness of the Federation's internal control.
- Evaluate the appropriateness of accounting policies used and the reasonableness of accounting estimates and related disclosures made by the Committee of Management.
- Conclude on the appropriateness of the Committee of Management's use of the going concern basis of accounting and, based on the audit evidence obtained, whether a material uncertainty exists related to events or conditions that may cast significant doubt on the Federation's ability to continue as a going concern. If we conclude that a material uncertainty exists, we are required to draw attention in our auditor's report to the related disclosures in the financial report or, if such disclosures are inadequate, to modify our opinion. Our conclusions are based on the audit evidence obtained up to the date of our auditor's report. However, future events or conditions may cause the Federation to cease to continue as a going concern.
- Evaluate the overall presentation, structure and content of the financial report, including the disclosures, and whether the financial report represents the underlying transactions and events in a manner that achieves fair presentation.
- Obtain sufficient appropriate audit evidence regarding the financial information of the entities or business
 activities within the Federation to express an opinion on the financial report. We are responsible for the
 direction, supervision and performance of the Federation's audit. We remain solely responsible for our
 audit opinion.

We communicate with the Committee of Management regarding, among other matters, the planned scope and timing of the audit and significant audit findings, including any significant deficiencies in internal control that we identify during our audit.

Declaration

I declare that I am an approved auditor, a member of Chartered Accountants Australia and New Zealand and hold a current Public Practice Certificate.

I declare that I am an auditor registered under the RO Act.

MGI Audit Pty Ltd

G I Kent

Director - Audit & Assurance

Brisbane

1 April 2025

Registration number (as registered by the General Manager under the RO Act): AA2017/2

STATEMENT OF COMPREHENSIVE INCOME FOR THE YEAR ENDED 31 DECEMBER 2024

OR THE TEAR ENDED 31 DECEMBER 2024			
		2024	2023
	Notes	\$	\$
Revenue from contracts with customers			
Capitation fees	3A	632,601	576,759
Total revenue from contracts with customers	_	632,601	576,759
Other income			
Interest income	3B	98,448	53,023
Other income	3C	466,070	410,290
Total other income	_	564,517	463,313
Total income		1,197,119	1,040,072
Expenses			
Employee expenses	4A	(730,228)	(699,047)
Affiliation fees	4B	(47,305)	(30,015)
Administration expenses	4C	(151,626)	(144,778)
Audit and accounting fees	12	(7,300)	(7,300)
Legal costs	4D	(7,489)	(49,372)
Grants or donations	4E	(5,000)	(10,000)
Depreciation		(21,911)	(5,478)
Finance costs		-	(5)
Other operating expenses		(7,431)	(8,232)
Total expenses	-	(978,292)	(954,227)
Surplus for the year	- -	218,827	85,845
Other comprehensive income		<u>-</u>	-
Total comprehensive income for the year		218,827	85,845

STATEMENT OF FINANCIAL POSITION AS AT 31 DECEMBER 2024

		2024	2023
	Notes	\$	\$
ASSETS			
Current Assets			
Cash and cash equivalents	5A	2,162,445	1,970,624
Trade and other receivables	5B	11,003	16,483
Other current assets	5C	59,682	8,133
Total current assets	-	2,233,130	1,995,240
Non-Current Assets			
Computer equipment and software	6A	37,121	58,332
Office equipment	6B	1,225	1,925
Total non-current assets	- -	38,346	60,257
Total assets	-	2,271,476	2,055,497
LIABILITIES			
Current Liabilities			
Trade payables	7A	24,533	7,300
Other payables	7B	55,644	40,788
Employee provisions	8A	80,400	97,900
Total current liabilities	- -	160,577	145,988
Non-Current Liabilities			
Employee provisions	8A	14,533	31,970
Total non-current liabilities	-	14,533	31,970
Total liabilities		175,110	177,958
Net assets	-	2,096,366	1,877,539
1101 400010	-	2,030,300	1,077,009
EQUITY Retained earnings		2,096,366	1,877,539
Retained earnings	-	2,096,366	1,877,539
Total equity	-	2,030,300	1,077,009

STATEMENT OF CHANGES IN EQUITY FOR THE YEAR ENDED 31 DECEMBER 2024

		Retained earnings	Total equity
	Notes	\$	\$
Balance as at 1 January 2023		1,791,694	1,791,694
Surplus for the year		85,845	85,845
Other comprehensive income		-	-
Closing balance as at 31 December 2023		1,877,539	1,877,539
Surplus for the year		218,827	218,827
Other comprehensive income		-	-
Closing balance as at 31 December 2024	_	2,096,366	2,096,366

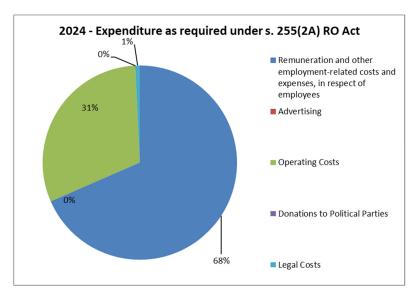
STATEMENT OF CASH FLOWS FOR THE YEAR ENDED 31 DECEMBER 2024

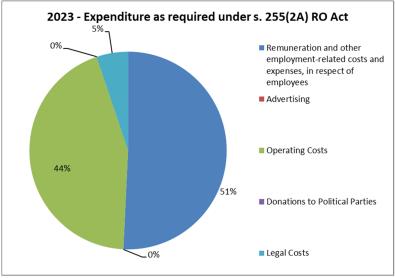
		2024	2023
	Notes	\$	\$
OPERATING ACTIVITIES			
Cash received			
Receipts from other reporting units	9B	469,464	417,885
Receipts from other customers		717,109	659,271
Interest received		46,899	53,023
Cash used			
Finance Costs		-	(5)
Payments to employees and suppliers		(1,041,651)	(988,109)
Net cash provided by operating activities		191,821	142,065
INVESTING ACTIVITIES			
Purchase of property, plant and equipment		-	(11,191)
Net cash used in investing activities		-	(11,191)
FINANCING ACTIVITIES		-	_
Net increase in cash held		191,821	130,874
Cash & cash equivalents at the beginning of the reporting period		1,970,624	1,839,750
Cash & cash equivalents at the end of the reporting period	9A	2,162,445	1,970,624

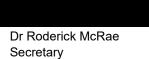
REPORT REQUIRED UNDER SUBSECTION 255(2A) OF THE FAIR WORK (REGISTERED **ORGANISATIONS) ACT 2009**

FOR THE YEAR ENDED 31 DECEMBER 2024

The Committee of Management presents the expenditure report as required under subsection 255(2A) of the Fair Work (Registered Organisations) Act 2009 on the Federation for the year ended 31 December 2024:







1 April 2025

Sydney

NOTES TO THE FINANCIAL STATEMENTS FOR THE YEAR ENDED 31 DECEMBER 2024

Index to the Notes of the Financial Statements

Summary of significant accounting policies
Events after the reporting period
Revenue and income
Expenses
Current assets
Non-current assets
Current liabilities
Provisions
Cash flow
Contingent liabilities, assets and commitments
Related party disclosures
Remuneration of auditors
Financial instruments
Fair value measurements
Section 272 Fair Work (Registered Organisations) Act 2009
Federation details
Segment information

NOTES TO THE FINANCIAL STATEMENTS FOR THE YEAR ENDED 31 DECEMBER 2024

Note 1 Summary of significant accounting policies

1.1 Basis of preparation of the financial statements

The financial statements are general purpose financial statements and have been prepared in accordance with Australian Accounting Standards and Interpretations issued by the Australian Accounting Standards Board (AASB) that apply for the reporting period, and the *Fair Work (Registered Organisation) Act 2009*. For the purpose of preparing the general purpose financial statements, the Australian Salaried Medical Officers Federation (the Federation) is a not-for-profit entity.

The financial statements, except for the cash flow information, have been prepared on an accruals basis and are based on historical costs, modified, where applicable by the measurement at fair value of selected non-current assets, financial assets and financial liabilities. The amounts presented in the financial statements are in Australian dollars and have been rounded to the nearest dollar.

1.2 Comparative amounts

When required by Accounting Standards, comparative figures have been adjusted to conform to changes in presentation for the current financial year.

1.3 Significant accounting judgements and estimates

The following accounting assumptions or estimates have been identified that have a significant risk of causing a material adjustment to the carrying amounts of assets and liabilities within the next reporting period.

Key Estimates

Impairment – general

The Federation assesses impairment at each reporting period by evaluation of conditions and events specific to the Federation that may be indicative of impairment triggers. Recoverable amounts of relevant assets are assessed using value-in-use calculations which incorporate various key assumptions.

No impairment has been recognised in respect of the current year.

Key Judgements

Useful lives of plant and equipment

Plant and equipment are depreciated over the useful life of the asset and the depreciation rates are assessed when the asset are acquired or when there is a significant change that affects the remaining useful life of the asset.

NOTES TO THE FINANCIAL STATEMENTS (CONTINUED) FOR THE YEAR ENDED 31 DECEMBER 2024

Note 1 Summary of significant accounting policies (Continued)

1.3 Significant accounting judgements and estimates (Continued)

Key Judgements

Provision for impairment of receivables

The value of the provision for impairment of receivables is estimated by considering the ageing of receivables, communication with the debtors and prior history.

On-cost for employee entitlement provision

The Federation revised its estimate for on-costs for employee provision during the year to include superannuation, workers compensation and payroll tax.

1.4 New Australian Accounting Standards

Adoption of New Australian Accounting Standard requirements

New accounting standards and amendments applied for the first time for this annual reporting period commencing 1 January 2024 did not have any impact on the amounts recognised in the current or prior periods and are not expected to significantly affect future periods.

Future Australian Accounting Standards Requirements

At the date of authorisation of these financial statements, several new, but not yet effective, Standards and amendments to existing Standards, and Interpretations have been published by the Australian Accounting Standards Board (AASB). None of these Standards or amendments to existing Standards have been adopted early by the Federation.

The Committee of Management anticipates that all relevant pronouncements will be adopted for the first period beginning on or after the effective date of the pronouncement. New Standards, amendments and Interpretations not adopted in the current year have not been disclosed as they are not expected to have a material impact on the Federation's financial statements.

NOTES TO THE FINANCIAL STATEMENTS (CONTINUED) FOR THE YEAR ENDED 31 DECEMBER 2024

Note 1 Summary of significant accounting policies (Continued)

1.5 Revenue

The Federation enters into various arrangements where it receives consideration from another party. These arrangements include consideration in the form of membership subscriptions, capitation fees, levies, grants, and donations.

The timing of recognition of these amounts as either revenue or income depends on the rights and obligations in those arrangements.

Revenue from contracts with customers

Where the Federation has a contract with a customer, the Federation recognises revenue when or as it transfers control of goods or services to the customer. The Federation accounts for an arrangement as a contract with a customer if the following criteria are met:

- the arrangement is enforceable; and
- the arrangement contains promises (that are also known as performance obligations) to transfer goods or services to the customer (or to other parties on behalf of the customer) that are sufficiently specific so that it can be determined when the performance obligation has been satisfied.

Capitation fees

Where the Federation arrangement with a branch or another reporting unit meets the criteria to be a contract with a customer, the Federation recognises the capitation fees promised under that arrangement when or as it transfers the services as listed in the Rules of the Federation. When there is only one distinct service (i.e. the running of the federal office), revenue is recognised as these services are provided, which is typically based on the passage of time over the capitation fee period. This arrangement reflects the promise to stand ready to provide assistance to any branch in the Federation as required. In circumstances where the criteria for a contract with a customer are not met, the Federation will recognise capitation fees as income upon receipt.

Levies

Levies paid by a member (or other party) in an arrangement that meets the criteria to be a contract with a customer is recognised as revenue when or as the Union transfers the services as listed in the Rules of the Federation. Levies are only raised for a specific purpose (for example a campaign or to assist the funding of the federal office) and therefore revenue is recognised when this specific event occurs.

In circumstances where the criteria for a contract with a customer are not met, the Federation will recognise levies as income upon receipt.

NOTES TO THE FINANCIAL STATEMENTS (CONTINUED) FOR THE YEAR ENDED 31 DECEMBER 2024

Note 1 Summary of significant accounting policies (Continued)

1.5 Revenue (Continued)

Income of the Federation as a Not-for-Profit Entity

Consideration is received by the Federation to enable the entity to further its objectives. The Federation recognises each of these amounts of consideration as income when the consideration is received (which is when the Federation obtains control of the cash) because, based on the rights and obligations in each arrangement:

- the arrangements do not meet the criteria to be contracts with customers because either the
 arrangement is unenforceable or lacks sufficiently specific promises to transfer goods or
 services to the customer; and
- the Federation's recognition of the cash contribution does not give to any related liabilities.

Gains from sale of assets

An item of property, plant and equipment is derecognised upon disposal (which is at the date the recipient obtains control) or when no future economic benefits are expected from its use or disposal. Any gain or loss arising on derecognition of the asset (calculated as the difference between the net disposal proceeds and the carrying amount of the asset) is included in the statement of profit or loss when the asset is derecognised.

Interest income

Interest revenue is recognised on an accrual basis using the effective interest method.

1.6 Cash

Cash is recognised at its nominal amount. Cash and cash equivalents includes cash on hand, deposits held at call with bank, other short-term highly liquid investments with original maturity of 3 months or less that are readily convertible to known amounts of cash and subject to insignificant risk of changes in value and bank overdrafts. Bank overdrafts are shown within short-term borrowings in current liabilities on the statement of financial position.

NOTES TO THE FINANCIAL STATEMENTS (CONTINUED) FOR THE YEAR ENDED 31 DECEMBER 2024

Note 1 Summary of significant accounting policies (Continued)

1.7 Employee benefits

A liability is recognised for benefits accruing to employees in respect of wages and salaries, annual leave, long service leave and termination benefits when it is probable that settlement will be required and they are capable of being measured reliably.

Liabilities for short-term employee benefits (as defined in AASB 119 Employee Benefits) and termination benefits which are expected to be settled within twelve months of the end of reporting period are measured at their nominal amounts. The nominal amount is calculated with regard to the rates expected to be paid on settlement of the liability.

Other long-term employee benefits which are expected to be settled beyond twelve months are measured as the present value of the estimated future cash outflows to be made by the reporting unit in respect of services provided by employees up to reporting date.

Payments to defined contribution retirement benefit plans are recognised as an expense when employees have rendered service entitling them to the contributions.

Provision is made for separation and redundancy benefit payments. The reporting unit recognises a provision for termination as part of a broader restructuring when it has developed a detailed formal plan for the terminations and has informed those employees affected that it will carry out the terminations. A provision for voluntary termination is recognised when the employee has accepted the offer of termination.

1.8 Plant and equipment

Asset Recognition Threshold

Purchases of plant and equipment are recognised initially at cost in the Statement of Financial Position. The initial cost of an asset includes an estimate of the cost of dismantling and removing the item and restoring the site on which it is located.

Office Equipment

Office and equipment is measured on the cost basis less depreciation and impairment losses.

The carrying amount of office and equipment is reviewed annually by the Federation's Executive to ensure it is not in excess of the recoverable amount from those assets. The recoverable amount is assessed on the basis of the expected net cash flows, which will be received from the assets employment and subsequent disposal. The expected net cash flows have been discounted to present values in determining recoverable amounts.

Subsequent costs are included in the asset's carrying amount or recognised as a separate asset, as appropriate, only when it is probable that future economic benefits associated with that item will flow to the Federation and the costs of the item can be measured reliably. All other repairs and maintenance are charged to the statement of comprehensive income during the financial period in which they are incurred.

NOTES TO THE FINANCIAL STATEMENTS (CONTINUED) FOR THE YEAR ENDED 31 DECEMBER 2024

Note 1 Summary of significant accounting policies (Continued)

1.8 Plant and equipment (Continued)

Depreciation

Depreciable plant and equipment assets are written-off to their estimated residual values over their estimated useful life using, in all cases, the straight line method of depreciation. Depreciation rates (useful lives), residual values and methods are reviewed at each reporting date and necessary adjustments are recognised in the current, or current and future reporting periods, as appropriate.

Depreciation rates applying to each class of depreciable asset are based on the following useful lives:

	2024	2023
Computer equipment and software	3 years	3 years
Office equipment	3 years	3 years

Derecognition

An item of plant and equipment is recognised upon disposal or when no future economic benefits are expected from its use or disposal. Any gain or loss arising on the disposal or retirement of an item of property, plant and equipment is determined as the difference between the sales proceeds and the carrying amount of the asset and is recognised in the profit and loss.

1.9 Leases

For any leases entered into, the Federation considers whether a contract is, or contains a lease. A lease is defined as 'a contract, or part of a contract, that conveys the right to use an asset (the underlying asset) for a period of time in exchange for consideration'.

To apply this definition the Federation assesses whether the contract meets three key evaluations which are whether:

- The contract contains an identified asset, which is either explicitly identified in the contract or implicitly specified by being identified at the time the asset is made available to the Federation;
- The Federation has the right to obtain substantially all of the economic benefits from use of the identified asset throughout the period of use, considering its rights within the defined scope of the contract:
- The Federation has the right to direct the use of the identified asset throughout the period of use.
- The Federation assess whether it has the right to direct 'how and for what purpose' the asset is used throughout the period of use

NOTES TO THE FINANCIAL STATEMENTS (CONTINUED) FOR THE YEAR ENDED 31 DECEMBER 2024

Note 1 Summary of significant accounting policies (Continued)

1.9 Leases (Continued)

Measurement and recognition of leases as a lessee

At lease commencement date, the Federation recognises a right-of-use asset and a lease liability on the balance sheet. The right-of-use asset is measured at cost, which is made up of the initial measurement of the lease liability, any initial direct costs incurred by the Federation, an estimate of any costs to dismantle and remove the asset at the end of the lease, and any lease payments made in advance of the lease commencement date (net of any incentives received).

The Federation depreciates the right-of-use assets on a straight-line basis from the lease commencement date to the earlier of the end of the useful life of the right-of-use asset or the end of the lease term. The Federation also assesses the right-of-use asset for impairment when such indicators exist. At the commencement date, the Federation measures the lease liability at the present value of the lease payments unpaid at that date, discounted using the interest rate implicit in the lease if that rate is readily available or the Federation's incremental borrowing rate.

Lease payments included in the measurement of the lease liability are made up of fixed payments (including in substance fixed), variable payments based on an index or rate, amounts expected to be payable under a residual value guarantee and payments arising from options reasonably certain to be exercised.

Subsequent to initial measurement, the liability will be reduced for payments made and increased for interest. It is remeasured to reflect any reassessment or modification, or if there are changes in insubstance fixed payments. When the lease liability is remeasured, the corresponding adjustment is reflected in the right-of-use asset, or profit and loss if the right-of-use asset is already reduced to zero.

The Federation has elected to account for short-term leases and leases of low-value assets using the practical expedients. Instead of recognising a right-of-use asset and lease liability, the payments in relation to these are recognised as an expense in profit or loss on a straight-line basis over the lease term. On the statement of financial position, right-of-use assets have been included in property, plant and equipment and lease liabilities have been included in trade and other payables.

AUSTRALIAN SALARIED MEDICAL OFFICERS FEDERATION NOTES TO THE FINANCIAL STATEMENTS (CONTINUED) FOR THE YEAR ENDED 31 DECEMBER 2024

Note 1 Summary of significant accounting policies (Continued)

1.10 Financial instruments

Financial assets and financial liabilities are recognised when the Federation becomes a party to the contractual provisions of the instrument.

1.11 Financial assets

Initial Recognition and Measurement

Financial assets are classified, at initial recognition, and subsequently measured at amortised cost, fair value through other comprehensive income (OCI), or fair value through profit or loss.

The classification of financial assets at initial recognition depends on the financial asset's contractual cash flow characteristics and the Federation's business model for managing them. With the exception of trade receivables that do not contain a significant financing component, the Federation initially measures a financial asset at its fair value plus, in the case of a financial asset not at fair value through profit or loss, transaction costs.

In order for a financial asset to be classified and measured at amortised cost or fair value through OCI, it needs to give rise to cash flows that are 'solely payments of principal and interest' (SPPI) on the principal amount outstanding. This assessment is referred to as the SPPI test and is performed at an instrument level.

The Federation's business model for managing financial assets refers to how it manages its financial assets in order to generate cash flows. The business model determines whether cash flows will result from collecting contractual cash flows, selling the financial assets, or both.

Purchases or sales of financial assets that require delivery of assets within a time frame established by regulation or convention in the market place (regular way trades) are recognised on the trade date, i.e., the date that the Federation commits to purchase or sell the asset.

NOTES TO THE FINANCIAL STATEMENTS (CONTINUED) FOR THE YEAR ENDED 31 DECEMBER 2024

Note 1 Summary of significant accounting policies (Continued)

1.11 Financial assets (Continued)

Subsequent measurement

For purposes of subsequent measurement, financial assets are classified in five categories:

- · (Other) financial assets at amortised cost
- (Other) financial assets at fair value through other comprehensive income
- Investments in equity instruments designated at fair value through other comprehensive income
- (Other) financial assets at fair value through profit or loss
- (Other) financial assets designated at fair value through profit or loss.

Financial assets at amortised cost

The reporting unit measures financial assets at amortised cost if both of the following conditions are met:

- The financial asset is held within a business model with the objective to hold financial assets in order to collect contractual cash flows and
- The contractual terms of the financial asset give rise on specified dates to cash flows that are solely payments of principal and interest on the principal amount outstanding

Financial assets at amortised cost are subsequently measured using the effective interest (EIR) method and are subject to impairment. Gains and losses are recognised in profit or loss when the asset is derecognised, modified or impaired.

The Federation's financial assets at amortised cost includes trade receivables and loans to related parties.

Financial assets at fair value through profit or loss (including designated)

Financial assets at fair value through profit or loss include financial assets held for trading, financial assets designated upon initial recognition at fair value through profit or loss, or financial assets mandatorily required to be measured at fair value. Financial assets are classified as held for trading if they are acquired for the purpose of selling or repurchasing in the near term. Derivatives, including separated embedded derivatives, are also classified as held for trading unless they are designated as effective hedging instruments. Financial assets with cash flows that are not solely payments of principal and interest are classified and measured at fair value through profit or loss, irrespective of the business model. Notwithstanding the criteria for debt instruments to be classified at amortised cost or at fair value through OCI, as described above, debt instruments may be designated at fair value through profit or loss on initial recognition if doing so eliminates, or significantly reduces, an accounting mismatch.

Financial assets at fair value through profit or loss are carried in the statement of financial position at fair value with net changes in fair value recognised in profit or loss.

NOTES TO THE FINANCIAL STATEMENTS (CONTINUED) FOR THE YEAR ENDED 31 DECEMBER 2024

Note 1 Summary of significant accounting policies (Continued)

1.11 Financial assets (Continued)

Derecognition

A financial asset is derecognised when:

- The rights to receive cash flows from the asset have expired or
- The Federation has transferred its rights to receive cash flows from the asset or has assumed an obligation to pay the received cash flows in full without material delay to a third party under a 'pass-through' arrangement; and either:
 - a) the Federation has transferred substantially all the risks and rewards of the asset, or
 - b) the Federation has neither transferred nor retained substantially all the risks and rewards of the asset, but has transferred control of the asset.

When the Federation has transferred its rights to receive cash flows from an asset or has entered into a pass-through arrangement, it evaluates if, and to what extent, it has retained the risks and rewards of ownership.

When it has neither transferred nor retained substantially all of the risks and rewards of the asset, nor transferred control of the asset, the Federation continues to recognise the transferred asset to the extent of its continuing involvement together with associated liability.

Offsetting

Financial assets and financial liabilities are offset and the net amount is reported in the statement of financial position if there is a currently enforceable legal right to offset the recognised amounts and there is an intention to settle on a net basis, to realise the assets and settle the liabilities simultaneously.

Impairment

Expected credit losses

Receivables for goods and services, which have 30-day terms, are recognised at the nominal amounts due less any loss allowance due to expected credit losses at each reporting date. A provision matrix that is based on historical credit loss experience, adjusted for forward-looking factors specific to the debtors and the economic environment has been established.

NOTES TO THE FINANCIAL STATEMENTS (CONTINUED) FOR THE YEAR ENDED 31 DECEMBER 2024

Note 1 Summary of significant accounting policies (Continued)

1.11 Financial assets (Continued)

(i) Trade receivables

For trade receivables that do not have a significant financing component, the Federation applies a simplified approach in calculating expected credit losses (ECLs) which requires lifetime expected credit losses to be recognised from initial recognition of the receivables.

Therefore, the Federation does not track changes in credit risk, but instead recognises a loss allowance based on lifetime ECLs at each reporting date. The Federation has established a provision matrix that is based on its historical credit loss experience, adjusted for forward-looking factors specific to the debtors and the economic environment

(ii) Debt instruments other than trade receivables

For all debt instruments other than trade receivables and debt instruments not held at fair value through profit or loss, the Federation recognises an allowance for expected credit losses using the general approach. ECLs are based on the difference between the contractual cash flows due in accordance with the contract and all the cash flows that the Federation expects to receive, discounted at an approximation of the original effective interest rate.

ECLs are recognised in two stages:

- Where there has not been a significant increase in credit risk since initial recognition, ECLs
 are provided for credit losses from possible default events within the next 12-months (a 12month ECL).
- Where there has been a significant increase in credit risk since initial recognition, a loss allowance is required for credit losses expected over the remaining life of the debt, irrespective of the timing of the default (a lifetime ECL).

The Federation considers a financial asset in default when contractual payments are 60 days past due. However, in certain cases, the Federation may also consider a financial asset to be in default when internal or external information indicates that the Federation is unlikely to receive the outstanding contractual amounts in full. A financial asset is written off when there is no reasonable expectation of recovering the contractual cash flows.

AUSTRALIAN SALARIED MEDICAL OFFICERS FEDERATION NOTES TO THE FINANCIAL STATEMENTS (CONTINUED) FOR THE YEAR ENDED 31 DECEMBER 2024

Note 1 Summary of significant accounting policies (Continued)

1.12 Financial liabilities

Financial liabilities are classified at initial recognition, at amortised cost unless or at fair value through profit or loss. All financial liabilities are recognised initially at fair value and, in the case of financial liabilities at amortised cost, net of directly attributable transaction costs.

Subsequent Measurement

Financial liabilities at fair value through profit or loss (including designated)

Financial liabilities at fair value through profit or loss include financial liabilities held for trading and financial liabilities designated upon initial recognition as at fair value through profit or loss.

Gains or losses on liabilities held for trading are recognised in profit or loss.

Financial liabilities designated upon initial recognition at fair value through profit or loss are designated at the initial date of recognition, and only if the criteria in AASB 9 are satisfied.

Financial liabilities at amortised cost

After initial recognition, trade payables and interest-bearing loans and borrowings are subsequently measured at amortised cost using the EIR method. Gains and losses are recognised in profit or loss when the liabilities are derecognised as well as through the EIR amortisation process.

Amortised cost is calculated by taking into account any discount or premium on acquisition and fees or costs that are an integral part of the EIR. The EIR amortisation is included as finance costs in profit or loss.

Derecognition

A financial liability is derecognised when the obligation under the liability is discharged or cancelled or expires. When an existing financial liability is replaced by another from the same lender on substantially different terms, or the terms of an existing liability are substantially modified, such an exchange or modification is treated as the derecognition of the original liability and the recognition of a new liability. The difference in the respective carrying amounts is recognised in profit or loss.

1.13 Contingent liabilities and contingent assets

Contingent liabilities and contingent assets are not recognised in the Statement of Financial Position but are reported in the relevant notes. They may arise from uncertainty as to the existence of a liability or asset or represent an existing liability or asset in respect of which the amount cannot be reliably measured. Contingent assets are disclosed when settlement is probable but not virtually certain, and contingent liabilities are disclosed when settlement is greater than remote.

AUSTRALIAN SALARIED MEDICAL OFFICERS FEDERATION NOTES TO THE FINANCIAL STATEMENTS (CONTINUED) FOR THE YEAR ENDED 31 DECEMBER 2024

Note 1 Summary of significant accounting policies (Continued)

1.14 Liabilities relating to contracts with customers

Contract liabilities

A contract liability is recognised if a payment is received or a payment is due (whichever is earlier) from a customer before the Federation transfers the related goods or services. Contract liabilities include deferred income. Contract liabilities are recognised as revenue when the Federation performs under the contract (i.e., transfers control of the related goods or services to the customer).

Refund liabilities

A refund liability is recognised for the obligation to refund some or all of the consideration received (or receivable) from a customer. The Federation refund liabilities arise from customers' right of return. The liability is measured at the amount the Federation ultimately expects it will have to return to the customer. The Federation updates its estimates of refund liabilities (and the corresponding change in the transaction price) at the end of each reporting period.

1.15 Impairment of assets

At the end of each reporting period, the Federation assesses whether there is any indication that an asset may be impaired. The assessment will include considering external sources of information and internal sources of information, including dividends received from subsidiaries, associates or joint ventures deemed to be out of pre-acquisition profits. If such an indication exists, an impairment test is carried out on the asset by comparing the recoverable amount of the asset, being the higher of the asset's fair value less costs of disposal and value in use, to the asset's carrying amount. Any excess of the asset's carrying amount over its recoverable amount is recognised immediately in profit or loss, unless the asset is carried at a revalued amount in accordance with another Standard (e.g. in accordance with the revaluation model in AASB 116: Property, Plant and Equipment). Any impairment loss of a revalued asset is treated as a revaluation decrease in accordance with that other Standard.

Where it is not possible to estimate the recoverable amount of an individual asset, the Federation estimates the recoverable amount of the cash-generating unit to which the asset belongs.

Impairment testing is performed annually for goodwill, intangible assets with indefinite lives and intangible assets not yet available for use.

When an impairment loss subsequently reverses, the carrying amount of the asset (or cash-generating unit) is increased to the revised estimate of its recoverable amount, but so that the increased carrying amount does not exceed the carrying amount that would have been determined had no impairment loss been recognised for the asset (or cash-generating unit) in prior years. A reversal of an impairment loss is recognised immediately in profit or loss, unless the relevant asset is carried at a revalued amount, in which case the reversal of the impairment loss is treated as a revaluation increase.

NOTES TO THE FINANCIAL STATEMENTS (CONTINUED) FOR THE YEAR ENDED 31 DECEMBER 2024

Note 1 Summary of significant accounting policies (Continued)

1.16 Taxation

The Federation is exempt from income tax under section 50.1 of the *Income Tax Assessment Act* 1997 however still has obligation for Fringe Benefits Tax (FBT) and the Goods and Services Tax (GST).

Revenues, expenses and assets are recognised net of GST except:

- where the amount of GST incurred is not recoverable from the Australian Taxation Office; and
- for receivables and payables.

The net amount of GST recoverable from, or payable to, the taxation authority is included as part of receivables or payables.

Cash flows are included in the statement of cash flows on a gross basis. The GST component of cash flows arising from investing and financing activities which is recoverable from, or payable to, the Australian Taxation Office is classified within operating cash flows.

1.17 Fair value measurement

The Federation measures financial instruments, such as, financial asset as at fair value through the profit and loss, available for sale financial assets, and non-financial assets such as land and buildings and investment properties, at fair value at each balance sheet date. Also, fair values of financial instruments measured at amortised cost are disclosed in Note 14.

Fair value is the price that would be received to sell an asset or paid to transfer a liability in an orderly transaction between market participants at the measurement date. The fair value measurement is based on the presumption that the transaction to sell the asset or transfer the liability takes place either:

- In the principal market for the asset or liability, or
- . In the absence of a principal market, in the most advantageous market for the asset or liability

NOTES TO THE FINANCIAL STATEMENTS (CONTINUED) FOR THE YEAR ENDED 31 DECEMBER 2024

Note 1 Summary of significant accounting policies (Continued)

1.17 Fair value measurement (Continued)

The principal or the most advantageous market must be accessible by the Federation. The fair value of an asset or a liability is measured using the assumptions that market participants would use when pricing the asset or liability, assuming that market participants act in their economic best interest.

A fair value measurement of a non-financial asset takes into account a market participant's ability to generate economic benefits by using the asset in its highest and best use or by selling it to another market participant that would use the asset in its highest and best use.

The Federation uses valuation techniques that are appropriate in the circumstances and for which sufficient data are available to measure fair value, maximising the use of relevant observable inputs and minimising the use of unobservable inputs.

All assets and liabilities for which fair value is measured or disclosed in the financial statements are categorised within the fair value hierarchy, described as follows, based on the lowest level input that is significant to the fair value measurement as a whole:

- Level 1—Quoted (unadjusted) market prices in active markets for identical assets or liabilities
- Level 2—Valuation techniques for which the lowest level input that is significant to the fair value measurement is directly or indirectly observable
- Level 3—Valuation techniques for which the lowest level input that is significant to the fair value measurement is unobservable

For assets and liabilities that are recognised in the financial statements on a recurring basis, the Federation determines whether transfers have occurred between Levels in the hierarchy by reassessing categorisation (based on the lowest level input that is significant to the fair value measurement as a whole) at the end of each reporting period.

External valuers are involved for valuation of significant assets, such as land and buildings and investment properties. Selection criteria include market knowledge, reputation, independence and whether professional standards are maintained. For the purpose of fair value disclosures, the Federation has determined classes of assets and liabilities on the basis of the nature, characteristics and risks of the asset or liability and the level of the fair value hierarchy.

NOTES TO THE FINANCIAL STATEMENTS (CONTINUED) FOR THE YEAR ENDED 31 DECEMBER 2024

Note 2 Events after the reporting period

There were no events that occurred after 31 December 2024, and /or prior to the signing of the financial statements, that would affect the ongoing structure and financial activities of the Federation.

2024	2023
\$	\$

Note 3 Revenue and income

Disaggregation of revenue from contracts with customers

A disaggregation of the Federation's revenue by type of arrangements is provided on the face of the Statement of comprehensive income. The table below also sets out a disaggregation of revenue by type of customer.

Type of customer		
Other reporting units	276,295	249,638
Other customers	356,306	327,121
Total revenue from contracts with customers	632,601	576,759
Note 3A: Capitation fees		
ASMOF – NSW Branch	179,350	151,990
ASMOF – ACT Branch	10,062	11,700
ASMOF – SA Branch	84,649	84,434
ASMOF – Qld Branch	2,234	1,514
AMA Conjoint agreement		
QLD	94,625	89,069
VIC	174,086	159,319
TAS	17,539	13,567
NT	12,201	11,099
WA	57,855	54,067
Total capitation fees	632,601	576,759
-		
Note 3B: Interest income		
Interest on deposits	98,448	53,023
Total interest income	98,448	53,023
Note 3C: Other income		
Wage cost reimbursed from Australian Salaried Medical Officers Federation Queensland, Industrial Organisation of Employees	300,530	267,007
Wage cost reimbursed from ASMOF – ACT Branch	165,540	143,283
Total other income	467,070	410,290

NOTES TO THE FINANCIAL STATEMENTS (CONTINUED) FOR THE YEAR ENDED 31 DECEMBER 2024

Note 4 Expenses Note 4A: Employee expenses Employees other than office holders: Wages and salaries 533,803 405,251 Superannuation 64,514 44,183 Leave and other entitlements 71,486 34,888 Subtotal employee expenses employees other than office holders 669,803 484,322 Add: Payroll related expense paid to ASMOF – NSW (for use of holders 60,425 214,725 ASMOF – NSW staff) 60,425 214,725 Total employee expenses 730,228 699,047 Note 4B: Affiliation fees 47,305 30,015 Australian Council of Trade Unions 47,305 30,015 Total affiliation fees 47,305 30,015 Note 4C: Administration expenses 4,658 4,483 Insurance 10,677 7,246 Conference/ meeting expenses 11,590 10,996 Industrial services expense – AMA Ltd 40,748 39,638 Information technology expenses 10,513 826 Travel expenses 15,626 144,778			2024	2023
Note 4A: Employee expenses Say			\$	\$
Employees other than office holders: Wages and salaries 533,803 405,251 Superannuation 64,514 44,183 Leave and other entitlements 71,486 34,888 Subtotal employee expenses employees other than office holders 669,803 484,322 Add: Payroll related expense paid to ASMOF – NSW (for use of ASMOF – NSW staff) 60,425 214,725 Add: Payroll related expenses paid to ASMOF – NSW (for use of ASMOF – NSW staff) 70tal employee expenses 730,228 699,047 Note 4B: Affiliation fees 47,305 30,015 Total affiliation fees 47,305 30,015 Note 4C: Administration expenses 4,688 4,483 Insurance 10,677 7,246 Occupancy expenses 11,590 10,996 Industrial services expense – AMA Ltd 40,748 39,638 Information technology expenses 11,590 25,781 Administration expenses 14,620 25,781 Administration service expense – ASMOF – NSW 58,820 55,808 Total administration expenses 151,626 144,778 Note 4D: Legal costs 151,626 144,778 Note 4D: Legal costs 7,489 19,595 Total legal costs 7,489 49,372 Note 4E: Grants or donations 5,000 10,000 Total grants or donations 5,000 10,000 Omputer equipment and software 21,211 5,303 Office Equipment 7,00 17,500	Note 4	Expenses		
Wages and salaries 533,803 405,251 Superannuation 64,514 44,183 Leave and other entitlements 71,486 34,888 Subtotal employee expenses employees other than office holders 669,803 484,322 Add: Payroll related expense paid to ASMOF – NSW (for use of ASMOF -NSW staff) 60,425 214,725 ASMOF -NSW staff) 730,228 699,047 Note 4B: Affiliation fees 47,305 30,015 Australian Council of Trade Unions 47,305 30,015 Total affiliation fees 47,305 30,015 Note 4C: Administration expenses 4,658 4,483 Insurance 10,677 7,246 Occupancy expenses 11,590 10,996 Industrial services expense – AMA Ltd 40,748 39,638 Information technology expenses 10,513 826 Travel expenses 14,620 25,781 Administration expenses 15,826 144,778 Note 4D: Legal costs 11,590 19,095 Total administration expenses 7,489 19,595	Note 4A:	Employee expenses		
Superannuation 64,514 44,183 Leave and other entitlements 71,486 34,888 Subtotal employee expenses employees other than office holders 669,803 484,322 Add: Payroll related expense paid to ASMOF – NSW (for use of ASMOF -NSW staff) 60,425 214,725 Total employee expenses 730,228 699,047 Note 4B: Affiliation fees 47,305 30,015 Australian Council of Trade Unions 47,305 30,015 Total affiliation fees 4,658 4,483 Note 4C: Administration expenses 4,658 4,483 Insurance 10,677 7,246 Occupancy expenses 11,590 10,996 Industrial services expense – AMA Ltd 40,748 39,638 Information technology expenses 10,513 826 Travel expenses 14,620 25,781 Administration expenses 15,826 144,778 Note 4D: Legal costs 151,626 144,778 Total administration expenses 7,489 19,595 Total legal costs 7,489 49,372	Employee	es other than office holders:		
Leave and other entitlements 71,486 34,888 Subtotal employee expenses employees other than office holders 669,803 484,322 Add: Payroll related expense paid to ASMOF – NSW (for use of ASMOF – NSW staff) 60,425 214,725 Total employee expenses 730,228 699,047 Note 4B: Affiliation fees 47,305 30,015 Australian Council of Trade Unions 47,305 30,015 Total affiliation fees 47,305 30,015 Note 4C: Administration expenses 4,658 4,483 Insurance 10,677 7,246 Occupancy expenses 11,590 10,996 Industrial services expense – AMA Ltd 40,748 39,638 Information technology expenses 10,513 826 Travel expenses 14,620 25,781 Administration service expense – ASMOF – NSW 58,820 55,808 Total administration expenses 151,626 144,778 Note 4D: Legal costs 1 2 29,777 Other legal matters 7,489 19,595 Total paid that exceeded \$1,000	Wages	and salaries	533,803	405,251
Subtotal employee expenses employees other than office holders 669,803 484,322 Add: Payroll related expense paid to ASMOF – NSW (for use of ASMOF -NSW staff) 60,425 214,725 Total employee expenses 730,228 699,047 Note 4B: Affiliation fees 47,305 30,015 Australian Council of Trade Unions 47,305 30,015 Total affiliation fees 47,305 30,015 Note 4C: Administration expenses 4,658 4,483 Insurance 10,677 7,246 Occupancy expenses 11,590 10,996 Industrial services expense – AMA Ltd 40,748 39,638 Information technology expenses 10,513 826 Travel expenses 11,590 15,808 Administration service expense – ASMOF – NSW 58,820 55,808 Total administration expenses 151,626 144,778 Note 4D: Legal costs 151,626 144,778 Note 4D: Legal matters 7,489 19,595 Total legal costs 7,489 49,372 Note 4E: Grants or donations 5,000	Supera	annuation	64,514	44,183
Add: Payroll related expense paid to ASMOF – NSW (for use of ASMOF – NSW staff) 60,425 214,725 Total employee expenses 730,228 699,047 Note 4B: Affiliation fees 47,305 30,015 Australian Council of Trade Unions 47,305 30,015 Total affiliation fees 47,305 30,015 Note 4C: Administration expenses 4,658 4,483 Insurance 10,677 7,246 Occupancy expenses 11,590 10,996 Industrial services expense – AMA Ltd 40,748 39,638 Information technology expenses 10,513 826 Travel expenses 14,620 25,781 Administration service expense – ASMOF – NSW 58,820 55,808 Total administration expenses 151,626 144,778 Note 4D: Legal costs 29,777 Other legal matters 7,489 19,595 Total legal costs 7,489 49,372 Note 4E: Grants or donations 5,000 10,000 Total paid that exceeded \$1,000 5,000 10,000 Total gra	Leave	and other entitlements	71,486	34,888
Note 4B: Affiliation fees		employee expenses employees other than office	669,803	484,322
Note 4B: Affiliation fees 47,305 30,015 Total affiliation fees 47,305 30,015 Note 4C: Administration expenses 4658 4,83 Conference/ meeting expenses 4,658 4,83 Insurance 10,677 7,246 Occupancy expenses 11,590 10,996 Industrial services expense – AMA Ltd 40,748 39,638 Information technology expenses 10,513 826 Travel expenses 14,620 25,781 Administration service expense – ASMOF – NSW 58,820 55,808 Total administration expenses 151,626 144,778 Note 4D: Legal costs 1 1 1 Litigation - 29,777 Other legal matters 7,489 19,595 Total legal costs 7,489 19,595 Total paid that exceeded \$1,000 5,000 10,000 Total grants or donations 5,000 10,000 Note 4F: Depreciation 21,211 5,303 Computer equipment and software 21,211 <	-		60,425	214,725
Australian Council of Trade Unions 47,305 30,015 Total affiliation fees 47,305 30,015 Note 4C: Administration expenses 4,658 4,483 Insurance 10,677 7,246 Occupancy expenses 11,590 10,996 Industrial services expense – AMA Ltd 40,748 39,638 Information technology expenses 10,513 826 Travel expenses 14,620 25,781 Administration service expense – ASMOF – NSW 58,820 55,808 Total administration expenses 151,626 144,778 Note 4D: Legal costs 29,777 Other legal matters 7,489 19,595 Total legal costs 7,489 49,372 Note 4E: Grants or donations 5,000 10,000 Total paid that exceeded \$1,000 5,000 10,000 Total grants or donations 5,000 10,000 Note 4F: Depreciation 21,211 5,303 Office Equipment 700 175	Total em	ployee expenses	730,228	699,047
Note 4C: Administration expenses 4,658 4,483 Conference/ meeting expenses 10,677 7,246 Occupancy expenses 11,590 10,996 Industrial services expense – AMA Ltd 40,748 39,638 Information technology expenses 10,513 826 Travel expenses 14,620 25,781 Administration service expense – ASMOF – NSW 58,820 55,808 Total administration expenses 151,626 144,778 Note 4D: Legal costs 29,777 Other legal matters 7,489 19,595 Total legal costs 7,489 49,372 Note 4E: Grants or donations 5,000 10,000 Total paid that exceeded \$1,000 5,000 10,000 Total grants or donations 5,000 10,000 Note 4F: Depreciation 20,000 10,000 Computer equipment and software 21,211 5,303 Office Equipment 700 175	Note 4B:	Affiliation fees		
Note 4C: Administration expenses Conference/ meeting expenses 4,658 4,483 Insurance 10,677 7,246 Occupancy expenses 11,590 10,996 Industrial services expense – AMA Ltd 40,748 39,638 Information technology expenses 10,513 826 Travel expenses 14,620 25,781 Administration service expense – ASMOF – NSW 58,820 55,808 Total administration expenses 151,626 144,778 Note 4D: Legal costs Litigation - 29,777 Other legal matters 7,489 19,595 Total legal costs 7,489 49,372 Note 4E: Grants or donations Grants: - - Total paid that exceeded \$1,000 5,000 10,000 Total grants or donations 5,000 10,000 Note 4F: Depreciation - 21,211 5,303 Office Equipment 700 175	Australian	Council of Trade Unions	47,305	30,015
Conference/ meeting expenses 4,658 4,483 Insurance 10,677 7,246 Occupancy expenses 11,590 10,996 Industrial services expense – AMA Ltd 40,748 39,638 Information technology expenses 10,513 826 Travel expenses 14,620 25,781 Administration service expense – ASMOF – NSW 58,820 55,808 Total administration expenses 151,626 144,778 Note 4D: Legal costs 29,777 Other legal matters 7,489 19,595 Total legal costs 7,489 49,372 Note 4E: Grants or donations 5,000 10,000 Total paid that exceeded \$1,000 5,000 10,000 Total grants or donations 5,000 10,000 Note 4F: Depreciation 21,211 5,303 Computer equipment and software 21,211 5,303 Office Equipment 700 175	Total affil	iation fees	47,305	30,015
Conference/ meeting expenses 4,658 4,483 Insurance 10,677 7,246 Occupancy expenses 11,590 10,996 Industrial services expense – AMA Ltd 40,748 39,638 Information technology expenses 10,513 826 Travel expenses 14,620 25,781 Administration service expense – ASMOF – NSW 58,820 55,808 Total administration expenses 151,626 144,778 Note 4D: Legal costs 29,777 Other legal matters 7,489 19,595 Total legal costs 7,489 49,372 Note 4E: Grants or donations 5,000 10,000 Total paid that exceeded \$1,000 5,000 10,000 Total grants or donations 5,000 10,000 Note 4F: Depreciation 21,211 5,303 Computer equipment and software 21,211 5,303 Office Equipment 700 175	Note 4C:	Administration expenses		
Insurance 10,677 7,246 Occupancy expenses 11,590 10,996 Industrial services expense – AMA Ltd 40,748 39,638 Information technology expenses 10,513 826 Travel expenses 14,620 25,781 Administration service expense – ASMOF – NSW 58,820 55,808 Total administration expenses 151,626 144,778 Note 4D: Legal costs 29,777 Other legal matters 7,489 19,595 Total legal costs 7,489 49,372 Note 4E: Grants or donations 5,000 10,000 Total paid that exceeded \$1,000 5,000 10,000 Total grants or donations 5,000 10,000 Note 4F: Depreciation 21,211 5,303 Computer equipment and software 21,211 5,303 Office Equipment 700 175		-	4.658	4 483
Occupancy expenses 11,590 10,996 Industrial services expense – AMA Ltd 40,748 39,638 Information technology expenses 10,513 826 Travel expenses 14,620 25,781 Administration service expense – ASMOF – NSW 58,820 55,808 Total administration expenses 151,626 144,778 Note 4D: Legal costs - 29,777 Other legal matters 7,489 19,595 Total legal costs 7,489 49,372 Note 4E: Grants or donations 5,000 10,000 Total paid that exceeded \$1,000 5,000 10,000 Total grants or donations 5,000 10,000 Note 4F: Depreciation 21,211 5,303 Computer equipment and software 21,211 5,303 Office Equipment 700 175	_		•	
Industrial services expense – AMA Ltd 40,748 39,638 Information technology expenses 10,513 826 Travel expenses 14,620 25,781 Administration service expense – ASMOF – NSW 58,820 55,808 Total administration expenses 151,626 144,778 Note 4D: Legal costs - 29,777 Cother legal matters 7,489 19,595 Total legal costs 7,489 49,372 Note 4E: Grants or donations Grants: - 5,000 10,000 Total paid that exceeded \$1,000 5,000 10,000 Total grants or donations 5,000 10,000 Note 4F: Depreciation - 21,211 5,303 Office Equipment 700 175			•	
Information technology expenses 10,513 826 Travel expenses 14,620 25,781 Administration service expense – ASMOF – NSW 58,820 55,808 Total administration expenses 151,626 144,778 Note 4D: Legal costs - 29,777 Litigation - 29,777 Other legal matters 7,489 19,595 Total legal costs 7,489 49,372 Note 4E: Grants or donations 5,000 10,000 Total paid that exceeded \$1,000 5,000 10,000 Total grants or donations 5,000 10,000 Note 4F: Depreciation 21,211 5,303 Computer equipment and software 21,211 5,303 Office Equipment 700 175	•			
Travel expenses 14,620 25,781 Administration service expense – ASMOF – NSW 58,820 55,808 Total administration expenses 151,626 144,778 Note 4D: Legal costs - 29,777 Other legal matters 7,489 19,595 Total legal costs 7,489 49,372 Note 4E: Grants or donations - 5,000 10,000 Total paid that exceeded \$1,000 5,000 10,000 Total grants or donations 5,000 10,000 Note 4F: Depreciation - 21,211 5,303 Office Equipment 700 175		·	•	
Administration service expense – ASMOF – NSW 58,820 55,808 Total administration expenses 151,626 144,778 Note 4D: Legal costs Uitigation - 29,777 Other legal matters 7,489 19,595 Total legal costs 7,489 49,372 Note 4E: Grants or donations 5,000 10,000 Total paid that exceeded \$1,000 5,000 10,000 Total grants or donations 5,000 10,000 Note 4F: Depreciation 20,000 10,000 Computer equipment and software 21,211 5,303 Office Equipment 700 175			•	
Note 4D: Legal costs 151,626 144,778 Litigation - 29,777 Other legal matters 7,489 19,595 Total legal costs 7,489 49,372 Note 4E: Grants or donations Sants: 5,000 10,000 Total paid that exceeded \$1,000 5,000 10,000 Total grants or donations 5,000 10,000 Note 4F: Depreciation 21,211 5,303 Computer equipment and software 21,211 5,303 Office Equipment 700 175	•		•	
Litigation - 29,777 Other legal matters 7,489 19,595 Total legal costs 7,489 49,372 Note 4E: Grants or donations Grants: 5,000 10,000 Total paid that exceeded \$1,000 5,000 10,000 Total grants or donations 5,000 10,000 Note 4F: Depreciation 21,211 5,303 Office Equipment 700 175			151,626	144,778
Litigation - 29,777 Other legal matters 7,489 19,595 Total legal costs 7,489 49,372 Note 4E: Grants or donations Grants: - 5,000 10,000 Total paid that exceeded \$1,000 5,000 10,000 Total grants or donations 5,000 10,000 Note 4F: Depreciation Computer equipment and software 21,211 5,303 Office Equipment 700 175	Note 4D:	I enal costs		
Other legal matters 7,489 19,595 Total legal costs 7,489 49,372 Note 4E: Grants or donations 3,000 10,000 Grants: 5,000 10,000 Total paid that exceeded \$1,000 5,000 10,000 Total grants or donations 5,000 10,000 Note 4F: Depreciation 21,211 5,303 Office Equipment 700 175		-09 4. 000.0	-	29,777
Total legal costs 7,489 49,372 Note 4E: Grants or donations Grants: Total paid that exceeded \$1,000 5,000 10,000 Total grants or donations 5,000 10,000 Note 4F: Depreciation Computer equipment and software 21,211 5,303 Office Equipment 700 175	_	al matters	7,489	
Grants: 5,000 10,000 Total paid that exceeded \$1,000 5,000 10,000 Note 4F: Depreciation 21,211 5,303 Office Equipment 700 175	_		7,489	49,372
Total paid that exceeded \$1,000 5,000 10,000 Total grants or donations 5,000 10,000 Note 4F: Depreciation 21,211 5,303 Office Equipment 700 175		Grants or donations		
Total grants or donations5,00010,000Note 4F: DepreciationComputer equipment and software21,2115,303Office Equipment700175		aid that exceeded \$1,000	5,000	10,000
Computer equipment and software21,2115,303Office Equipment700175	-		•	
Computer equipment and software21,2115,303Office Equipment700175	Note 4F	Depreciation		
Office Equipment 700 175		-	21,211	5,303
• • • • • • • • • • • • • • • • • • • •	-	·		
	-	· ·	21,911	5,478

NOTES TO THE FINANCIAL STATEMENTS (CONTINUED) FOR THE YEAR ENDED 31 DECEMBER 2024

Note 5 Current Assets \$ Note 5A: Cash and cash equivalents 369,472 470,624 Cash at bank 369,472 1,500,000 Total cash and cash equivalents 1,792,973 1,500,000 Total cash and cash equivalents 2,162,445 1,970,624 Note 5B: Trade and other receivables 8 Related party receivables: 3 Australian Salaried Medical Officers Federation, Industrial Organisation of Employees (ASMOF Qld) - 11,226 Sub-total – related party receivables - 11,226 Other receivables: - 11,003 5,257 Total other receivables (net) 11,003 5,257 Total trade and other receivables (net) 11,003 16,483 Note 5C: Other current assets 51,550 - Prepayments 8,132 8,133 Total other current assets 59,682 8,133			2024	2023
Note 5A: Cash and cash equivalents Cash at bank 369,472 470,624 Term deposits 1,792,973 1,500,000 Total cash and cash equivalents 2,162,445 1,970,624 Note 5B: Trade and other receivables Related party receivables: Australian Salaried Medical Officers Federation, Industrial Organisation of Employees (ASMOF QId) - 11,226 Sub-total – related party receivables - 11,226 Other receivables: GST receivable (net) 11,003 5,257 Total other receivables (net) 11,003 5,257 Total trade and other receivables (net) 11,003 16,483 Note 5C: Other current assets Accrued Income 51,550 - Prepayments 8,132 8,133			\$	\$
Cash at bank 369,472 470,624 Term deposits 1,792,973 1,500,000 Total cash and cash equivalents 2,162,445 1,970,624 Note 5B: Trade and other receivables Related party receivables: Australian Salaried Medical Officers Federation, Industrial Organisation of Employees (ASMOF Qld) - 11,226 Sub-total – related party receivables - 11,226 Other receivables: - 11,003 5,257 Total other receivables 11,003 5,257 Total trade and other receivables (net) 11,003 16,483 Note 5C: Other current assets Accrued Income 51,550 - Prepayments 8,132 8,133	Note 5	Current Assets		
Term deposits 1,792,973 1,500,000 Total cash and cash equivalents 2,162,445 1,970,624 Note 5B: Trade and other receivables Related party receivables: Australian Salaried Medical Officers Federation, Industrial Organisation of Employees (ASMOF Qld) - 11,226 Sub-total – related party receivables - 11,226 Other receivables: - 11,003 5,257 Total other receivables 11,003 5,257 Total trade and other receivables (net) 11,003 16,483 Note 5C: Other current assets Accrued Income 51,550 - Prepayments 8,132 8,133	Note 5A:	Cash and cash equivalents		
Total cash and cash equivalents 2,162,445 1,970,624 Note 5B: Trade and other receivables Related party receivables: Australian Salaried Medical Officers Federation, Industrial Organisation of Employees (ASMOF Qld) - 11,226 Sub-total – related party receivables - 11,226 Other receivables: - 11,003 5,257 Total other receivables 11,003 5,257 Total trade and other receivables (net) 11,003 16,483 Note 5C: Other current assets Accrued Income 51,550 - Prepayments 8,132 8,133	Cash at bank		369,472	470,624
Note 5B: Trade and other receivables Related party receivables: Australian Salaried Medical Officers Federation, Industrial Organisation of Employees (ASMOF Qld) Sub-total – related party receivables Other receivables: GST receivable (net) Total other receivables 11,003 5,257 Total trade and other receivables (net) 11,003 16,483 Note 5C: Other current assets Accrued Income 51,550 - Prepayments 8,132 8,133	Term deposits		1,792,973	1,500,000
Related party receivables: Australian Salaried Medical Officers Federation, Industrial - 11,226 Organisation of Employees (ASMOF Qld) - 11,226 Sub-total – related party receivables - 11,226 Other receivables: GST receivable (net) 11,003 5,257 Total other receivables 11,003 5,257 Total trade and other receivables (net) 11,003 16,483 Note 5C: Other current assets Accrued Income 51,550 - Prepayments 8,132 8,133	Total cash and cash equivalents		2,162,445	1,970,624
Australian Salaried Medical Officers Federation, Industrial Organisation of Employees (ASMOF Qld) Sub-total – related party receivables Other receivables: GST receivable (net) Total other receivables Total trade and other receivables (net) Note 5C: Other current assets Accrued Income Prepayments - 11,226 - 11,22	Note 5B:	Trade and other receivables		
Organisation of Employees (ASMOF Qld) - 11,226 Sub-total – related party receivables - 11,226 Other receivables: - 11,003 5,257 Total other receivables 11,003 5,257 Total trade and other receivables (net) 11,003 16,483 Note 5C: Other current assets Accrued Income 51,550 - Prepayments 8,132 8,133	Related p	arty receivables:		
Other receivables: GST receivable (net) 11,003 5,257 Total other receivables 11,003 5,257 Total trade and other receivables (net) 11,003 16,483 Note 5C: Other current assets Accrued Income 51,550 - Prepayments 8,132 8,133			-	11,226
GST receivable (net) 11,003 5,257 Total other receivables 11,003 5,257 Total trade and other receivables (net) 11,003 16,483 Note 5C: Other current assets 4 4 51,550 - Prepayments 8,132 8,133	Sub-total – related party receivables		<u> </u>	11,226
Total other receivables11,0035,257Total trade and other receivables (net)11,00316,483Note 5C: Other current assets451,550-Prepayments8,1328,133	Other rece	eivables:		
Total trade and other receivables (net) 11,003 16,483 Note 5C: Other current assets Accrued Income 51,550 - Prepayments 8,132 8,133	GST receivable (net)		11,003	5,257
Note 5C: Other current assets Accrued Income 51,550 - Prepayments 8,132 8,133	Total other receivables		11,003	5,257
Accrued Income 51,550 - Prepayments 8,132 8,133	Total trade and other receivables (net)		11,003	16,483
Prepayments 8,132 8,133	Note 5C:	Other current assets		
	Accrued Income		51,550	-
Total other current assets 59,682 8,133	Prepayments		8,132	8,133
	Total other current assets		59,682	8,133

NOTES TO THE FINANCIAL STATEMENTS (CONTINUED) FOR THE YEAR ENDED 31 DECEMBER 2024

	2024	2023
	\$	\$
Note 6 Non-current Assets		
Note 6A: Computer equipment and software		
Membership database		
At Cost	73,350	73,350
accumulated depreciation	(36,229)	(15,018)
Total Computer Equipment and Software	37,121	58,332
Reconciliation of Opening and Closing Balances of Computer E	Equipment and Software	9
As at 1 January		
Gross book value	73,350	64,258
Accumulated depreciation and impairment	(15,018)	(9,714)
Net book value 1 January	58,332	54,544
Additions:		
By purchase	-	9,091
Depreciation/ amortisation expense	(04.044)	9,091
•	(21,211)	(5,303)
Disposals:	(21,211)	•
·	(21,211)	•
Disposals:	(21,211) - 37,121	(5,303)
Disposals: By sale	-	(5,303)
Disposals: By sale Net book value 31 December	-	(5,303) - 58,332
Disposals: By sale Net book value 31 December Net book value as of 31 December represented by:	- 37,121	•

NOTES TO THE FINANCIAL STATEMENTS (CONTINUED) FOR THE YEAR ENDED 31 DECEMBER 2024

	2024	2023
	\$	\$
Note 6 Non-current Assets		
Note 6B: Office equipment		
At Cost	2,100	2,100
accumulated depreciation	(875)	(175)
Total Computer Equipment and Software	1,225	1,925
	_	

Reconciliation of Opening and Closing Balances of Computer Equipment and Software

As at 1 January		
Gross book value	2,100	-
Accumulated depreciation and impairment	(175)	_
Net book value 1 January	1,925	-
Additions:		_
By purchase	-	2,100
Depreciation expense	(700)	(175)
Disposals:		
By sale	-	
Net book value 31 December	1,225	1,925
Net book value as of 31 December represented by:		
Gross book value	2,100	2,100
Accumulated depreciation and impairment	(875)	(175)
Net book value 31 December	1,225	1,925

NOTES TO THE FINANCIAL STATEMENTS (CONTINUED) FOR THE YEAR ENDED 31 DECEMBER 2024

	2024	2023
	\$	\$
Note 7 Current Liabilities		
Note 7A: Trade payables		
Trade creditors and accrued expenses	24,533	7,300
Total trade payables	24,533	7,300
Settlement is usually made within 30 days.		
Note 7B: Other payables		
PAYG payable	12,228	10,788
Income received in advance	13,416	-
Deposit held – ASMOF Qld	30,000	30,000
Total other payables	55,644	40,788
Total other payables are expected to be settled in:		
No more than 12 months	55,644	40,788
More than 12 months	-	-
Total other payables	55,644	40,788

	2024 \$	2023 \$
Note 8 Provisions	•	Ψ
Note 8A: Employee Provisions		
Employees other than office holders:		
Annual leave	80,400	97,900
Long service leave	14,533	31,970
Subtotal employee provisions—employees other than office holders	94,933	129,870
Total employee provisions	94,933	129,870
Current	80,400	97,900
Non-Current	14,533	31,970
Total employee provisions	94,933	129,870

NOTES TO THE FINANCIAL STATEMENTS (CONTINUED) FOR THE YEAR ENDED 31 DECEMBER 2024

		2024	2023
Note 9	Cash Flow	Þ	\$
Reconcilia	ash Flow Reconciliation tion of cash and cash equivalents as per Statem Cash Flow Statement:	ent of Financial	
Cash and c	cash equivalents as per:		
Cash flow s	tatement	2,162,445	1,970,624
Statement of	of financial position	2,162,445	1,970,624
Difference		<u> </u>	
Reconciliat activities:	tion of surplus to net cash from operating		
Surplus for	the year	218,827	85,845
Adjustmen	ts for non-cash items		
Depreciatio	n	21,911	5,478
Changes in	n assets/ liabilities		
(Increase)/	decrease in net receivables	11,226	32,350
(Increase)/	decrease in GST receivable	(5,746)	5
(Increase)/	decrease in other current assets	(51,549)	(4,006)
•	lecrease) in trade and other payables	32,089	3,180
•	lecrease) in provisions	(34,937)	19,213
Net cash u	sed in operating activities	191,821	142,065
	ash flow information s from other reporting units		
	NSW Branch	197,285	167,190
ASMOF - A		176,608	156,153
ASMOF - C		2,457	1,665
ASMOF - S		93,114	92,877
Total cash	inflows	469,464	417,885

Note: Cash flow information to/ from other reporting units disclosed include 10% GST on applicable transactions.

Note 9 Cash Flow (Continued)

Note 9C: Non-cash transactions

There have been no non-cash financing or investing activities during the year (2023: Nil)

	2024	2023
	\$	\$
Note 9D: Net debt reconciliation		
Cash and cash equivalents	2,162,445	1,970,624
Borrowings – repayable within one year	-	-
Borrowings – repayable after one year	-	-
Net debt	2,162,445	1,970,624

Note 9E: Reconciliation of movements of liabilities to cash flows arising from financing activities

	Other Assets	Liabilities from fina	ncing activities	
	Cash assets	Borrowings – due within 1 year	Borrowings – due after 1 year	Total
Net debt at 1 January 2023	1,839,750	-	-	1,839,750
Cash flows	130,874	-	-	130,874
Net debt at 31 December 2023	1,970,624	-	-	1,970,624
Cash flows	191,821	-	-	191,821
Net debt at 31 December 2024	2,162,445	-	-	2,162,445

AUSTRALIAN SALARIED MEDICAL OFFICERS FEDERATION NOTES TO THE FINANCIAL STATEMENTS (CONTINUED)

FOR THE YEAR ENDED 31 DECEMBER 2024

Note 10 Contingent Liabilities, Assets and Commitments

Note 10A: Commitments and Contingencies

Capital commitments

At 31 December 2024 the Federation did not have any capital commitments (2023: Nil).

Other contingent assets or liabilities (i.e. legal claims)

The Committee of Management of the Federation is not aware of any other contingent assets or liabilities at 31 December 2024.

Note 11 Related Party Disclosures

Note 11A: Related Party Transactions for the Reporting Period Holders of office and related reporting units

For financial reporting purposes, under the *Fair Work (Registered Organisations) Act 2009*, the Australian Salaried Medical Officers Federation of Australia is divided into the following separate reporting units (and deemed related parties):

ASMOF - Queensland Branch

ASMOF - NSW Branch

ASMOF – ACT Branch

ASMOF - VIC Branch

ASMOF- TAS Branch

ASMOF – SA Branch

ASMOF – NT Branch

ASMOF - WA Branch

NOTES TO THE FINANCIAL STATEMENTS (CONTINUED) FOR THE YEAR ENDED 31 DECEMBER 2024

Note 11 Related Party Disclosures (Continued)

Note 11A: Related Party Transactions for the Reporting Period Holders of office and related reporting units (Continued)

Other Related Parties

State Registered Unions

Australian Salaried Medical Officers Federation Queensland, Industrial Organisation of Employees (ASMOFQ) – a trade union registered under the *Industrial Relations Act 2016 (Qld)*.

Australian Salaried Medical Officers Federation – NSW (ASMOF NSW) – a trade union registered under the *Industrial Relations Act 1996 (NSW)*.

South Australia Salaried Medical Officers Association (SASMOA) – a trade union registered under the Fair Work Act 1994 (SA).

Tasmania Salaried Medical Practitioners' Society (TSMPS) – a trade union registered under the *Trades Unions Act 1889 (TAS)*.

ASMOFQ, ASMOF NSW, SASMOA and the TSMPS have committee of management members on both the state registered unions and the Federation.

Australian Medical Association Limited (and associated state bodies) (AMA)

The AMA is a peak association for doctors. Predominately the Federation's members are also joint members of the AMA (via the Conjoint Agreement) and both organisations work closely together to seek improved conditions for the medical profession.

The following table provides the total amount of transactions that have been entered into with related parties for the relevant year.

	2024	2023
	\$	\$
Revenue received from ASMOF NSW Branch includes the following:		
Capitation fees	179,350	151,990
Expenses paid to ASMOF NSW includes the following:		
Payroll reimbursement	60,425	214,725
Insurance reimbursement	10,677	11,252
IT expenses	9,201	11,191
Administration service fee	58,820	55,808
Occupancy costs	11,590	10,996
Other operating expenses	3,051	1,245

NOTES TO THE FINANCIAL STATEMENTS (CONTINUED) FOR THE YEAR ENDED 31 DECEMBER 2024

Note 11 Related Party Disclosures (Continued)

Note 11A: Related Party Transactions for the Reporting Period Holders of office and related reporting units (Continued)

	2024	2023
	\$	\$
Revenue received from ASMOF ACT Branch includes the		
following:		
Capitation fees	10,062	11,700
Payroll reimbursement	165,540	143,283
Revenue received from ASMOF QLD Branch includes the		
following:		
Capitation fees	2,234	1,514
Revenue received from ASMOF SA Branch includes the		
following:		
Capitation fees	84,649	84,434
Revenue received from AMA Ltd includes the following:		
Capitation fees (via conjoint agreement)		
QLD	94,625	89,069
VIC	174,086	159,319
TAS	17,539	13,567
NT	12,201	11,099
WA	57,855	54,067
Expenses paid to AMA Ltd includes the following:		
Industrial services	40,748	39,638

NOTES TO THE FINANCIAL STATEMENTS (CONTINUED) FOR THE YEAR ENDED 31 DECEMBER 2024

Note 11 Related Party Disclosures (Continued)

Note 11A: Related Party Transactions for the Reporting Period Holders of office and related reporting units (Continued)

	2024	2023
	\$	\$
Revenue received from ASMOFQ includes the following:		
Wage reimbursement	300,530	267,007
Expenses paid to ASMOFQ includes the following:		
Grants	-	10,000
Amounts owed by ASMOFQ includes the following:		
Payroll reimbursement	-	16,483
Amounts owed to ASMOFQ includes the following:		
Deposits held	30,000	30,000

Terms and conditions of transactions with related parties

The sales to and purchases from related parties are made on terms equivalent to those that prevail in arm's length transactions. Outstanding balances for sales and purchases at the year-end are unsecured and interest free and settlement occurs in cash. There have been no guarantees provided or received for any related party receivables or payables. For the year ended 31 December 2024, the Federation has not recorded any impairment of receivables relating to amounts owed by related parties and declared person or body (2023: Nil). This assessment is undertaken each financial year through examining the financial position of the related party and the market in which the related party operates.

NOTES TO THE FINANCIAL STATEMENTS (CONTINUED) FOR THE YEAR ENDED 31 DECEMBER 2024

Note 11 Related Party Disclosures (Continued)

Note 11A: Related Party Transactions for the Reporting Period Holders of office and related reporting units (Continued)

Key Management Personnel

Key management personnel comprise those individuals who have the authority and responsibility for planning, directing and controlling the activities of the Federation. The Federation has determined key management personnel comprise of:

- Dr Tony Sara (President)
- Dr Stuart Day (Vice President)
- Dr Roderick McRae (Secretary)
- Dr Hau Tan (Assistant Secretary/ Treasurer)
- All remaining members of the Committee of Management.

During the year, key management personnel of the Federation were remunerated as follows:	2024	2023
Note 11B: Key Management Personnel Remuneration for the R	\$ Reporting Period	\$
Short-term employee benefits		
Salary (including annual leave taken)	-	-
Other	-	
Total short-term employee benefits	<u> </u>	
Post-employment benefits:		
Superannuation	-	-
Total post-employment benefits		
Other long-term benefits:		
Long-service leave	-	-
Total other long-term benefits	-	-
Termination benefits	-	_
Total		
10441		

No other transactions occurred during the year with elected officers, close family members or other related parties than those related to their membership or employment and on terms no more favourable than those applicable to any other member of employee.

NOTES TO THE FINANCIAL STATEMENTS (CONTINUED) FOR THE YEAR ENDED 31 DECEMBER 2024

		2024	2023	
		\$	\$	
Note 12	Remuneration of auditors			
Remunera	tion of auditor			
Financia	al statement audit services	7,300	7,300	
Other se	ervices	-	-	
Total remu	neration of auditors	7,300	7,300	

Note 13 Financial Instruments

Financial Risk Management Policy

The Committee of Management monitors the Federation's financial risk management policies and exposure and approves financial transactions entered into. It also reviews the effectiveness of internal controls relating to the counterparty credit risk, liquidity risk, market risk and interest rate risk. The Federation Committee of Management meets on a regular basis to review the financial exposure of the Federation.

(a) Credit Risk

Exposure to credit risk relating to financial assets arises from the potential non-performance by counterparties of contract obligations that could lead to a financial loss of the Federation. The Federation does not have any material credit risk exposures as its major source of revenue is the receipt of capitation fees from state branches.

The maximum exposures to credit risk by class of recognised financial assets at the end of the reporting period is equivalent to the carrying value and classification of those financial assets (net of provisions) as presented in the statement of financial position.

The Branch has no significant concentration of credit risk with respect to any single counterparty or group of counterparties. The class of assets described as Trade and Other Receivables is considered to be the main source of credit risk related to the Federation.

On a geographical basis, the Federation's trade and other receivables are all based in Australia.

The following table details the Federation's trade and other receivables exposed to credit risk. Amounts are considered 'past due' when the debt has not been settled, within the terms and conditions agreed between the Federation and the customer or counterparty to the transaction. Receivables that are past due are assessed for impairment by ascertaining solvency of the debtors and are provided for where there are specific circumstances indicating that the debt may not be fully repaid to the Federation.

The balance of receivables that remain within initial trade terms (as detailed in the table) are considered to be of high credit quality.

Note 13 Financial Instruments (Continued)

(a) Credit Risk

Ageing of financial assets that were past due but not impaired for 2024

	0 to 30 days/ Within Trading Terms	31 to 60 days	61 to 90 days	90+ days	Total
	\$	\$	\$	\$	\$
Trade and other receivables	11,003	-	-	-	11,003
Receivables from other reporting units	-	-	-	-	-
Total	11,003	-	-	-	11,003

Ageing of financial assets that were past due but not impaired for 2023

	0 to 30 days/ Within Trading Terms	31 to 60 days	61 to 90 days	90+ days	Total
	\$	\$	\$	\$	\$
Trade and other receivables	16,483	-	-	-	16,483
Receivables from other reporting units	-	-	-	-	-
Total	16,483	-	-	-	16,483

The Federation has no significant concentrations of credit risk exposure to any single counterparty or group of counterparties.

Credit risk related to balances with banks and other financial institutions is managed by the Committee of Management in accordance with approved policy. Such policy requires that surplus funds are only invested with counterparties with a strong reputation and backed by the Commonwealth Government's bank guarantee. At 31 December 2024, all funds were held by financial institutions backed by the Commonwealth Government's bank guarantee.

Collateral held as security

The Federation does not hold collateral with respect to its receivables at 31 December 2024 (2023: Nil).

NOTES TO THE FINANCIAL STATEMENTS (CONTINUED) FOR THE YEAR ENDED 31 DECEMBER 2024

Note 13 Financial Instruments (Continued)

(b) Liquidity Risk

Liquidity risk arises from the possibility that the Federation might encounter difficulty in settling its debts or otherwise meeting its obligations in relation to financial liabilities. The Federation manages this risk through the following mechanisms:

- preparing forward looking cash flow estimates;
- maintaining a reputable credit profile;
- managing credit risk related to financial assets;
- only investing surplus cash with major financial institutions; and
- comparing the maturity profile of financial liabilities with the realisation profile of financial assets.

The tables below reflect an undiscounted contractual maturity analysis for non-derivative financial liabilities. The Federation does not hold directly any derivative financial liabilities.

Cash flows realised from financial assets reflect management's expectation as to the timing of realisation. Actual timing may therefore differ from that disclosed. The timing of cash flows presented in the table to settle financial liabilities reflects the earliest contractual settlement dates

Financial Instrument Composition and Maturity Analysis

	Within	Year 1 to 5 Years		Over 5 Years		Total		
	2024	2023	2024	2023	2024	2023	2024	2023
	\$	\$	\$	\$	\$	\$	\$	\$
Financial liabilities due for payment								
Trade payables	(24,533)	(7,300)	-	-	-	-	(24,533)	(7,300)
Other payables	(55,644)	(40,788)	-	-	-	-	(55,644)	(40,788)
Total expected outflows	(80,177)	(48,088)	-	-	-	-	(80,177)	(48,088)
Financial assets – cash flow receivable								
Cash and cash equivalents	2,162,445	1,970,624	-	-	-	-	2,162,445	1,970,624
Trade and other receivables	11,003	16,483	-	-	-	-	11,003	16,483
Total anticipated inflows	2,173,448	1,987,107	-	-	-	-	2,173,448	1,987,107
Net inflow/ (outflow) on financial instruments	2,093,271	1,939,019	-	-	-	-	2,093,271	1,939,019

Note 13 Financial Instruments (Continued)

(c) Market Risk

Interest rate risk

Exposure to interest rate risk arises on financial assets and financial liabilities recognised at the end of the reporting period whereby a future change in interest rates will affect future cash flows or the fair value of fixed rate financial instruments. The Federation is also exposed to earnings volatility on floating rate instruments.

Interest rate risk is managed using a mix of fixed and floating financial instruments. The effective interest rate expenditure to interest rate financial instruments is as follows:

	W	Weighted Average Effective Interest Rate			
	2024	2023	2024	2023	
	%	%	\$	\$	
Floating rate instruments					
Cash and cash equivalents	4.22	4.03	2,162,445	1,970,624	

ii. Foreign exchange risk

The Federation is not exposed to direct fluctuations in foreign currencies.

iii. Price risk

The Federation is not exposed to any material commodity price risk.

iv. Interest rate risk

The Federation has performed a sensitivity analysis relating to its exposure to interest rate risk at balance date. This sensitivity analysis demonstrates the effect on the current year results and equity which could result from a change in this risk.

NOTES TO THE FINANCIAL STATEMENTS (CONTINUED) FOR THE YEAR ENDED 31 DECEMBER 2024

Note 13 Financial Instruments (Continued)

v. Sensitivity Analysis

The following table illustrates sensitivities to the Federation's exposures to changes in interest rates and equity prices. The table indicates the impact of how profit and equity values reported at the end of the reporting period would have been affected by changes in the relevant risk variable that management considers to be reasonably possible.

These sensitivities assume that the movement in a particular variable is independent of other variables.

Year ended 31 December 2024	Profit \$	Equity \$
+1% in interest rates -1% in interest rates	21,624 (20,640)	21,624 (20,640)
Year ended 31 December 2023 +1% in interest rates -1% in interest rates	19,706 (18,710)	19,706 (18,710)

No sensitivity analysis has been performed on foreign exchange risk as the Federation has no material direct exposures to currency risk. There have been no changes in any of the assumptions used to prepare the above sensitivity analysis from the prior year.

There have been no changes in any of the assumptions used to prepare the above sensitivity analysis from the prior year.

Note 14 Fair Value Measurement

Fair Values

Fair value estimation

The fair values of financial assets and liabilities are presented in the following table and can be compared to their carrying values as presented in the statement of financial position. Fair value is the amount at which an asset could be exchanged, or a liability settled, between knowledgeable, willing parties at an arm's length transaction.

Fair value may be based on information that is estimated or subject to judgment, where changes in assumptions may have a material impact on the amounts estimated. Areas of judgement and the assumptions have been detailed below. Where possible, valuation information used to calculate fair values is extracted from the market, with more reliable information available from markets that are actively traded.

In this regard, fair values for listed securities are obtained from quoted market bid prices. Where securities are unlisted and no market quotes are available, fair value is obtained using discounted cash flow analysis and other valuation techniques commonly used by market participants.

Differences between fair values and carrying amounts of financial instruments with fixed interest rates are due to the change in discount rates being applied by the market since their initial recognition by the Federation. Most of these instruments, which are carried at amortised cost (i.e. accounts receivable), are to be held until maturity and therefore the fair value figures calculated bear little relevance to the Federation.

The following table contains the carrying amounts and related fair values for the Federation's financial assets and liabilities:

		2024		2023		
	Footnote	Carrying value	Fair value	Carrying value	Fair value	
		\$	\$	\$	\$	
Financial assets Cash and cash equivalents	(i)	2,162,445	2,162,445	1,970,624	1,970,624	
Accounts receivable and	(1)	2,102,443	2,102,443	1,970,024	1,970,024	
other debtors	(i)	11,003	11,003	16,483	16,483	
Total financial assets		2,173,448	2,173,448	1,987,107	1,987,107	
Financial liabilities						
Trade payables	(i)	24,533	24,533	7,300	7,300	
Other payables	(i)	55,644	55,644	40,788	40,788	
Total financial liabilities	_	80,177	80,177	48,088	48,088	

The fair values disclosed in the above table have been determined based on the following methodologies:

(i) Cash and cash equivalents, accounts receivable and other debtors, accounts payable and other payables are short-term instruments in nature whose carrying value is equivalent to fair value. Trade and other payables exclude amounts provided for annual leave, which is outside the scope of AASB 9.

Note 14 Fair Value Measurement (Continued)

Fair Value Hierarchy

AASB 13: Fair Value Measurement requires the disclosure of fair value information by level of the fair value hierarchy, which categories fair value measurement into one of the three possible levels based on the lowest level that an input that is significant to the measurement can be categorised into as follows:

Level 1

Measurements based on quoted prices (unadjusted) in active markets for identical assets or liabilities that the entity can access at the measurement date.

Level 2

Measurements based on inputs other than quoted prices included in Level 1 that are observable for the asset of liability, either directly or indirectly.

Level 3

Measurements based on unobservable inputs for the asset or liability.

The fair values of assets and liabilities that are not traded in an active market are determined using one or more valuation techniques. These valuation techniques maximise, to the extent possible, the use of observable market date. If all significant inputs required to measure fair value are observable, the asset or liability is included in Level 2. If one or more significant inputs are not based on observable market data, the asset or liability is included in Level 3.

The Federation did not have any assets or liabilities that were recorded using the above fair value hierarchy at 31 December 2024 and 31 December 2023.

Note 15 Section 272 Fair Work (Registered Organisations) Act 2009

In accordance with the requirements of the *Fair Work (Registered Organisations) Act 2009*, the attention of members is drawn to the provisions of subsections (1) to (3) of section 272, which reads as follows:

Information to be provided to members or Commission:

- (1) A member of a reporting unit, or the General Manager, may apply to the reporting unit for specified prescribed information in relation to the reporting unit to be made available to the person making the application.
- (2) The application must be in writing and must specify the period within which, and the manner in which, the information is to be made available. The period must not be less than 14 days after the application is given to the reporting unit.
- (3) A reporting unit must comply with an application made under subsection (1).

Note 16 Federation Details

The registered office of the Federation is:

ASMOF Suite 46, Level 3, 330 Wattle Street ULTIMO NSW 2007

Note 17 Segment Information

The Federation operates solely in one reporting business segment being the provision of trade union services.

The Federation operates from one reportable geographical segment being Australia.

OFFICER DECLARATION STATEMENT

I, Dr Roderick McRae, being the Secretary of the Australian Salaried Medical Officers Federation, declare that the following did not occur during the reporting period ended 31 December 2024:

The reporting unit did not:

- Agree to receive financial support from another reporting unit to continue as a going concern (refer
 to agreement regarding financial support not dollar amounts)
- Agree to provide financial support to another reporting unit to ensure they continued as a going concern (refer to agreement regarding financial support not dollar amounts)
- Acquire an asset or liability due to an amalgamation Under Part 2 of Chapter 3 of the RO Act, a restructure of the branches of an organisation, a determination of revocation by the General Manager, Fair Work Commission
- Receive periodic or membership subscriptions
- Receive revenue via compulsory levies
- Receive donations or grants
- Receive revenue from undertaking recovery of wages activity
- Incur fees as consideration for employers making payroll deductions of membership subscriptions
- Pay capitation fees to another reporting unit
- Pay compulsory levy
- Pay a grant that was \$1,000 or less
- Pay a grant that exceed \$1,000
- Pay a donation that was \$1,000 or less
- Pay wages and salaries to holders of office
- Pay superannuation to holders of office
- Pay leave and other entitlements to holders of office
- Pay separation and redundancy to holders of office
- Pay other employee expenses to holders of office
- Pay separation and redundancy to employees (other than holders of office)
- Pay other employee expenses to employees (other than holders of office)
- Pay a person fees or allowances to attend conferences or meetings as a representative of the reporting unit.
- Pay a penalty imposed under the RO Act or the Fair Work Act 2009
- Have a receivable with another reporting unit(s)
- Have a payable with another reporting unit(s)
- Have a payable to an employer for that employer making payroll deductions of membership subscriptions
- Have a payable in respect of legal costs relating to litigation
- Have a payable in respect of legal costs relating to other legal matters
- Have an annual leave provision in respect of holders of office
- Have a long service leave provision in respect of holders of office
- Have a separation and redundancy provision in respect of holders of office
- Have other employee provisions of holders of office
- Have a separation and redundancy provision in respect of employees (other than holders of office)
- Have other employee provisions in respect to employees (other than holders of office)
- Have a fund of account for compulsory levies, voluntary contributions or required by the rules of the organisation or branch

OFFICER DECLARATION STATEMENT (CONTINUED)

- Transfer to or withdraw from a fund (other than the general fund), account, asset or controlled entity
- Provide cash flows to another reporting unit and/ or controlled entity
- Have another entity administer the financial affairs of the reporting unit
- Make a payment to a former related party of the reporting unit



Dr Roderick McRae Secretary

1 April 2025