

Level 8, Terrace Towers 80 William Street, East Sydney, NSW 2011 Telephone: (02) 8374 6666 Fax: (02) 9380 6990

Mr Bill Shorten National Secretary The Australian Workers' Union 685 Spencer Street WEST MELBOURNE VIC 3003

Dear Mr Shorten

Re: Lodgement of Financial Statements and Accounts for the National Office for the year ending 30 June 2003 (FR2003/299)

Receipt is acknowledged of the abovementioned financial statements and accounts, which were lodged in the Registry on 26 March 2004.

The documents have been filed. Thank you for your attention to this matter.

Yours sincerely,

Belinda Penna

for Deputy Industrial Registrar

Berinde Penns

26 March 2004



NATIONAL OFFICE 685 SPENCER STREET WEST MELBOURNE VIC 3003

TEL: (03) 9329 8733 FAX: (03) 9329 2871 CALL CENTRE: 1300 362 298

E-MAIL: awu@alphalink.com.au INTERNET: www.awu.net.au

BILL SHORTEN National Secretary

THE AUSTRALIAN WORKER'S UNION NATIONAL OFFICE


SECRETARY'S CERTIFICATE

I, Bill Shorten, being the Secretary of The Australian Worker's Union – National Office, do hereby state that the attached documents are copies of reports and audited accounts and financial statement for the year ending on the 30th of June, 2003, that were:

- 1. made available to the membership in the week commencing 9th February 2004.
- 2. presented to the Committee of Management in the week commencing 8th March 2004. The Committee of Management resolves to adopt the 2002/2003 National Office Financial Accounts, Statements and Auditor's Report.

Date 19th of March, 2004

National Secretary





NATIONAL OFFICE 685 SPENCER STREET WEST MELBOURNE VIC 3003

TEL: (03) 9329 8733 FAX: (03) 9329 2871

CALL CÉNTRE: 1300 362 298 E-MAIL: awu@alphalink.com.au INTERNET: www.awu.net.au

BILL SHORTEN National Secretary

THE AUSTRALIAN WORKERS' UNION NATIONAL OFFICE

STATUTORY STATEMENTS FOR THE YEAR ENDED 30 JUNE, 2003

STATEMENT OF SALARIES AND WAGES BY AN OFFICER

I, Bill Shorten, being the Secretary of the Australian Workers' Union - National Office, do hereby state that for the financial year ending 30th June 2003:


Total Salaries and Wages expenses are \$840,728, of which \$169,116 were for Officials and \$671,612 for employees.

Date

19th of March, 2004


Bill Shorten

National Secretary



(NATIONAL OFFICE)

AUDITORS' REPORT, FINANCIAL STATEMENTS AND NOTES THERETO FOR THE YEAR ENDED 30 JUNE 2003



(NATIONAL OFFICE)

STATUTORY STATEMENTS

FOR THE YEAR ENDED 30 JUNE, 2003

COMMITTEE OF MANAGEMENT'S CERTIFICATE

We, being two members of the Committee of Management do state on behalf of the Committee and in accordance with a resolution passed by the Committee that:

- (1) In the opinion of the Committee of Management, the attached financial report shows a true and fair view of the financial affairs of the Union as at 30 June 2003;
- in the opinion of the Committee of Management, meetings of the Committee were held during the year ended 30 June 2003, in accordance with the rules of the Union:
- (3) to the knowledge of any Member of the Committee, there have been no instances where records of the Union or other documents (not being documents containing information made available to a Member of the Union under Section 274 of the Workplace Relations Act 1996) or copies of those records or documents, or copies of the rules of the Union, have not been furnished, or made available, to members in accordance with the requirements of the Workplace Relations Act 1996, the Regulations thereto, or the rules of the Union; and
- (4) the Union has complied with Section 279 of the Act in relation to the financial accounts in respect of the year ended 30 June 2002, and the Auditors' Report thereon.

W SHORTEN

W. P. LUDWIG

SIGNED at Sydney this Sh day of December, 2003.

(NATIONAL OFFICE)

STATUTORY STATEMENTS

FOR THE YEAR ENDED 30 JUNE, 2003

ACCOUNTING OFFICER'S CERTIFICATE

I, Bill Shorten, being the Officer responsible for keeping the accounting records of the National Office, certify that as at 30 June 2003, the number of members of the Union was 125,647. (2002 136,358).

In my opinion:

- (1) The attached financial report is properly drawn up to show a true and fair view of the financial affairs of the Union as at 30 June 2003;
- (2) a record has been kept of all moneys paid by, or collected from members and all monies so paid or collected have been credited to the bank account to which those monies are to be credited, in accordance with the rules of the Union;
- (3) before any expenditure was incurred by the Union, approval of the incurring of the expenditure was obtained in accordance with the rules of the Union;
- (4) with regard to funds of the Union raised by compulsory levies or voluntary contributions from members, or funds other than the General Fund operated in accordance with the rules, no payments were made out of any such fund for purposes other than those for which the fund was operated;
- (5) no loans or other financial benefits, other than remuneration in respect of their full-time employment with the Union, were made to persons holding office in the Union;
- (6) the register of members of the Union was maintained in accordance with the Act.

WISHORTEN

SIGNED at Sydney this Wh day of December, 2003.

INDEPENDENT AUDITORS' REPORT TO THE MEMBERS OF

AUSTRALIAN WORKERS UNION

(NATIONAL OFFICE)

Scope

We have audited the Financial Statements of the Australian Workers Union for the year ended 30 June 2003 consisting of the Statement of Financial Position and Statement of Financial Performance, and accompanying notes set out on pages 5 to 11. The Committee of Management is responsible for the preparation and presentation of the Financial Statements and the information they contain. We have conducted an independent audit of these Financial Statements in order to express an opinion on them to the members of the Australian Workers Union (National Office).

Our audit has been conducted in accordance with Australian Auditing Standards to provide reasonable assurance as to whether the financial statements are free of material misstatement. Our procedures included examination, on a test basis, of evidence supporting the amounts and other disclosures in the financial statements, and the evaluation of accounting policies and significant accounting estimates. These procedures have been undertaken to form an opinion as to whether, in all material respects, the financial statements are presented fairly in accordance with Australian Accounting Standards and statutory requirements so as to present a view which is consistent with our understanding of the Organisation's financial position and the results of its operations.

The audit opinion expressed in this report has been formed on the above basis.

Audit Opinion

We received all the information and explanations that officers and employees of the Union were able to provide.

In our opinion:

- 1. The Organisation kept satisfactory accounting records, including:
 - a) records of the sources and nature of the income of the Union (including income from members); and
 - b) records of the nature and purposes of the expenditure of the Organisation.

INDEPENDENT AUDITORS' REPORT TO THE MEMBERS OF

AUSTRALIAN WORKERS UNION

(NATIONAL OFFICE)

- 2. The accounts and statements prepared under Section 273 of the Workplace Relations Act, 1996 (as amended) were properly drawn up so as to give a true and fair view of:
 - a) the financial affairs of the Organisation as at the end of the period; and
 - b) the income and expenditure, and surplus of the Organisation for the period under review.
- 3. The financial statements are in accordance with:
 - a) the provisions of the Workplace Relations Act 1996, (as amended); and
 - b) applicable Australian Accounting Standards and other mandatory professional reporting requirements.

TROEDEL ADAMS & CO.

P. R. Troedel

Chartered Accountants

Registered Company Auditor

Dated this / day of Vacant 2003

THE AUSTRALIAN WORKERS' UNION (NATIONAL OFFICE) STATEMENT OF FINANCIAL POSITION AS AT 30TH JUNE, 2003

| AS AT 30TH JUNE, 2003 | | | |
|---|-------|--|---|
| | NOTES | 2002 | <u>2003</u> |
| ACCUMULATED FUNDS | | \$ | <u> </u> |
| BALANCE @ YEAR END | | 1,380,782 | 1,491,182 |
| D) (2) (1102 @ 12 (112) | | | 1,101,102 |
| THESE FUNDS ARE REPRESENTED BY:- CURRENT ASSETS PETTY CASH | | 1,000 917,137 | 375 450,949 |
| CASH AT BANK | | 917,137 | 450,949 |
| ACCOUNTS RECEIVABLE PROVISION FOR DOUBTFUL DEBTS SUBSIDIES IN TRANSIT | | 394,414 (20,000) 55,048 1,347,599 | 447,043 (20,000) 117,100 995,467 |
| NON-CURRENT ASSETS | | | |
| INVESTMENTS | | | |
| LOANS TO BRANCHES | 4. | 47,300 | 65,300 |
| TERM DEPOSIT | | 14,362 | 14,362 |
| SHARES IN THE ACTU | | | |
| FINANCIAL SERVICES TRUST | | 13,462 | 13,462 |
| LESS: PROVISION FOR DIMINITION IN VALUE | | (13,460) | (13,460) |
| | | 61,664 | 79,664 |
| FIXED ASSETS (At Written Down Value) | 3. | | |
| PROPERTIES | | 7,626,012 | 9,168,552 |
| OFFICE FURNITURE AND EQUIPMENT | | 31,414 | 44,943 |
| WEBSITE DEVELOPMENT | | 212.627 | 43,054 |
| MOTOR VEHICLES | | 212,627 7,870,053 | 198,281 9,454,8 3 0 |
| | | 7,070,000 | 3,404,000 |
| TOTAL ASSETS | | 9,279,316 | 10,529,961 |
| LESS: CURRENT LIABILITIES Payables | | | |
| CREDITORS | | 1,280,118 | 866,159 |
| Interest Bearing Liabilities | | | |
| LOANS - OTHER | | 120,000 | - |
| HIRE PURCHASE LIABILITY | | 119,390_ | 108,913 |
| | | 239,390 | 108,913 |
| Provisions | | | |
| PROVISION FOR ACCRUED ANNUAL LEAVE | | 98,563 | 99,940 |
| PROVISION FOR LONG SERVICE LEAVE | | 441,815 | 493,519 |
| | | 540,378 | 593,459 |
| TOTAL CURRENT LIABILITIES | | 2,059,886 | 1,568,531 |
| TOTAL CONNENT LINDILATED | | 2,000,000 | |
| NON CURRENT LIABILITIES Payables | | | |
| LOANS FROM BRANCHES | 5. | 2,514,439 | 2,514,439 |
| Provisions PROVISION FOR LONG SERVICE LEAVE | | 3,268,870 | 3,268,870 |
| Interest Bearing Liabilities | | | |
| HIRE PURCHASE LIABILITY | | 55,339 | 24,113 |
| SECURED LOAN - MEMBERS EQUITY | | ~ | 1,662,826 |
| | | 5.000.010 | - 4-2-2-12 |
| TOTAL LIADILITIES | | 5,838,648 | 7,470,248 |
| TOTAL LIABILITIES | | 7,898,534 | 9,038,779 |
| | | 1,380,782 | 1,491,182 |
| | | | |

STATEMENT OF FINANCIAL PERFORMANCE FOR THE YEAR ENDED 30TH JUNE, 2003

| <u>INCOME</u> | <u>2002</u> \$ | <u>2003</u> \$ |
|--------------------------------------|-------------------|-------------------|
| SUBSIDY INCOME | 3,168,210 | 3,282,020 |
| NATIONAL CONFERENCE SPONSORSHIP | - | 89,166 |
| ADVERTISING INCOME | _ | 34,700 |
| DIRECTORS FEES | 15,045 | 18,479 |
| INTEREST | 18,808 | 15,509 |
| OTHER INCOME | 99,101 | 37,048 |
| TOTAL INCOME | 3,301,164 | 3,476,922 |
| <u>EXPENSES</u> | | |
| DIRECT MEMBERSHIP EXPENSES | | |
| NORTHERN AUSTRALIA PROMOTION | - | 49,571 |
| ACTU - ORGANISER | 47,323 | 46,938 |
| ADVERTISING AND SUBSCRIPTIONS | 25,286 | 10,688 |
| AFFILIATION FEES | 175,605 | 275,612 |
| BEREAVEMENT PAYMENTS | 138,000 | 177,750 |
| RESEARCH EXPENSES | 31,455 | 3,061 |
| COMPUTER MAINTENANCE AND TRAINING | 19,160 | 20,548 |
| DEPN OF COMPUTERS | - | 5,156 |
| DONATIONS | 380 | 7,273 |
| LEGAL FEES | 316,128 | 70,715 |
| MEMBERSHIP MAIL OUTS | - | 5,514 |
| PROMOTIONAL COSTS | • | 1,746 |
| "AUSTRALIAN WORKER" PUBLISHING COSTS | 94,080 | 117,542 |
| WEB SITE EXPENSES | - | 4,244 |
| TOTAL | 847,417 | 796,358 |
| MEETING EXPENSES | | |
| NATIONAL CONFERENCE EXPENSES | - | 173,572 |
| NATIONAL MEETINGS | 19,213 | 1,687 |
| NATIONAL EXECUTIVE MEETINGS | 19,041_ | 11,474 |
| TOTAL . | 38,254 | 186,733 |
| OURO EVERNOFO | | |
| OH&S EXPENSES | 17 404 | 20.00 |
| OH&S | 17,491 | 39,687 |
| | 17,491 | 39,687 |

STATEMENT OF FINANCIAL PERFORMANCE FOR THE YEAR ENDED 30TH JUNE, 2003

| | <u>2002</u> \$ | <u>2003</u> |
|---------------------------------|-------------------|-------------|
| PAYROLL EXPENSES | Φ | \$ |
| SALARIES & WAGES | 824,799 | 840,728 |
| SUPERANNUATION - EMPLOYER CONT. | 126,316 | 99,826 |
| WORKCOVER EXPENSES | 10,347 | 12,571 |
| PAYROLL TAX | 31,487 | 29,129 |
| ACCRUED ANNUAL LEAVE | (44,012) | 1,377 |
| LONG SERVICE LEAVE PROVISION | 293,602 | 47,169 |
| CONSULTANTS | 57,680 | 69,942 |
| TOTAL | 1,300,219 | 1,100,742 |
| TRAINING & TUITION | | |
| DELEGATES AND SHOP STEWARDS | 10,364 | 92 |
| UNIVERSITY FEES | - | 1,016 |
| SEMINAR AND CONFERENCE COSTS | - | 18,022 |
| TRAINING EXPENSES | 9,251 | 6,695 |
| TOTAL | 19,615 | 25,825 |
| TRAVEL EXPENSES | | |
| TRAVEL AND ACCOMMODATION | 50,296 | 46,094 |
| AIR FARES | 167,892 | 172,744 |
| TAXIS AND PARKING | 19,493 | 29,646 |
| TOTAL | 237,681 | 248,484 |
| | | |
| MOTOR VEHICLE EXPENSES | | |
| RUNNING EXPENSES | 97,240 | 66,680 |
| LOSS ON REALISATION | - | 22,402 |
| DEPRECIATION OF MOTOR VEHICLES | 29,730 | 51,654 |
| FRINGE BENEFITS TAX | 25,911 | 32,743 |
| FINANCE COSTS | 27,096 | 11,395 |
| TOTAL | 179,977 | 184,874 |
| TELEPHONE EXPENSES | | |
| LAND LINES | 36,323 | 39,338 |
| MOBILE PHONES | 21,049 | 19,712 |
| HOME PHONES | 8,778 | 11,671 |
| OTHER TELEPHONE EXPENSES | 8,634 | 7,206 |
| TOTAL | 74,784 | 77,927 |

STATEMENT OF FINANCIAL PERFORMANCE FOR THE YEAR ENDED 30TH JUNE, 2003

| | | 2002 | <u>2003</u> |
|--------------------------------------|----|----------------|----------------|
| PROPERTY EXPENSES | | Þ | \$ |
| RENTAL | | 64,751 | 69,155 |
| INSURANCE | | 74,855 | 40,726 |
| DEPRECIATION OF BUILDINGS | | 105,136 | 97,258 |
| OTHER PROPERTY EXPENSES | | 27,395 | 20,268 |
| | | , | |
| TOTAL | | 272,137 | 227,407 |
| GENERAL EXPENSES | | | |
| AUDITING & ACCOUNTING | | 29,483 | 68,651 |
| BANK FEES AND CHARGES | | 3,083 | 2,831 |
| CLEANING | | 6,305 5,147 | 6,629 |
| ELECTRICITY EXPENSES MISC. EXPENSES | | 5,147 | 6,650 |
| IVIISC. EXPENSES | | - | 7,093 |
| TOTAL | | 44,018 | 91,854 |
| OFFICE EXPENSES | • | | |
| STATIONERY | | 4,296 | 5,517 |
| SUNDRY OFFICE EXPENSES | | 28,639 | 25,778 |
| COURIER CHARGES AND FREIGHT | | 16,219 | 19,969 |
| PRINTING | | 48,782 | 56,722 |
| MAINTENANCE OF OFFICE EQUIPMENT | • | 28,897 | 27,181 |
| DEPRECIATION OF FURNITURE AND EQUIP. | | 10,492 | 11,049 |
| INTERNET EXPENSES | | 3,989 | 4,193 |
| INTEREST CHARGES | | 17,479 | 6,536 4,700 |
| AWU AWARDS | | - | 1,700 |
| TOTAL | | 158,793 | 158,645 |
| TOTAL | | 100,795 | 130,045 |
| TOTAL EXPENSES | | 3,190,386 | 3,138,536 |
| NET OPERATING PROFIT | | 110,778 | 338,386 |
| LESS: ABNORMAL ITEMS | 6. | (642,519) | 227,986 |
| NET PROFIT FOR YEAR | | 753,297 | 110,400 |
| ADD: ACCUMULATED FUNDS AT BEGINNING | | 627,485 | 1,380,782 |
| ACCUMULATED FUNDS AT YEAR END | | 1,380,782 | 1,491,182 |

(NATIONAL OFFICE)

NOTES TO AND FORMING PART OF THE FINANCIAL STATEMENTS

FOR THE YEAR ENDED 30 JUNE, 2003

1. STATEMENT OF SIGNIFICANT ACCOUNTING POLICIES

The significant policies which have been adopted in the preparation of these financial statements are:

1.1 BASIS OF PREPARATION

This report is a general purpose financial report drawn up in accordance with applicable Accounting Standards, the Workplace Relations Act 1996 and other requirements of law. They have been prepared on the basis of historical costs and do not take into account changing money values or, except where stated, current valuations of non-current assets. The accounting policies have been consistently applied and, except where there is a change in accounting policy, are consistent with those of the previous year. The accounting records have been kept on an accrual basis.

1.2 INCOME TAX

No provision for income tax is necessary as the Union is exempt from income tax under Section 23(f) of the Income Tax Assessment Act.

1.3 EMPLOYEE ENTITLEMENTS

Provision for Annual Leave

The provision for employee entitlements to Annual Leave represents the amount which the Union has a present obligation to pay resulting from employees' services provided up to the balance date. The provision has been calculated at nominal amounts based on current wage and salary rates plus leave loading.

2. **PROVISION FOR LONG SERVICE LEAVE**

- 2.1 The liability for Long-Service Leave of Branch officials has only been accumulated in the books of account up to 30th June 2002.
- 2.2 In accordance with the decision of the National Executive, Branchs are now required to bring to account the annual indebtedness to Long service Leave of its officials. The reduction in liability from \$293,602 in 2002 to \$47,169 in the current year reflects that change.

NOTES TO AND FORMING PART OF THE FINANCIAL STATEMENTS FOR THE YEAR ENDED 30 JUNE 2003

3.

| | 2002 \$ | 2003 \$ |
|---|---|---|
| FIXED ASSETS | , | , |
| Properties - Land and Buildings (at cost) Less Accumulated Depreciation on Buildings | 8,389,265 (763,253) 7,626,012 | 10,029,063 (860,511) 9,168,552 |
| During the year extensive renovations were ca and the National Office administration was tran | | |
| Motor Vehicles - At Cost Less Accumulated Depreciation | 255,010 (42,383) 212,627 | 262,838 (64,557) 198,281 |
| Office Furniture and Equipment At Cost Less Accumulated Depreciation | 52,458 (21,044) 31,414 | 78,489 (33,546) 44,943 |
| Website Development Costs At Cost Less Accumulated Depreciation | | 45,320 (2,266) 43,054 |
| TOTAL FIXED ASSETS The properties included in the National Office Balance Sheet are: | 7,870,053 | _9,454,830 |
| 157 - 161 Maitland Road, Mayfield 325 Crown St, Wollongong 685 Spencer St, West Melbourne 250 - 270 Murray St, Hobart 34 Church St, Dubbo 2 Napier St, Deakin, ACT 8 - 10 Creedy St, Cairns 12 Creedy St, Cairns 211 Mulgrave Road, Cairns Sturt St, Townsville Maquarie St, Taree 9 Murn Crescent, Whyalla Norrie | 1,577,300 592,200 450,261 422,200 681,130 1,503,120 78,219 55,259 1,349,100 557,923 254,300 105,000 7,626,012 | 1,544,800 582,200 2,085,559 415,575 675,955 1,488,745 77,699 54,824 1,339,125 550,553 251,350 102,167 9,168,552 |

NOTES TO AND FORMING PART OF THE FINANCIAL STATEMENTS FOR THE YEAR ENDED 30 JUNE, 2003

| | • | 2002 | 2003 |
|----|--------------------------------------|-------------|-------------|
| | | \$ | \$ |
| 4. | LOANS TO BRANCHES - NON CURRENT | | |
| | AWU - Whyalla - Woomera Branch - Old | 38,837 | - |
| | Less - Provision for Doubtful Debts | (38,837) | - |
| | AWU - Whyalla - Woomera Branch | 47,300 | 47,300 |
| | AWU - Queensland Branch | 100,832 | • |
| | Less - Provision for Doubtful Debts | (100,832) | - |
| | AWU - South Australia | <u>-</u> | 18,000 |
| | | 47,300 | 65300 |
| 5. | LOANS FROM BRANCHES - NON CURRE | ENT | |
| | AWU - South Australia Branch | 66,781 | 66,781 |
| | AWU - West Australia Branch | 146,500 | 146,500 |
| | AWU - New South Wales State Union | 2,301,158 | 2,301,158 |
| | | 2,514,439 | 2,514,439 |
| 6. | ABNORMAL ITEMS | | |
| | Capital Gain on the sale of property | 362,110 | |
| | Discharged Creditors | 349,330 | - |
| | • | 711,440 | |
| | Less: | | |
| | Bad Debts | 48,921 | - |
| | Doubtful Debts | 20,000 | - |
| | Expenses incurred in prior years | | 227,986 |
| | | (642,519) | 227,986 |

7. INFORMATION TO BE PROVIDED TO MEMBERS OR REGISTRAR

In accordance with the requirements of the Workplace Relations Act, 1996, the attention of members is drawn to the provisions of Section 274 which reads as follows:

- (a) "A member of an organisation, or a Registrar, may apply to the organisation for specified prescribed information in relation to the organisation;
- (b) An organisation shall, on application made under Subsection (1) by a member of the organisation or a Registrar, make the specified information available to a member or the Registrar in such manner, and within such time, as is prescribed
- A Registrar may only make an application under Subsection (1) at the request
 of a member of the organisation concerned, and the Registrar shall provide to a
 member information received because of an application made at the request of
 the member."