

Level 8, Τeπace Towers 80 William Street, East Sydney, NSW 2011 Telephone: (02) 8374 6666 Fax: (02) 9380 6990

#### Ref: FR2001/724 - [105N-FFTQ]

Mr Rick Fowler FFTS Division Administrator/Executive Officer Construction, Forestry, Mining and Energy Union PO Box Q235 QVB PO SYDNEY NSW 1230

Dear Mr. Fowler

### Re: CFMEU, FFTS Division, Queensland Divisional Branch Outstanding Financial Documents - Workplace Relations Act 1996

There is no record of lodgment in the Industrial Registry of the auditor's report, accounts and statements of the abovenamed body, prepared in accordance with Part IX, Division 11 of the *Workplace Relations Act 1996* ('the Act'), for the year ended 31 December, 2001.

An organisation registered under the Act or a branch of such an organisation is required after the end of its financial year to prepare accounts and statements, obtain a report from the auditor, provide copies of the auditor's report, accounts and statements to its members, present the auditor's report, accounts and statements to a meeting of members or committee of management, and lodge copies in the Industrial Registry. Having in mind the time-scales allowed by the Act to complete each of these steps, lodgment of the required documents would, in the normal course, be expected before now.

Therefore, I request your written advice by 8 November, 2002 as to when each of the following steps is expected to be completed:-

- 1. preparation of the accounts and statements in compliance with section 273
- 2. making of the audit report in compliance with section 276(4)
- 3. provision of copies of the auditor's report, accounts and statements to the members in compliance with sections 279(1) and (3)
- 4. presentation of the financial documents to a meeting of the members or the committee of management in compliance with sections 279(6) and (7) (following provision of copies to the members as per step 3 above)
- 5. lodgment of copies of the financial documents in the Industrial Registry under cover of a certificate by you in compliance with section 280(1) such certificate should confirm that the documents so lodged are copies of the documents presented to the meeting referred to in step 4 above the type of meeting and the date when it was held should be specified

If you wish to discuss this letter you may contact me on (02) 8374 6618. In reply please quote: **FR2001/724**.

Yours sincerely Berrinde Renna Belinda Penna E-mail: belinda.penna@air.gov.au

23 October, 2002



## Construction Forestry Mining Energy Union NATIONAL OFFICE

National Secretary: John Maitland Telephone: (+61.2) 9267 3393 Facsimile: (+61.2) 9267 2460

L2002-063 6 November 2002

Ms Belinda Penna Australian Industrial Registry

### by fax: 9380 6990

Dear Ms Penna

I refer to various correspondence dated 23 October 2002 concerning financial returns for the CFMEU FFTS Division and Divisional branches.

• Your ref: FR2001/723 - NSW Branch

I have requested information form the Branch and will advise you accordingly.

• Your ref: FR2001/724 – Queensland Branch

The financial report was forwarded to your office under letter dated 25 October 2002.

• Your ref: FR2001/725 - FFTS Union Division

The accounts are currently being audited and I expect that they will be finalised and forwarded to your office before the years end.

• Your ref: FR2001/726 – Victorian Branch


The Branch informs me that the accounts are currently being finalised and will be presented to the next COM meeting.

Do not hesitate to call me if you require further clarification.

Yours faithfully

Rick Fowler Executive Officer

Postal Address: Q235 Queen Victoria Building Post Office, Sydney NSW 1230, Australia



# Construction Forestry Mining Energy Union NATIONAL OFFICE

National Secretary: John Maitland Telephone: (+61.2) 9267 3393 Facsimile: (+61.2) 9267 2460

L2002-058 25 October 2002

Deputy Industrial Registrar Australian Industrial Registry 80 William St East Sydney 2010



Dear Deputy Industrial Registrar

Please find attached the financial statements for the CFMEU FFTS Division, Queensland Divisional Branch.

If you require further information, please contact the Branch.

Yours faithfully

Rick Fowler Executive Officer

## **CONSTRUCTION FORESTRY MINING AND ENERGY UNION**

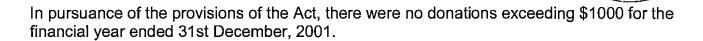
FFTS Union Division Queensland Branch



١n

5-

For year ended 31<sup>st</sup> December, 2001




\*.....

5/10/02 Date

Greg Williams Divisional Branch Secretary Construction Forestry Mining & Energy Union FFTS Union Division Queensland Branch

\\Qldserver\data\OFFICEAD\Finances\Certificate - No Donations FFTS 2002.doc



### FINANCIAL STATEMENTS

### **31 DECEMBER 2001**

INDEX	Page
Certificate by State Secretary	2
Committee of Management's Certificate	3
Accounting Officer's certificate	4
Independent Audit report	5-6
Balance Sheet	7
Notes to Financial Statements	8-9
Statement of Income and Expenditure	10

#### CERTIFICATE BY STATE SECRETARY

#### for the year ended 31 December 2001

In pursuance of the provisions of Section 280 (1) (b) of the Workplace Relations Act 1996, I, Gregory Colin Williams, certify that the copies of the financial statements, certificates and independent audit report of the Construction, Forestry, Mining and Energy Union, F.F.T.S Union Division, Queensland Branch for the year ended 31 December 2001, were presented to the Committee of Management of the Union on 2.8. Field and 2002 and was published to the membership on 5.6. Act and 5.6.

G.C. Williams Divisional Branch Secretary

CONSTRUCTION, FORESTRY, MINING AND ENERGY UNION F.F.T.S. UNION DIVISION QUEENSLAND BRANCH

#### COMMITTEE OF MANAGEMENT'S CERTIFICATE

#### for the year ended 31 December 2001

We, Desmond Flanagan and Ursula Korableff two members of the Committee of Management of the abovementioned Union, do state on behalf of the Committee and in accordance with a resolution passed by the Committee that:

- (i) in the opinion of the Committee of Management, the attached financial statements show a true and fair view of the financial affairs of the Union as at 31 December 2001;
- (ii) in the opinion of the Committee of Management, meetings of the Committee were held during the year ended 31 December 2001, in accordance with the rules of the union;
- (iii) to the knowledge of any member of the Committee, there have been no instances where records of the Divisional Branch or other documents (not being documents containing information made available to a member of the Divisional Branch under Section 274 of the Workplace Relations Act 1996) or copies of those records or documents, or copies of the rules of the Divisional Branch, have not been furnished, or made available, to members in accordance with the requirement of the Workplace Relations Act 1996, the Regulations thereto or the Rules of the Divisional Branch;
- (iv) the Union has complied with Sections 279 (1) and 279 (6) of the Act in relation to the financial accounts in respect to the preceding financial year and the independent audit report thereon.

BRISBANE:

naua D. Flanagan

M. Idosablef U. Korableff

### ACCOUNTING OFFICER'S CERTIFICATE

### for the year ended 31 December 2001

I, Gregory Colin Williams, being the Officer responsible for keeping the accounting records of the Construction, Forestry, Mining and Energy Union, F.F.T.S Union Division, Queensland Branch hereby certify that at 31 December 2001, the combined number of members of the Divisional Branch was 332 (207 financial and 125 unfinancial) and that in my opinion:

- (a) the financial statements as set out on pages 2 to 10 show a true and fair view of the financial affairs of the Divisional Branch as at 31 December, 2001;
- (b) a record has been kept of all monies paid by, or collected from, members and all monies so paid or collected have been credited to the bank account to which those monies are to be credited in accordance with the Rules of the Divisional Branch;
- (c) before the expenditure was incurred by the Divisional Branch, approval for the incurring of the expenditure was obtained in accordance with the Rules of the Divisional Branch;
- (d) with regard to funds of the Divisional Branch raised by compulsory levies or voluntary contributions from members, or funds other than the General Fund operated in accordance with the Rules, no payments were made out of any such funds for purposes other than those for which the fund was operated;
- (e) no loans or other financial benefits, other than remuneration in respect to their full-time employment with the Divisional Branch, were made to any person holding office in the Divisional Branch;
- (f) the register of members of the Divisional Branch was maintained in accordance with the Workplace Relations Act 1996.

BRISBANE: G.C. Williams

#### **INDEPENDENT AUDIT REPORT**

#### for the year ended 31 December 2001

#### Scope

I have audited the financial statements, being a special purpose financial report of the Construction, Forestry, Mining and Energy Union, F.F.T.S Division, Queensland Branch for the year ended 31 December 2001, comprising the Balance Sheet, Statement of Income and Expenditure and Notes to the Financial Statements. The Union's Committee of management is responsible for the financial statements and have determined that the accounting policies used and described in Note 1 to the financial statements are appropriate to meet the requirements of the Workplace Relations Act 1996 and the needs of the members. I have conducted an independent audit of the financial statements in order to express an opinion on them to the members. No opinion is expressed as to whether the accounting policies used, and described in Note 1, are appropriate to the needs of the members.

The financial statements have been prepared for distribution to the members for the purpose of fulfilling the Committee of Management's financial reporting requirements under the Workplace Relations Act 1996. I disclaim any assumption of responsibility for any reliance on this report or on the financial statements to which it relates to any person other than the members, or for any purpose other than that for which it was prepared.

My audit has been conducted in accordance with Australian Auditing standards. My procedures included examination, on a test basis, of evidence supporting the amounts and other disclosures in the financial statements and the evaluation of significant accounting estimates. these procedures have been undertaken to form an opinion whether, in all material respects, the financial statements are presented fairly in accordance with the accounting policies described in Note 1 to the financial statements. These policies do not require the application of all Accounting Standards and other mandatory professional reporting requirements (Urgent Issues Group Consensus Views).

The audit opinion expressed in this report has been formed on the above basis.

#### Audit opinion

In my opinion:

- (a) (i) There were kept by the Union in relation to the year satisfactory accounting records, including:
  - (a) records of sources and nature of income of the Union (including income from members);
  - (b) records of the nature and purpose of the expenditure of the Union; and

#### INDEPENDENT AUDIT REPORT

#### for the year ended 31 December 2001

- (ii) The financial statements of the the Construction, Forestry, Mining and Energy Union, F.F.T.S Union Division, Queensland Branch are properly drawn up in accordance wwith the provisions of section 273 (1) of the Workplace Relations Act 1996 and so as to give a true and fair view of:
  - (a) the financial affairs of the Union as at 31 December 2001: and
  - (b) the income and expenditure and any surplus or deficit of the Union for the year ended 31 December 2001; and

are in accordance with Statements of Accounting Concepts and applicable Australian Accounting Standards.

(b) All the information and explanations that under Sub-Section 276(2) were required by me to be furnished were furnished.

BRISBANE: Dated this 3rd

day of April

2002.

L Pratt Registered Company Auditor

2001	2000
\$	\$
-	
-	
-	
-	
-	
-	
-	
-	
	<u></u>
-	
-	
-	-

These financial statements should be read in conjunction with the notes thereto.

Notes to the financial statements for the year ended 31 December 2001

### 1. STATEMENT OF ACCOUNTING POLICIES

This special purpose financial report has been prepared for distribution to the members to fulfil the Committee of Management's financial reporting requirements under the Workplace Relations Act 1996. The accounting policies used in the preparation of this report, as described below, are consistent with the financial reporting requirements of the Workplace Relations Act 1996 and with previous years, and are, in the opinion of the Committee of Management, appropriate to meet the needs of members.

- (a) The financial report has been prepared on a modified accrual basis of accounting including the historical cost convention and the going concern assumption. In accordance with Section 272 (3) of the Workplace Relations Act 1996, membership contributions have been accounted for on a cash basis.
- (b) The requirements of Australian Accounting Standards and other professional reporting requirements (UIG Consensus Views), do not have mandatory applicability to The Construction, Forestry, Mining and Energy Union, F.F.T.S. Division, Queensland Branch because it is not a "reporting entity". The Committee of Management has, however, prepared the financial report in accordance with the following Australian Accounting Standards:

AAS 5: Materiality

AAS 8: Events Occurring After Balance Date

No other Australian Accounting Standards or other mandatory professional reporting requirements have been applied.

- (c) Provisions for employee benefits in the form of Long Service Leave and Annual Leave have been made for the estimated accrued entitlements of all employees on the basis of their terms of employment.
- (d) No provision for income tax is necessary as the Construction, Forestry, Mining and Energy Union, F.F.T.S Union Division, Queensland Branch, is exempt from income tax under Section 50-15 of the Income Tax Assessment Act 1997.

Notes to the financial statements for the year ended 31 December 2001

### 2. INFORMATION TO BE PROVIDED TO MEMBERS OF REGISTRAR

In accordance with the requirements of the Workplace Relations Act 1996, the attention of members is drawn to the provisions of Sub-Sections (1), (2) and (3) of Section 274 which read as follows:

- (1) A member of an organisation, or a Registrar, may apply to the organisation for specified prescribed information in relation to the organisation.
- (2) An organisation shall, on application made under subsection (1) by a member of the organisation or a Registrar, make the specified information available to the member or Registrar in such manner, and within such time, as is prescribed.
- (3) A Registrar may only make an application under subsection (1) at the request of a member of the organisation concerned, and the Registrar shall provide to a member information received because of an application made at the request of the member.

### 3. CFMEU/FFTS ADMINISTRATION AGREEMENT

The attached financial statements reflect the entries as recorded whilst under the administration of the Construction, Forestry, Mining and Energy, Industrial Union of Employees, Queensland.

### Statement of Income and Expenditure for the year ended 31 December 2001

	2001	2000
	\$	\$
INCOME		
Members contributions received as per		
FFTS administration agreement	95,036	94,193
Plus: Joining fees	1,830	1,680
Less: GST Included in dues	(8,986)	(4,601)
Contributions refunded	-	(133)
Dishonoured cheques	(23)	(70)
Commissions	(3)	(109)
TOTAL INCOME	87,854	90,960
EXPENDITURE		
Affiliation fees FFTS	11,924	13,305
Expenses as per CFMEU/FFTS agreement	75,930	77,655
TOTAL EXPENDITURE	87,854	90,960
SURPLUS FOR THE YEAR	-	-

These financial statements should be read in conjunction with the notes thereto.



Level 8, Terrace Towers 80 William Street, East Sydney, NSW 2011 Telephone: (02) 8374 6666 Fax: (02) 9380 6990

Mr. Gregory Williams Construction, Forestry, Mining and Energy Union, FFTS Union QLD Divisional Branch 2nd Floor 366 Upper Roma Street BRISBANE QLD 4000

Dear Mr. Williams

### Re Financial Return for CFMEU, FFTS Union Division, Queensland Branch for year ended 31 December 2001 (FR 2001/724)

Receipt is acknowledged of the above-mentioned financial return lodged in the Registry on 24 October 2002.

The following matter requires further information to be lodged before the financial documents may be filed:

Please advise the date of the second meeting (being a general meeting of members or meeting of committee of management). Please note that the second meeting is where the financial documents are finally adopted and must take place at least 7 days after the documents were supplied to members. We look forward to receiving further documentation and clarification of this matter at your earliest convenience.

Please do not hesitate to contact Robin Godfrey on (02) 8374 6509 should you wish to discuss any of these matters.

Yours sincerely,

Robin Godfrey Deputy Industrial Registrar NSW Registry

22 November 2002



## CONSTRUCTION, FORESTRY, MINING & ENERGY UNION

Construction & General Division Queensland Construction Workers' Divisional Branch FFTS Union Division FR 2001 /724.

(The Construction, Forestry, Mining & Energy, Industrial Union of Employees, Queensland) (Federated Engine Drivers' and Firemen's Association of Australasia, Queensland Branch, Union of Employees)

366 Upper Roma Street, Brisbane *O 4000* Ph: (07) 3236 2355 Fax (07) 3236 2230 Email: gueries@dul.cfmeu.asn.au State President: T Smith

Smith State Secretary: WW Trohear

Assistant State Secretaries: GJ Llowcroft MJ Ravbar CR Price

:ca

28<sup>th</sup> November, 2002

### Attention: Robin Godfrey

Deputy Industrial Registrar Australian Industrial Registry Level 8, Terrace Towers 80 William Street EAST SYDNEY NSW 2011



Dear Sir,

In reference to your correspondence dated 22<sup>nd</sup> November 2002, this is to advise that the date of the second Committee Meeting at which the Audited Accounts for the CFMEU, FFTS Union Division, Queensland Branch for the year ended 31<sup>st</sup> December, 2001 were presented and finally adopted was on the 25th July 2002 which was at our State Delegates Convention.

Further, in reference to correspondence forwarded to us by Stephen Kellett dated 20<sup>th</sup> June 2002, please find enclosed a copy of the Construction Forestry Mining and Energy, Industrial Union of Employees, Queensland audited accounts to support the lodgement of the FFTS Queensland Audited Accounts.

Also be advised that steps have been taken to ensure that when lodging all future FFTS Queensland Audited Accounts we will also supply a copy of the Construction Forestry Mining and Energy, Industrial Union of Employees, Queensland audited accounts.

Should you require any further information, please do not hesitate to contact Charlene Anderson on the above number.

With best wishes

Yours faithfully

llur ) 1.

WW Trohear STATE SECRETARY



### FINANCIAL STATEMENTS

]

4 . . .

**]** 

1

]

### **31 DECEMBER 2001**

INDEX	Page
Certificate by State Secretary	2
Committee of Management's Certificate	3
Accounting Officer's certificate	4
Independent Audit report	5-6
Balance Sheet	7
Notes to Financial Statements	8-11
Statement of Income and Expenditure	12-14

#### **CERTIFICATE BY STATE SECRETARY**

for the year ended 31 December 2001

In pursuance of the provisions of the Industrial Relations Act 1999, I, William Wallace Trohear, certify that the copies of the financial statements, certificates and independent audit report of The Construction, Forestry, Mining & Energy, Industrial Union of Employees, Queensland for the year ended 31 December 2001, were presented to the Committee of Management of the Union on .2.8. February..., 2002 and was published to the membership on ......., 2002.

Vallar John

*W.W. Trohear* Queensland State Secretary

THE CONSTRUCTION, FORESTRY, MINING & ENERGY, INDUSTRIAL UNION OF EMPLOYEES, QUEENSLAND

#### COMMITTEE OF MANAGEMENT'S CERTIFICATE

for the year ended 31 December 2001

We, Thomas Smith and Bradley Daniel being two members of the Committee of Management of the abovementioned Union, do state on behalf of the Committee and in accordance with a resolution passed by the Committee that:

- (i) in our opinion, the financial statements show a true and fair view of the financial affairs of the organisation as at the end of the financial period to which the statements relate;
- (ii) the accounts and financial statements have been prepared in accordance with the Act.
- (iii) in our opinion, the organisation was solvent during the whole of the period and at the date of this statement the organisation is able to pay its debts as and when they fall due.
- (iv) in our opinion, during the financial period to which the statements relate, meetings of the Committee of Management were held in accordance with the rules of the organisation;
- (v) to the knowledge of any member of the Committee, there have been, during the financial period to which the statements relate, no instances where records of the organisation or other documents (not being documents containing information made available to a member of the organisation under section 556 of the Act) or copies of those records or other documents, or copies of the rules of the organisation, have not been furnished, or made available, to members of the organisation in accordance with the Act, the Regulations made under the Act, or the rules of the organisation, as the case may be;
- (vi) the audit report and financial statements of the organisation for the financial year immediately before the year to which these financial statements relate have been:
  - (a) presented to a general meeting of the organisation under section 565 of the Act; and
  - (b) given to members of the organisation in accordance with section 566 of the Act.

T. Smith

BURGaul

B. Daniels

### ACCOUNTING OFFICER'S CERTIFICATE

#### for the year ended 31 December 2001

I, William Wallace Trohear, being the Officer responsible for keeping the accounting records of The Construction, Forestry, Mining & Energy, Industrial Union of Employees, Queensland hereby certify that at 31 December 2001, the combined number of members of the Branch was 9,229 (5,830 financial and 3,399 unfinancial) and that in my opinion:

- (a) the financial statements as set out on pages 2 to 14 show a true and fair view of the financial affairs of the Branch as at 31 December, 2001;
- (b) a record has been kept of all monies paid by, or collected from, members and all monies so paid or collected have been credited to the bank account to which those monies are to be credited in accordance with the Rules of the Branch;
- (c) before the expenditure was incurred by the Branch, approval for the incurring of the expenditure was obtained in accordance with the Rules of the Branch;
- (d) with regard to funds of the Branch raised by compulsory levies or voluntary contributions from members, or funds other than the General Fund operated in accordance with the Rules, no payments were made out of any such funds for purposes other than those for which the fund was operated. The statements were prepared pursuant to Section 555(i);
- (e) no loans or other financial benefits, other than remuneration in respect to their full-time employment with the Branch, were made to any person holding office in the Branch;
- (f) the register of members of the Branch was maintained in accordance with the Industrial Relations Act 1999.

Dated this. 28 th. day of. February 2002. BRISBANE:

Valla ). D.

W.W. Trohear

#### INDEPENDENT AUDIT REPORT

for the year ended 31 December 2001

#### Scope

I have audited the financial statements, being a special purpose financial report of The Construction, Forestry, Mining & Energy, Industrial Union of Employees, Queensland for the year ended 31 December 2001, comprising the Balance Sheet, Statement of Income and Expenditure and Notes to the Financial Statements. The Union's Committee of management is responsible for the financial statements and have determined that the accounting policies used and described in Note 1 to the financial statements are appropriate to meet the requirements of the Industrial Relations Act 1999 and the needs of the members. I have conducted an independent audit of the financial statements in order to express an opinion on them to the members. No opinion is expressed as to whether the accounting policies used, and described in Note 1, are appropriate to the needs of the members.

The financial statements have been prepared for distribution to the members for the purpose of fulfilling the Committee of Management's financial reporting requirements under the Industrial Relations Act 1999. I disclaim any assumption of responsibility for any reliance on this report or on the financial statements to which it relates to any person other than the members, or for any purpose other than that for which it was prepared.

My audit has been conducted in accordance with Australian Auditing standards. My procedures included examination, on a test basis, of evidence supporting the amounts and other disclosures in the financial statements and the evaluation of significant accounting estimates. these procedures have been undertaken to form an opinion whether, in all material respects, the financial statements are presented fairly in accordance with the accounting policies described in Note 1 to the financial statements. These policies do not require the application of all Accounting Standards and other mandatory professional reporting requirements (Urgent Issues Group Consensus Views).

The audit opinion expressed in this report has been formed on the above basis.

#### Audit opinion

In my opinion:

- (a) (i) the organisation kept satisfactory accounting records in respect of the financial year, including
  - (a) records of the sources and nature of the income of the organisation, including income from members; and
  - (b) records of the nature and reasons for the expenditure of the organisation; and

#### INDEPENDENT AUDIT REPORT

#### for the year ended 31 December 2001

- (ii) the accounts and statements prepared in accordance with Section 555 from the accounting records of the organisation kept in respect of the financial year were properly drawn up so as to give a true and fair view of -
  - (a) the financial affairs of the organisation as at the end of the financial year; and
  - (b) the income and expenditure, and any surplus or deficit, of the organisation for the financial year; and
- (iii) the accounts and statements in respect of the financial year were prepared in accordance with applicable accounting standards and the provisions of the Industrial relations Act 1999; and
- (iv) all the information and explanations that, under section 563(1), I required officers or employees of the organisation to provide were provided.

BRISBANE: Dated this

3rd

day of April

2002.

L Pratt Registered Company Auditor

\_

]

]

]

]

j

]

### Balance Sheet as at 31 December 2001

	2001 \$	2000 \$
CURRENT ASSETS		
Cash 3	126,054	398,177
Receivables 4	100,643	51,476
Investments 5	, ,	2,025,324
Prepayments	59,353	<u> </u>
Total Current Assets	2,346,715	2,474,977
NON-CURRENT ASSETS		
Investments 5		26,804
Property, Plant & Equipment 6	1,212,663	1,209,681
Total Non-Current Assets	1,240,462	1,236,485
TOTAL ASSETS	3,587,177	3,711,462
CURRENT LIABILITIES		
Creditors 7	472,331	758,428
Provisions 8	621,566	÷ 555,209
Total Current Liabilities	1,093,897	1,313,637
NON-CURRENT LIABILITIES		
Provisions 8	8,693	, 8,322
Total Non-Current Liabilities	8,693	8,322
TOTAL LIABILITIES	1,102,590	1,321,959
NET ASSETS	2,484,587	2,389,503
EQUITY		
Accumulated funds 9	2,396,444	2,301,360
Asset revaluation reserve 1	0 88,143	88,143
TOTAL EQUITY	2,484,587	2,389,503

These financial statements should be read in conjunction with the notes thereto.

Notes to the financial statements for the year ended 31 December 2001

### 1. STATEMENT OF ACCOUNTING POLICIES

This special purpose financial report has been prepared for distribution to the members to fulfil the Committee of Management's financial reporting requirements under the Industrial Relations Act 1999. The accounting policies used in the preparation of this report, as described below, are consistent with the financial reporting requirements of the Industrial Relations Act 1999 and with previous years, and are, in the opinion of the Committee of Management, appropriate to meet the needs of members.

- (a) The financial report has been prepared on a modified accrual basis of accounting including the historical cost convention and the going concern assumption. Membership contributions have been accounted for on a cash basis.
- (b) The requirements of Australian Accounting Standards and other professional reporting requirements (UIG Consensus Views), do not have mandatory applicability to The Construction, Forestry, Mining and Energy Union, Industrial Union of Employees, Queensland because it is not a "reporting entity". The Committee of Management has, however, prepared the financial report in accordance with the following Australian Accounting Standards:

AAS 5: Materiality

AAS 8: Events Occurring After Balance Date

No other Australian Accounting Standards or other mandatory professional reporting requirements have been applied.

- (c) Provisions for employee benefits in the form of Long Service Leave and Annual Leave have been made for the estimated accrued entitlements of all employees on the basis of their terms of employment.
- (d) No provision for income tax is necessary as The Construction, Forestry, Mining & Energy, Industrial Union of Employees, Queensland, is exempt from income tax under Section 50-15 of the Income Tax Assessment Act 1997.
- (e) As a sponsor of the BERT Fund the Union may receive distributions of income from the Fund. In accordance with the Sponsors Deed all distributions must be loaned back to the Fund until they are expended on welfare or related assistance as agreed upon by the Sponsors. The distributions from the Fund and welfare assistance paid from the loan account are not shown as income or expenditure of the Union as the Union has no control over the funds nor are the funds available for Union purposes.

Notes to the financial statements for the year ended 31 December 2001

### 2. MEMBERS MAY APPLY FOR INFORMATION

In accordance with the requirements of the Industrial Relations Act 1999, the attention of members is drawn to the provisions of Section 556, which reads as follows:

- (1) A member of an organisation may apply to the organisation for information that it must, under regulations, give to its members.
- (2) An application may be made by the registrar for a member.
- (3) The organisation must give the member or, if the registrar applied for a member, the registrar, the information applied for in the way prescribed under a regulation.
- (4) If the information is given to the registrar, the registrar must give the information to the member for whom the registrar made the application.

		2001 \$	2000 \$
3.	CASH		
	Cash on hand	4,200	4,200
	General Account	6,265	17,778
	Prime Account	77,276 *	332,009
	Wages Collected Account	38,313 .	44,190
		126,054	398,177
4.	RECEIVABLES		
	Interest receivable	14,845	4,965
	FEDFA	16,850	16,850
	BCITF Workplace Skills Assessor Funding	19,373	-
	BLF	4,817	10,307
	BERT Fund	16,702	11,386
	Sundry	33,056	12,968
		105,643	56,476
	Less: Provision for non-recovery	(5,000)	(5,000)
		100,643	51,476

## Notes to the financial statements for the year ended 31 December 2001

		2001 \$	2000 \$
_		U U	4
5.	INVESTMENTS Current		
	ANZ Funds Management	_	2,025,324
	Term deposits	2,060,665	
		2,060,665	2,025,324
	Non-Current		
	Queensland Construction Employees Association	332	332
	Units in Trade Union Centre Rockhampton	23,678	23,678
	Union House Partnership	3,789	2,794
		27,799	26,804
		2,088,464	2,052,128
~		<u></u>	<u></u>
6.	PROPERTY, PLANT & EQUIPMENT		
	One sixth share of Union House building	£00 000	500 000
	at independent valuation 1998	500,000	500,000
	Computer equipment - at cost	133,388	102,154
	Less: accumulated depreciation	(71,097)	(55,224)
		62,291	46,930
	Office furniture & equipment - at cost	222,383	197,284
	Less: accumulated depreciation	(154,006)	(168,912)
		68,377	28,372
	Motor vehicles - at cost	778,400	836,118
	Less: accumulated depreciation	(196,405)	(201,739)
		581,995	634,379
		1,212,663	1,209,681

J

## Notes to the financial statements for the year ended 31 December 2001

			2001	2000
			\$	\$
	CREDITORS			
	Trade		39,015	149,669
	GST		57,272	87,265
	Appeals		150,805	8,05
	Sundry Creditors		180,256	340,664
	Wages collected on	behalf of members	40,001	41,695
	Apprenticeship Sch	÷	4,982	125,254
	BCITF Workplace S	Skills Assessor Funding	-	5,824
			472,331	758,428
3.	PROVISIONS			<u></u>
	Current			
	Provision for Annua		288,130	257,563
	Provision for Long	Service Leave	333,436	297,64
			621,566	555,209
	Non-Current		0.000	
	Provision for Long	Service Leave	8,693	8,32
			630,259	563,53
9.	ACCUMULATED	FUNDS		ŧ
	Opening balance		2,301,360	· 2,134,53
	Surplus for the year		95,084	166,82
			2,396,444	2,301,36
10.	ASSET REVALUA	ATION RESERVE		
	Revaluation Union	House - 1/6 share - additional	88,143	88,143
11.	OFFICERS' REM			
	The number of offic	cers whose renumeration was within	-	:
			Number	
	\$50,001 to \$60,0		14	
	\$60,001 to \$70,0		6	
	\$70,001 to \$80,0		1	
12.	PROFESSIONAL The following profe	SERVICES essional services were incurred durin	g the year ended 31	December 20
	Type of service	Provider	S S	
	Audit (2000)	Peden Lavis & Co	9,284	
	Audit (2001)	Michael Rice & Associates	9,000	
	· ···· · · · · · · · · · · · · · · · ·			
	Legal	Quinlan Miller & Treston	9,125	

### Statement of Income and Expenditure for the year ended 31 December 2001

	2001 \$	2000 \$
TOTAL INCOME	3,851,879	3,837,923
TOTAL EXPENDITURE	3,802,401	3,666,098
Surplus prior to Abnormal Item Abnormal Item	49,478	171,825
Change in accounting policy Gift of Medallion to	46,506	-
Barcaldine Workers Heritage Centre Wage claim loss	(900)	(5,000)
SURPLUS FOR THE YEAR	95,084	166,825

These financial statements should be read in conjunction with the notes thereto.

J

J

J

J

]

]

2001         2000           S         S           INCOME	Statement of Income and Expenditure for the year	ended 31 Dece	ember 2001
INCOME           Members contributions received as per FEDFA/ASCJBPP&D administration agreement         I,125,056         1,037,938           Less:         GST Included in dues         (52,062)         (57,465)           Contributions refunded         (1,245)         (1,009)           Dishonoured cheques         (795)         (870)           Commissions         (2,095)         (1,751)           I.068,859         976,843           Members contributions received from or allocated to the following Sub-Branches         1,068,859         976,843           Brisbane         1,248,897         1,234,940           Bundaberg         35,262         28,477           Caims         53,046         39,004           Gladistone         30,313         24,047           Gold Coast         669,828         607,600           Ipswitch         157,946         149,629           Maryborough         21,262         18,759           Rockhampton         49,488         61,388           Townsville         84,382         88,141           Susthine Coast         228,353         256,538           Unallocated         53,727         82,203           Otornsville         3,433,459         3,455,954<			
Members contributions received as per FEDFA/ASCJBPP&D administration agreement         1,125,056         1,037,938           Less: GST Included in dues         (52,062)         (57,465)           Contributions refunded         (1,245)         (1,009)           Dishonoured cheques         (795)         (870)           Commissions         (2,095)         (1,751)           Indexted to the following Sub-Branches         1,068,859         976,843           Members contributions received from or allocated to the following Sub-Branches         1,248,897         1,234,940           Bundaberg         35,262         28,477         Cains           Gold Coast         669,828         607,600           Ipswich         157,946         149,629           Maryborough         21,262         18,759           Rockhampton         49,488         61,388           Toowoomba         49,991         47,366           Towoomba         28,333         2265,538           Mt Isa         2,883         1,680           Less: GST included in dues         (277,865)         (147,600)           Contributions refunded         (4,501)         (4,003)           Dishonoured cheques         (5,794)         (7,694)           Commissions		S	\$
FEDFA/ASCJBPP&D administration agreement         1,125,056         1,037,938           Less:         GST Included in dues         (52,062)         (57,465)           Contributions refunded         (1,245)         (1,009)           Dishonoured cheques         (795)         (870)           Commissions         (2,095)         (1,751)           I,068,859         976,843           Members contributions received from	INCOME		
Less:         GST Included in dues Contributions refunded         (52,062)         (57,465)           Contributions refunded         (1,245)         (1,009)           Dishonoured cheques         (795)         (870)           Commissions         (2,095)         (1,751)           I.068,859         976,843           Members contributions received from or allocated to the following Sub-Branches         1,248,897         1,234,940           Bundaberg         35,262         28,477           Caims         53,046         39,004           Gladistone         30,313         24,047           Gold Coast         669,828         607,600           Ipswich         157,946         149,629           Maryborough         21,262         18,759           Rockhampton         49,488         61,388           Townsville         84,382         88,141           Sunshine Coast         228,353         256,538           Mt Isa         2,723,148         2,667,642           Plus:         Joining fees         1,830         1,680           Less:         GST included in dues         (277,865)         (147,600)           Contributions refunded         (4,501)         (4,003)         Dishonoured cheques <td>Members contributions received as per</td> <td></td> <td></td>	Members contributions received as per		
Contributions refunded         (1,245)         (1,009)           Dishonoured cheques         (795)         (870)           Commissions         (2,095)         (1,751)           I,068,859         976,843           Members contributions received from or allocated to the following Sub-Branches         1,248,897         1,234,940           Bundaberg         35,262         28,477           Cairns         53,046         39,004           Gladstone         30,313         24,047           Gold Coast         669,828         607,600           Ipswich         157,946         149,629           Mackay         37,765         27,981           Maryborough         21,262         18,759           Rockhampton         49,488         61,388           Townsville         84,382         88,141           Sunshine Coast         22,8353         256,558           Unallocated         53,727         82,203           Quarticated         53,727         82,203           Unallocated         147,600         (2,417,600)           Commissions         (22,218)         (30,914)           Unallocated         53,727         82,203           Dishonoured cheques <t< td=""><td>FEDFA/ASCJBPP&amp;D administration agreement</td><td>1,125,056</td><td>1,037,938</td></t<>	FEDFA/ASCJBPP&D administration agreement	1,125,056	1,037,938
Dishonoured cheques         (795)         (870)           Commissions         (2,095)         (1,751)           1,068,859         976,843           Members contributions received from or allocated to the following Sub-Branches         1,248,897         1,234,940           Bundaberg         35,262         28,477           Cairns         53,046         39,004           Gladistone         30,313         24,047           Gold Coast         669,828         607,600           Ipswich         157,946         149,629           Mackay         37,765         27,981           Maryborough         21,262         18,759           Rockhampton         49,488         61,388           Toowoomba         49,991         47,366           Townsville         84,382         88,141           Sunstine Coast         22,853         256,538           Mt Isa         2,888         1,659           Unallocated         53,727         82,203           Quitions refunded         (4,501)         (4,003)           Dishonoured cheques         (5,794)         (7,641           Commissions         (22,218)         (30,914)           Quitions refunded         (4,501) <td>Less: GST Included in dues</td> <td>(52,062)</td> <td>(57,465)</td>	Less: GST Included in dues	(52,062)	(57,465)
Commissions         (2,095)         (1,751)           I,068,859         976,843           Members contributions received from or allocated to the following Sub-Branches         1,248,897         1,234,940           Bundaberg         35,262         28,477           Caims         53,046         39,004           Gladstone         30,313         24,047           Gold Coast         669,828         607,600           Ipswich         157,946         149,629           Maryborough         21,262         18,759           Rockhampton         49,488         61,388           Toowoornba         49,991         47,366           Toownsville         84,382         88,141           Sunshine Coast         228,353         256,538           Mt Isa         2,888         1,569           Unallocated         53,727         82,203           Quintions refunded         (4,501)         (4,003)           Diskonoured cheques         (5,794)         (7,684)           Commissions         (22,218)         (30,914)           Quintions refunded         (4,501)         (4,003)           Diskonoured cheques         (5,794)         (7,684)           Contributions refunded <td>Contributions refunded</td> <td>••••</td> <td>(1,009)</td>	Contributions refunded	••••	(1,009)
Members contributions received from or allocated to the foilowing Sub-Branches         1,068,859         976,843           Brisbane         1,248,897         1,234,940           Bundaberg         35,262         28,477           Caims         53,046         39,004           Gladstone         30,313         24,047           Gold Coast         669,828         607,600           Jpswich         157,946         149,629           Maryborough         21,262         18,759           Rockhampton         49,488         61,388           Toowoomba         49,991         47,366           Townsville         84,382         88,141           Sunshine Coast         228,353         256,538           Mt Isa         2,883         1,569           Unallocated         53,727         82,203           Z,723,148         2,667,642           Plus: Joining fees         1,830         1,680           Less: GST included in dues         (2,77,865)         (147,600)           Contributions refunded         (4,501)         (4,003)           Dishonoured cheques         (5,794)         (7,694)           Commissions         (22,218)         (30,914)           Z,414,600	-	· ·	· ·
Members contributions received from or allocated to the following Sub-Branches           Brisbane         1,248,897         1,234,940           Bundaberg         35,262         28,477           Cairns         33,046         39,004           Gladstone         30,313         24,047           Gold Coast         669,828         607,600           Ipswich         157,946         149,629           Mackay         37,765         27,981           Maryborough         21,262         18,759           Rockhampton         49,488         61,388           Townoomba         49,991         47,366           Townsville         84,382         88,141           Sunshine Coast         228,553         256,538           Mt Isa         2,888         1,569           Unallocated         53,727         82,203           Less: GST included in dues         (277,865)         (147,600)           Contributions refunded         (4,501)         (4,003)           Dishonoured cheques         (5,794)         (7,694)           Commissions         (22,218)         (30,914)           Z,414,600         Z,479,111         2,642           Total members contributions         3,483,45	Commissions	(2,095)	(1,751)
or allocated to the following Sub-Branches           Brisbane         1,248,897         1,234,940           Bundaberg         35,262         28,477           Cairns         33,046         39,004           Gladstone         30,313         24,047           Gold Coast         669,828         607,600           Ipswich         157,946         149,629           Mackay         37,765         27,981           Maryborough         21,262         18,759           Rockhampton         49,488         61,388           Toowoomba         49,991         47,366           Townsville         84,382         88,141           Sunshine Coast         2,28353         256,538           Mt Isa         2,888         1,559           Unallocated         53,727         82,203           Qcontributions refunded         (4,501)         (4,000)           Contributions refunded         (4,501)         (4,000)           Dishonoured cheques         (5,794)         (7,694)           Commissions         (22,218)         (30,914)           Z,414,600         Z,479,111         16,342           Total members contributions         3,483,459         3,455,954 <td></td> <td>1,068,859</td> <td>976,843</td>		1,068,859	976,843
Brisbane         1,248,897         1,234,940           Bundaberg         35,262         28,477           Cairns         53,046         39,004           Gladstone         30,313         24,047           Gold Coast         669,828         607,600           Jpswich         157,946         149,629           Mackay         37,765         27,981           Maryborough         21,262         18,759           Rockhampton         49,488         61,388           Toowoomba         49,991         47,366           Townsville         84,382         88,141           Sunshine Coast         228,353         256,538           Mt Isa         2,888         1,569           Unallocated         53,727         82,203           Z,723,148         2,667,642           Plus:         Joining fees         1,830         1,680           Less:         GST included in dues         (277,865)         (147,600)           Contributions refunded         (4,501)         (4,003)           Dishonoured cheques         (5,794)         (7,694)           Commissions         (22,218)         (30,914)           Z,414,600         2,4479,111         2	Members contributions received from		
Bundaberg         35,262         28,477           Caims         53,046         39,004           Gladstone         30,313         24,047           Gold Coast         669,828         607,600           Ipswich         157,946         149,629           Mackay         37,765         27,981           Maryborough         21,262         18,759           Rockhampton         49,488         61,388           Toowoomba         49,991         47,366           Townsville         84,382         88,141           Sunshine Coast         228,353         256,538           Mt Isa         2,828         1,569           Unallocated         53,727         82,203           Zontributions refunded         (4,501)         (4,003)           Dishonoured cheques         (5,794)         (7,694)           Commissions         (22,218)         (30,914)           Zoid scheme collections         26,192         29,093           Profit from Union House Partnership         995         -           Sundry income and reimbursement         231,022         205,009           Profit on disposal of assets         -         11,147	or allocated to the following Sub-Branches		
Bundaberg         35,262         28,477           Cairns         53,046         39,004           Gladstone         30,313         24,047           Gold Coast         669,828         607,600           Ipswich         157,946         149,629           Mackay         37,765         27,981           Maryborough         21,262         18,759           Rockhampton         49,488         61,388           Toowoomba         49,991         47,366           Townsville         84,382         88,141           Sunshine Coast         228,353         256,538           Mf Isa         2,888         1,569           Unallocated         53,727         82,203           Z.723,148         2,667,642         2,723,148         2,667,642           Plus:         Joining fees         1,830         1,680           Less:         GST included in dues         (27,7865)         (147,600)           Contributions refunded         (4,501)         (4,003)         Dishonoured cheques         (5,794)         (7,694)           Commissions         (22,218)         (30,914)         2,414,600         2,479,111           Total members contributions         3,483,459	Brisbane	1,248,897	1,234,940
Caims         53,046         39,004           Gladstone         30,313         24,047           Gold Coast         669,828         607,600           Ipswich         157,946         149,629           Mackay         37,765         27,981           Maryborough         21,262         18,759           Rockhampton         49,488         61,388           Toowoomba         49,991         47,366           Townsville         84,382         88,141           Sunshine Coast         228,353         256,538           Mt Isa         2,888         1,569           Unallocated         53,727         82,203           Less: GST included in dues         (277,865)         (147,600)           Contributions refunded         (4,501)         (4,003)           Dishonoured cheques         (5,794)         (7,694)           Commissions         (22,218)         (30,914)           Z,414,600         2,479,111         36,342           Tool scheme collections         26,192         29,093           Profit from Union House Partnership         995         -           Sundry income and reimbursement         231,022         205,009           Profit on disposal of a			
Gladstone       30,313       24,047         Gold Coast       669,828       607,600         Ipswich       157,946       149,629         Mackay       37,765       27,981         Maryborough       21,262       18,759         Rockhampton       49,488       61,388         Toowoomba       49,991       47,366         Townsville       84,382       88,141         Sunshine Coast       228,353       256,538         Mt Isa       2,888       1,569         Unallocated       53,727       82,203         Z,723,148       2,667,642         Plus: Joining fees       1,830       1,680         Less: GST included in dues       (277,865)       (147,600)         Contributions refunded       (4,501)       (4,003)         Dishonoured cheques       (5,794)       (7,694)         Commissions       (22,218)       (30,914)         Z,414,600       2,479,111       136,342         Tool scheme collections       26,192       29,093         Profit from Union House Partnership       995       -         Sundry income and reimbursement       231,022       205,009         Profit on disposal of assets       -			•
Gold Coast       669,828       607,600         Ipswich       157,946       149,629         Mackay       37,765       27,981         Maryborough       21,262       18,759         Rockhampton       49,488       61,388         Toowoomba       49,991       47,366         Townsville       84,382       88,141         Sunshine Coast       228,353       256,538         Mt Isa       2,888       1,569         Unallocated       53,727       82,203         Z,723,148       2,667,642         Plus:       Joining fees       1,830       1,680         Less:       GST included in dues       (277,865)       (147,600)         Contributions refunded       (4,501)       (4,003)         Dishonoured cheques       (5,794)       (7,694)         Commissions       (22,218)       (30,914)         Z,414,600       Z,479,1111       3,483,459       3,455,954         Other Income       3,483,459       3,455,954         Other Income       26,192       29,093         Profit from Union House Partnership       995       -         Sundry income and reimbursement       231,022       205,009 <t< td=""><td>Gladstone</td><td>-</td><td>•</td></t<>	Gladstone	-	•
Mackay       37,765       27,981         Maryborough       21,262       18,759         Rockhampton       49,488       61,388         Toowoomba       49,991       47,366         Townsville       84,382       88,141         Sunshine Coast       228,353       256,538         Mt Isa       2,888       1,569         Unallocated       53,727       82,203         2,723,148       2,667,642         Plus: Joining fees       1,830       1,680         Less: GST included in dues       (277,865)       (147,600)         Contributions refunded       (4,501)       (4,003)         Dishonoured cheques       (5,794)       (7,694)         Commissions       (22,218)       (30,914)         2,414,600       2,479,111       106,342         Tool scheme collections       26,192       29,093         Profit from Union House Partnership       995       -         Sundry income and reimbursement       231,022       205,009         Profit on disposal of assets       -       11,147	Gold Coast	669,828	
Maryborough $21,262$ $18,759$ Rockhampton $49,488$ $61,388$ Toowoomba $49,991$ $47,366$ Townsville $84,382$ $88,141$ Sunshine Coast $228,353$ $226,538$ Mt Isa $2,888$ $1,569$ Unallocated $53,727$ $82,203$ $2,723,148$ $2,667,642$ Plus:Joining fees $1,830$ $1,680$ Less:GST included in dues $(277,865)$ $(147,600)$ Contributions refunded $(4,501)$ $(4,003)$ Dishonoured cheques $(5,794)$ $(7,694)$ Commissions $(22,218)$ $(30,914)$ $2,414,600$ $2,479,111$ Total members contributions $3,483,459$ $3,455,954$ Other Income $-378$ $110,211$ $136,342$ Tool scheme collections $26,192$ $29,093$ Profit from Union House Partnership $995$ $-$ Sundry income and reimbursement $231,022$ $205,009$ Profit on disposal of assets $ -$	Ipswich	157,946	149,629
Rockhampton $49,488$ $61,388$ Toowoomba $49,991$ $47,366$ Townsville $84,382$ $88,141$ Sunshine Coast $228,353$ $256,538$ Mt Isa $2,888$ $1,569$ Unallocated $53,727$ $82,203$ $2,723,148$ $2,667,642$ Plus:Joining fees $1,830$ $1,680$ Less:GST included in dues $(277,865)$ $(147,600)$ Contributions refunded $(4,501)$ $(4,003)$ Dishonoured cheques $(5,794)$ $(7,694)$ Commissions $(22,218)$ $(30,914)$ Z,414,600 $2,479,111$ Total members contributions $3,483,459$ $3,455,954$ Other Income $26,192$ $29,093$ Profit from Union House Partnership $995$ $-$ Sundry income and reimbursement $231,022$ $205,009$ Profit on disposal of assets $ 11,147$	Mackay	37,765	27,981
Toowoomba       49,991       47,366         Townsville       84,382       88,141         Sunshine Coast       228,353       256,538         Mt Isa       2,888       1,569         Unallocated       53,727       82,203         2,723,148       2,667,642         Plus:       Joining fees       1,830       1,680         Less:       GST included in dues       (277,865)       (147,600)         Contributions refunded       (4,501)       (4,003)         Dishonoured cheques       (5,794)       (7,694)         Commissions       (22,218)       (30,914)         2,414,600       2,479,111         Total members contributions       3,483,459       3,455,954         Other Income       378         Interest received       110,211       136,342         Tool scheme collections       26,192       29,093         Profit from Union House Partnership       995       -         Sundry income and reimbursement       231,022       205,009         Profit on disposal of assets       -       11,147	Maryborough	21,262	18,759
Townsville $84,382$ $88,141$ Sunshine Coast $228,353$ $256,538$ Mt Isa $228,353$ $256,538$ Unallocated $53,727$ $82,203$ $2,723,148$ $2,667,642$ Plus: Joining fees $1,830$ $1,680$ Less: GST included in dues $(277,865)$ $(147,600)$ Contributions refunded $(4,501)$ $(4,003)$ Dishonoured cheques $(5,794)$ $(7,694)$ Commissions $(22,218)$ $(30,914)$ Z,414,600 $2,479,111$ Total members contributions $3,483,459$ $3,455,954$ Other Income $26,192$ $29,093$ Profit from Union House Partnership $995$ $-$ Sundry income and reimbursement $231,022$ $205,009$ Profit on disposal of assets $ 11,147$	Rockhampton	49,488	, 61,388
Sunshine Coast $228,353$ $256,538$ Mt Isa $2,888$ $1,569$ Unallocated $53,727$ $82,203$ $2,723,148$ $2,667,642$ Plus: Joining fees $1,830$ $1,680$ Less: GST included in dues $(277,865)$ $(147,600)$ Contributions refunded $(4,501)$ $(4,003)$ Dishonoured cheques $(5,794)$ $(7,694)$ Commissions $(22,218)$ $(30,914)$ Z,414,600 $2,479,111$ Total members contributions $3,483,459$ $3,455,954$ Other Income $26,192$ $29,093$ Profit from Union House Partnership $995$ -Sundry income and reimbursement $231,022$ $205,009$ Profit on disposal of assets- $11,147$	Toowoomba	49,991	47,366
Mt Isa $2,888$ $1,569$ Unallocated $53,727$ $82,203$ $2,723,148$ $2,667,642$ Plus: Joining fees $1,830$ $1,680$ Less: GST included in dues $(277,865)$ $(147,600)$ Contributions refunded $(4,501)$ $(4,003)$ Dishonoured cheques $(5,794)$ $(7,694)$ Commissions $(22,218)$ $(30,914)$ Z $2,414,600$ $2,479,111$ Total members contributions $3,483,459$ $3,455,954$ Other Income $110,211$ $136,342$ Tool scheme collections $26,192$ $29,093$ Profit from Union House Partnership $995$ $-$ Sundry income and reimbursement $231,022$ $205,009$ Profit on disposal of assets $ 11,147$	Townsville	84,382	. 88,141
Unallocated $53,727$ $82,203$ $2,723,148$ $2,667,642$ Plus: Joining fees $1,830$ $1,680$ Less: GST included in dues $(277,865)$ $(147,600)$ Contributions refunded $(4,501)$ $(4,003)$ Dishonoured cheques $(5,794)$ $(7,694)$ Commissions $(22,218)$ $(30,914)$ 2,414,600 $2,479,111$ Total members contributions $3,483,459$ $3,455,954$ Other Income $26,192$ $29,093$ Profit from Union House Partnership $995$ $-$ Sundry income and reimbursement $231,022$ $205,009$ Profit on disposal of assets $ 11,147$	Sunshine Coast	228,353	256,538
Plus:Joining fees $2,723,148$ $2,667,642$ Plus:Joining fees $1,830$ $1,680$ Less:GST included in dues $(277,865)$ $(147,600)$ Contributions refunded $(4,501)$ $(4,003)$ Dishonoured cheques $(5,794)$ $(7,694)$ Commissions $(22,218)$ $(30,914)$ 2,414,600 $2,479,111$ Total members contributions3,483,459 $3,455,954$ Other IncomeAssociation of Self Employed Building Workers'-378 $110,211$ $136,342$ Tool scheme collections $26,192$ $29,093$ Profit from Union House Partnership $995$ -Sundry income and reimbursement $231,022$ $205,009$ Profit on disposal of assets- $11,147$	Mt Isa	2,888	1,569
Plus:Joining fees $1,830$ $1,680$ Less:GST included in dues $(277,865)$ $(147,600)$ Contributions refunded $(4,501)$ $(4,003)$ Dishonoured cheques $(5,794)$ $(7,694)$ Commissions $(22,218)$ $(30,914)$ Z,414,600 $2,479,111$ Total members contributions3,483,459 $3,455,954$ Other Income $3,483,459$ $3,455,954$ Other Income $110,211$ $136,342$ Tool scheme collections $26,192$ $29,093$ Profit from Union House Partnership $995$ $-$ Sundry income and reimbursement $231,022$ $205,009$ Profit on disposal of assets $ 11,147$	Unallocated	53,727	. 82,203
Less:GST included in dues $(277,865)$ $(147,600)$ Contributions refunded $(4,501)$ $(4,003)$ Dishonoured cheques $(5,794)$ $(7,694)$ Commissions $(22,218)$ $(30,914)$ 2,414,6002,479,111Total members contributions $3,483,459$ $3,455,954$ Other Income $110,211$ $136,342$ Association of Self Employed Building Workers' $ 378$ Interest received $110,211$ $136,342$ Tool scheme collections $26,192$ $29,093$ Profit from Union House Partnership $995$ $-$ Sundry income and reimbursement $231,022$ $205,009$ Profit on disposal of assets $ 11,147$		2,723,148	2,667,642
Contributions refunded $(4,501)$ $(4,003)$ Dishonoured cheques $(5,794)$ $(7,694)$ Commissions $(22,218)$ $(30,914)$ 2,414,6002,479,111Total members contributions3,483,4593,455,954Other IncomeAssociation of Self Employed Building Workers'-378110,211136,342Tool scheme collections26,19229,093Profit from Union House Partnership995-Sundry income and reimbursement231,022205,009Profit on disposal of assets-111,147	Plus: Joining fees	1,830	1,680
Dishonoured cheques $(5,794)$ $(7,694)$ Commissions $(22,218)$ $(30,914)$ $2,414,600$ $2,479,111$ <b>Total members contributions</b> $3,483,459$ $3,455,954$ <b>Other Income</b> $3,483,459$ $3,455,954$ <b>Other Income</b> $ 378$ Interest received $110,211$ $136,342$ Tool scheme collections $26,192$ $29,093$ Profit from Union House Partnership $995$ $-$ Sundry income and reimbursement $231,022$ $205,009$ Profit on disposal of assets $ 11,147$	Less: GST included in dues	(277,865)	(147,600)
Commissions $(22,218)$ $(30,914)$ $2,414,600$ $2,479,111$ Total members contributions $3,483,459$ $3,455,954$ Other Income $3,483,459$ $3,455,954$ Association of Self Employed Building Workers' $ 378$ Interest received $110,211$ $136,342$ Tool scheme collections $26,192$ $29,093$ Profit from Union House Partnership $995$ $-$ Sundry income and reimbursement $231,022$ $205,009$ Profit on disposal of assets $ 11,147$	Contributions refunded	(4,501)	(4,003)
Z,414,600Z,479,111Total members contributions3,483,4593,455,954Other Income3,483,4593,455,954Association of Self Employed Building Workers'-378Interest received110,211136,342Tool scheme collections26,19229,093Profit from Union House Partnership995-Sundry income and reimbursement231,022205,009Profit on disposal of assets-111,147	Dishonoured cheques	(5,794)	(7,694)
Total members contributions3,483,4593,455,954Other Income-378Association of Self Employed Building Workers'-378Interest received110,211136,342Tool scheme collections26,19229,093Profit from Union House Partnership995-Sundry income and reimbursement231,022205,009Profit on disposal of assets-11,147	Commissions	(22,218)	(30,914)
Other Income-378Association of Self Employed Building Workers'-378Interest received110,211136,342Tool scheme collections26,19229,093Profit from Union House Partnership995-Sundry income and reimbursement231,022205,009Profit on disposal of assets-11,147		2,414,600	2,479,111
Association of Self Employed Building Workers'-378Interest received110,211136,342Tool scheme collections26,19229,093Profit from Union House Partnership995-Sundry income and reimbursement231,022205,009Profit on disposal of assets-11,147	Total members contributions	3,483,459	3,455,954
Interest received110,211136,342Tool scheme collections26,19229,093Profit from Union House Partnership995-Sundry income and reimbursement231,022205,009Profit on disposal of assets-11,147	Other Income		
Tool scheme collections26,19229,093Profit from Union House Partnership995-Sundry income and reimbursement231,022205,009Profit on disposal of assets-11,147	Association of Self Employed Building Workers'	-	378
Profit from Union House Partnership995Sundry income and reimbursement231,022Profit on disposal of assets-11,147	Interest received	110,211	136,342
Sundry income and reimbursement231,022205,009Profit on disposal of assets-11,147	Tool scheme collections	26,192	29,093
Profit on disposal of assets - 11,147	Profit from Union House Partnership	995	-
	Sundry income and reimbursement	231,022	205,009
TOTAL INCOME         3,851,879         3,837,923	Profit on disposal of assets	-	11,147
	TOTAL INCOME	3,851,879	3,837,923

### Income and Expenditure Statement for the year ended 31 December 2001

	2001	2000
	\$	\$
EXPENDITURE		
Administration expenditure	27,129	29,345
Advertising & marketing	6,067	12,478
Affiliation fees Federal	317,899	338,350
FFTS	11,924	13,305
Other	99,640	98,316
Aged auxiliary	15,704	15,910
Amalgamation expenses	1,911	813
Audit fees	16,686	8,865
BERT contributions	64,230	60,740
CIPQ Insurance	13,200	-
Computer expenses	12,546	6,938
Communications	77,842	75,201
Conference expenses	22,753	9,652
Convention expenses	-	44,649
Delegates fees and lost time	1,324	851
Depreciation Motor vehicles	156,923	157,757
Furniture, equipment and computers	30,453	31,094
Donations	8,310	2,940
Donations for political objects	21,980	900
Employee Entitlemen Annual leave	27,739	11,469
Long service leave	34,100	41,326
Fringe benefits tax	35,051	30,439
GST Expenses	,	6,930
International delegates	22,891	8,878
Journal expenses	48,131	38,281
Labor day expenses	4,323	4,697
Legal fees	19,635	134,405
Loss from Union House		1,874
Loss on disposal of assets	18,803	-
Miscellaneous expenses	1,695	1,711
Motor vehicle expenses	169,215	169,304
Organising expenses	166,991	162,999
Payroll tax	90,506	71,095
Postage	28,882	36,903
Printing and stationery	51,267	39,305
Rent and cleaning	24,269	26,452
Salaries: Elected Officials	1,302,466	1,227,650
Accounting service	83,121	77,764
Employees	291,421	249,732
SMC & state executive expenses	59,757	37,663
Sub-branch expenses	9,555	9,940
Subscriptions	1,980	3,656
Superannuation	382,892	339,337
Tool claims paid	2,487	11,331
Training	4,168	8,456
Workcover insurance	14,535	6,397
TOTAL EXPENDITURE	3,802,401	3,666,098
·	······	



Level 8, Terrace Towers 80 William Street, East Sydney, NSW 2011 Telephone: (02) 8374 6666 Fax: (02) 9380 6990

Mr. Gregory Williams Construction, Forestry, Mining and Energy Union, FFTS Union QLD Divisional Branch 2nd Floor 366 Upper Roma Street BRISBANE QLD 4000

Dear Mr. Williams

### Re Financial Return for CFMEU, FFTS Union Division, Queensland Branch for year ended 31 December 2001 (FR 2001/724)

Receipt is acknowledged of the letter from State Secretary WW Trohear dated 28 November 2002 which advises the date of the second meeting where the financial documents were finally adopted as being the State Delegates Convention 25 July 2002.

These documents meet the requirements of the Workplace Relations Act 1996 and have now been filed.

Yours sincerely,

Cast- Pige

Caroline Pryor NSW Statutory Service Branch

04 December 2002



#### Level 8, Terrace Towers 80 William Street, East Sydney, NSW 2011 Telephone: (02) 8374 6666 Fax: (02) 9380 6990

Mr. Wallace Trohear CFMEU-Construction and General Division, Queensland Construction Workers Divisional Branch /FFTS Union Division 366 Upper Roma Street BRISBANE QLD 4000

Dear Mr. Trohear

### Re: Lodgement of Financial Statements for Construction, Forestry, Mining and Energy Union- FFTS Union Division, Queensland for the year ended 31 December 2001 (FR2001/724)

Receipt is acknowledged of the financial statements for the CFME Industrial Union of Employees, Queensland, which were lodged, in support of the FFTS Queensland Financial Statements, in the Registry on 3 December 2002.

It is noted that you advise that steps have been taken to ensure that lodgement of financial statements for the FFTS Union Divsion Qld branch will be together with a copy of the supporting CFMEIUE, Qld financial statements in future years.

These documents, together meet the requirements of the Workplace Relations Act 1996 and have now been filed.

Yours sincerely,

Certil i Pr

Caroline Pryor NSW Statutory Services Branch

04 December 2002