

20 May 2011

Mr Wayne Forno State Secretary Transport Workers Union of Australia New South Wales Branch

By email: info@nsw.twu.com.au

Attention: Ms Diane Tollett

Finance Manager

Dear Mr Forno,

Re: Financial report of the Transport Workers Union of Australia, New South Wales Branch for year ended 31 December 2010 (FR2010/2861)

I acknowledge receipt of the financial report of the New South Wales Branch of the Transport Workers Union of Australia for the year ended 31 December 2010. I also acknowledge receipt of supplementary information on 19 and 20 May 2011 being the Designated Officer's Certificate and Concise Report.

The financial report has now been filed and you are not required to take any further action in respect of the report lodged. The report will also appear on our website at http://www.eairc.gov.au/179vnsw/financial.

Comments to assist preparation of future financial reports

Concise Report

Under section 265(2) of the Fair Work (Registered Organisations) Act 2009 (the RO Act), a concise report may only be provided to members if the committee of management resolves to do so. Future financial reports should contain a statement stating that the concise report was provided to members pursuant to a committee of management resolution.

Designated Officer's Certificate

The first and last paragraphs incorrectly refer to section 174(1) of the RO Act. These references should be changed to section 268 and section 266 respectively.

Employees' Benefits

I note that in the Statement of Comprehensive Income, salaries of officers and employees are reported separately. Under Reporting Guidelines 11(g) and (h) benefits such as leave entitlements must also be reported separately.

Similarly, Reporting Guidelines 14(c) and (d) require that liabilities relating to employees' benefits, such as in the Statement of Financial Position, also be reported separately.

Telephone: (03) 8661 7777

Facsimile: (03) 9655 0401

I note that some of the abovementioned matters were raised in relation to the Branch's previous financial report. It would be much appreciated if these matters are addressed in future financial reports.

If you have any queries regarding the above, please do not hesitate to contact me on (03) 8661 7988 or by email at olaf.richter@fwa.gov.au.

Yours sincerely,

Olaf Richter

Tribunal Services and Organisations

Fair Work Australia



Transport Workers Union of Australia NSW Branch

Phones (02) 9912 0700 - Fere (02) 93914933 - Hinefletinfo@nxvatrucomau - ABN 824302 530 293

Wayne Forno State Secretary

RECEIVED

OF RECEIVED

FAIR WORK AUSTRALIA

OF STATE WORK AUSTRALIA

OF

6th May, 2011

Fair Work Australia GPO Box 1994 MELBOURNE VIC 3001

ATTENTION: Cynthia Lo-Booth

Dear Madam

RE: Annual Return for year ending 31st December, 2010

Please find attached Financial Statements and Certificate by Authorised Officer for year ending 31st December, 2010.

If you require any further information please do not hesitate to contact Dianne Tollett from my office on (02) 99120700.

Your faithfully,

Ray Hayes

Senior Executive Officer

www.nswtwu.org





Transport Workers Union of Australia NSW Branch

Home (02) 9212 0700 - Fere (02) 9321 4953 - Fine fleit foot switcher om an of 312 24 302 550 226

Wayne Forno State Secretary

6th May, 2011

Fair Work Australia GPO Box 1994 MELBOURNE VIC 3001

ATTENTION: Cynthia Lo-Booth

Dear Madam


RE: Annual Return for year ending 31st December, 2010

I, Wayne Forno, State Secretary of the Transport Workers Union of Australia NSW Branch hereby certify that the attached Financial Statements are a true copy of the Financial Statements for 31st December, 2010.

Yours faithfully,

Wayne Forno State Secretary

www.nswtwu.org





TRANSPORT WORKERS' UNION OF AUSTRALIA NEW SOUTH WALES BRANCH

FINANCIAL REPORT FOR THE YEAR ENDED 31 DECEMBER 2010



NEW SOUTH WALES BRANCH

ANALYSIS OF FINANCIAL STATEMENTS

The Transport Workers' Union of Australia New South Wales Branch present its reports for the 2010 financial year.

Statement of Comprehensive Income and Statement of Financial Position:

The Branch continues to operate within expectations.

Overall income from Members Contributions/Entrance Fees increased by \$20,356 to \$529,846 from \$509,490 in 2009.

Service Fees increased by \$147,650 in line with agreement to \$822,563 from \$674,913 in the prior year.

Total expenditure was \$1,536,570 (2009: \$1,063,327). Employee Benefits increased by \$1,439, Sustentation Fees to the Transport Workers' Union of Australia increased by \$274,531 and Meeting and Conference Expenses increased by \$9,095.

Operating Surplus for the year was \$21,575 before expenses relating to prior years of \$185,438, which resulted in a deficit for the year of \$163,863 (2009: surplus of \$132,261).


The Branch continues to perform to expectations. The loan from Transport Workers' Union of New South Wales has been settled in full by the Branch in this financial year.

Cash Flow Statement

The cash flow of the Branch has been managed to ensure liabilities are met when they fall due. Cash at the end of the year amounted to \$167,880 and reflects the decrease in cash flows experienced during the year.

WAYNE FORNO BRANCH SECRETARY

25 March 2011



TRANSPORT WORKERS' UNION OF AUSTRALIA NEW SOUTH WALES BRANCH

OPERATING REPORT

The Branch Committee of Management presents its operating report of the Transport Workers' Union of Australia New South Wales Branch for the financial year ended 31 December 2010.

- 1. The principal activities of the Branch are aimed at the improvement of wages and working conditions for members. There were no changes to those activities during the financial year.
- 2. There were no significant changes to the Branch's financial affairs during the year.
- 3. The Branch's principal activities resulted in a deficit for the year of \$163,863 (2009: Surplus of \$132,261).
- 4. All members have a right to resign in accordance with rule 16.1 of the Union's Registered Rules and section 174(1) of the Fair Work (Registered Organisations) Act 2009. In accordance with section 174(1) of the Registered Organisations) Act 2009 a member of an organisation may resign from membership by written notice addressed and delivered to a person designated for the purpose in the rules of the organisation or a Branch of the organisation. There was no change to this rule during the year.
- 5 Mr Wayne Forno is an alternate director of TWU Super.
- 6. At the end of the financial year the number of registered members of the Branch was 40,501.
- 7. The number of persons who were employees of the reporting unit on 31 December 2010 was 3, where the number of employees includes both full-time employees and part-time employees measured on a full-time equivalent basis;
- 8. The names of each person who were members of the Branch Committee of Management at any time during the financial year are as follows:

Name	Period Position Held
George Clarke	1 January 2010 to 31 December 2010
Charles McKay	1 January 2010 to 31 December 2010
Paul Eid	1 January 2010 to 31 December 2010
Brian Beckwith	1 January 2010 to 31 December 2010
Wayne Forno	1 January 2010 to 31 December 2010
Bruce Penton	1 January 2010 to 31 December 2010
Richard Olsen	1 January 2010 to 31 December 2010
Michael Forbes	1 January 2010 to 31 December 2010
Klaus Pinkas	1 January 2010 to 31 December 2010
Ted Cook	1 January 2010 to 8 November 2010 (Retired)
Dennis Willcox	1 January 2010 to 31 December 2010
lan Sherwood	1 January 2010 to 31 December 2010
Trevor Binskin	1 January 2010 to 31 December 2010
Stephen Pettiford	1 January 2010 to 31 December 2010
David Cole	1 January 2010 to 31 December 2010
Roger Chaplin	1 January 2010 to 8 November 2010 (Resigned)
Richard Cockburn	8 November 2010 to 31 December 2010 (Appointed)
Doug Fox	27 March 2010 to 31 December 2010 (Appointed)
Donald McPherson	8 November 2010 to 31December 2010 (Appointed)
Mark Trevillian	27 March 2010 to 31 December 2010 (Appointed)

Signed in accordance with a resolution of the Branch Committee of Management:

GEORGE CLARKE 25 March, 2011

lebuh

WAYNE FORNO



NEW SOUTH WALES BRANCH

BRANCH COMMITTEE OF MANAGEMENT'S STATEMENT

On 25 March, 2011, the Branch Committee of Management of the Transport Workers' Union of Australia, New South Wales Branch, passed the following resolution in relation to the general purpose financial report (GPFR) of the Branch for the year ended 31 December 2010.

The Branch Committee of Management declares in relation to the GPFR that in its opinion:

- (a) the financial report and notes comply with the Australian Accounting Standards;
- (b) the financial report and notes comply with the reporting guidelines of the General Manager of Fair Work Australia;
- (c) the financial report and notes give a true and fair view of the financial performance, financial position and cash flows of the Branch for the financial year ended 31 December 2010:
- (d) there are reasonable grounds to believe that the Branch will be able to pay its debts as and when they become due and payable; and
- (e) during the financial year ended 31 December 2010 and since the end of the financial year:
 - (i) meetings of the Branch Committee of Management were held in accordance with the rules of the organisation and the rules of the Branch; and
 - (ii) the financial affairs of the Branch have been managed in accordance with the rules of the organisation and the rules of the Branch; and
 - (iii) the financial records of the Branch have been kept and maintained in accordance with the Fair Work (Registered Organisations) Act 2009 and the Fair Work (Registered Organisations) Regulations 2009; and
 - (iv) the financial records of the Branch have been kept, as far as practicable, in a consistent manner to each of the other Branches and national office of the organisation; and
 - (v) no information has been sought in any request of a member of the Branch or the General Manager of Fair Work Australia under section 272 of the Fair Work (Registered Organisations) Act 2009; and
 - (vi) no order for inspection of the financial records was made by Fair Work Australia under section 273 of the Fair Work (Registered Organisations) Act 2009.
- (f) during the financial year ended 31 December 2010 the Branch did not participate in any recovery of wages activity.

For the Branch Committee of Management:

WAYNE FORNO

25 March 2011



NEW SOUTH WALES BRANCH

STATEMENT OF COMPREHENSIVE INCOME FOR THE YEAR ENDED 31 DECEMBER 2010

	Note	2010 \$	2009 \$
INCOME		·	•
Contributions and Entrance Fees Interest Property Rentals	1(a)	529,846 3,306 14,129	509,490 1,939 9,160
Service Fees - Transport Workers' Union of New South Wales Sundry Income		822,563 2,863	674,913 86
TOTAL INCOME		1,372,707	1,195,588
LESS EXPENDITURE			
Depreciation expense		8,671	4,854
Employee benefits expense			
Accrued Annual Leave		6,252	(5,556)
Fringe Benefits Tax Long Service Leave		1,953 2,922	- 12,807
Salaries - Officers		167,137	164,249
Salaries - Employees		17,587	22,503
Superannuation		16,770	17,179
		212,621	211,182
Other expenses			
Administration Fees - Transport Workers' Union of New South Wales		75.000	00 207
Affiliation Fees		75,000 13,990	88,397 11,589
Audit and Accountancy Fees		10,950	15,000
Audit and Accountancy Fees – Prior Year		800	990
Badges		-	2,123
Bank Charges		19,782	26,538
Commission		572	[,] 570
Computer Costs		1,461	98
Country Organising Expense		1,041	614
Donations		909	864
Electricity		2,948	3,691
Freight		97	62
General Expenses		9,832	4,327
Insurance		2,585	1,130
Legal and Professional Fees Meeting and Conference Expenses		10.000	273
Meeting and Conference Expenses Motor Car Expenses		19,988 13,777	10,893 9,932
Officials expenses		2,361	9,932 1,911
Payroll Tax		12,745	11,786
Postage		561	1,465
Printing and Stationery		2,779	2,386
Property Expenses		41,782	39,583
Staff Training		<i>,</i> -	880
Telephones		20,332	10,987
Sustentation Fees - NSW		811,286	536,003
Sustentation Fees - ACT		52,985	53,737
Training Levy		11,277	11,462
		1,129,840	847,291
TOTAL EXPENDITURE		1,351,132	1,063,327



NEW SOUTH WALES BRANCH

STATEMENT OF COMPREHENSIVE INCOME FOR THE YEAR ENDED 31 DECEMBER 2010 (Cont'd)	2010 \$	2009 \$
OPERATING SURPLUS FOR THE YEAR	21,575	132,261
EXPENSES OF PRIOR YEARS Sustentation Fees ACT – Prior Year Service Fees Prior Years – Transport Workers' Union of New	5,404	-
South Wales Administration Fees Prior Years - Transport Workers' Union	97,036	-
of New South Wales	82,998	
(DEFICIT)/SURPLUS FOR THE YEAR	(163,863)	132,261
OTHER COMPREHENSIVE INCOME		
TOTAL COMPREHENSIVE INCOME FOR THE YEAR	(163,863)	132,261



NEW SOUTH WALES BRANCH

STATEMENT OF FINANCIAL POSITION AS AT 31 DECEMBER 2010

	NOTE	2010 \$	2009 \$
ASSETS Current Assets Cash and cash equivalents	4	167,880	476,696
Investments Receivables Prepayments	5 6	3,325 175,054 10,324	2,460 155,929
Total Current Assets		356,583	635,085
Non Current Assets Property, Plant and Equipment	7	43,810	52,481
Total Non Current Assets		43,810	52,481
TOTAL ASSETS		400,393	687,566
LIABILITIES Current Liabilities Payables Provision for Accrued Annual Leave	8	252,341 19,274	384,825 13,022
Total Current Liabilities		271,615	397,847
Non Current Liabilities Provision for Long Service Leave		15,729	12,807
Total Non Current Liabilities		15,729	12,807
TOTAL LIABILITIES		287,344	410,654
NET ASSETS		113,049	276,912
ACCUMULATED FUNDS		113,049	276,912



NEW SOUTH WALES BRANCH

STATEMENT OF CHANGES IN ACCUMULATED FUNDS FOR THE YEAR ENDED 31 DECEMBER 2010

	Accumulated Funds \$
Balance at 1 January 2009	144,651
Total Comprehensive Income for the Year	132,261
Balance at 31 December 2009	276,912
Total Comprehensive Income for the Year	(163,863)_
Balance at 31 December 2010	113,049



NEW SOUTH WALES BRANCH

STATEMENT OF CASH FLOWS FOR THE YEAR ENDED 31 DECEMBER 2010

	Note	2010	2009
CASH FLOW FROM OPERATING ACTIVITIES		\$	\$
Receipts from Members - Contributions and Entrance Fees Service Fees from Transport Workers' Union of New South		511,757	509,490
Wales Payments to Transport Workers' Union of New South		720,567	673,544
Wales – Administration Fees Payments to Suppliers and Employees		(89,457) (410,105)	(88,397) (280,219)
Payments to Transport Workers' Union of Australia - Sustentation Fees & Levies Interest Received		(933,975) 3,306	(549,724) 1,939
Other Receipts		16,127	9,246
NET CASH (USED IN) PROVIDED BY OPERATING			
ACTIVITIES	10	(181,780)	275,879
CASH FLOW FROM INVESTING ACTIVITIES			
Payment for property, plant and equipment			(57,335)_
NET CASH USED IN INVESTING ACTIVITIES			(57,335)
CASH FLOW FROM FINANCING ACTIVITIES			
Loan Repayment to Transport Workers' Union of New South Wales		(427.026)	
South Wales		(127,036)	
NET CASH USED IN FINANCING ACTIVITIES		(127,036)	
NET (DECREASE) INCREASE IN CASH HELD		(308,816)	218,544
Cash at beginning of Year		476,696	258,152
CASH AT END OF YEAR	10	167,880	476,696



NEW SOUTH WALES BRANCH

NOTES TO AND FORMING PART OF THE FINANCIAL STATEMENTS FOR THE YEAR ENDED 31 DECEMBER 2010

1. STATEMENT OF ACCOUNTING POLICIES

The financial report is a general purpose financial report that has been prepared in accordance with Australian equivalents to International Financial Reporting Standards (AIFRS), other authoritative pronouncements of the Australian Accounting Standards Board, Urgent Issues Group Interpretations and the Fair Work (Registered Organisations) Act 2009.

Compliance with Australian equivalents to International Financial Reporting Standards ensures that the financial report comprising the financial statements and notes thereto, complies with International Financial Reporting Standards (IFRS) except for:

- Segment reporting because AASB 114 "Segment Reporting" does not apply to not-forprofit organisations.
- Impairment of assets under AASB 136 "Impairment of assets"
- The accounting for revenues from grants and other non-reciprocal contributions under AASB1004 "Contributions" does not apply to not-for-profit organisations.

BASIS OF PREPARATION

The financial report is for the New South Wales Branch of the Transport Workers' Union of Australia, and in accordance with the Fair Work (Registered Organisations) Act 2009 the Branch is a reporting unit. The Transport Workers' Union of Australia is an organisation registered under the Fair Work (Registered Organisations) Act 2009. The New South Wales Branch is a Branch of the registered organisation. In accordance with the Act the Union is a body corporate and has perpetual succession. By virtue of this method of incorporation, the Union and the New South Wales Branch are not subject to the *Corporations Act 2001*.

The financial report has been prepared on the basis of historical costs. Cost is based on the fair values of the consideration given in exchange for assets. The accounting policies have been consistently applied, unless otherwise stated.

The following is a summary of the significant accounting policies adopted by the Branch in the preparation of the financial report.

(a) Revenue

Contributions and entrance fees are accounted for on a cash basis. The application of this basis has been refined this year to include amounts paid by members prior to year end that were in transit at year end. This has had the effect of increasing contributions by \$18,089 and increasing the operating surplus for the year by \$18,089.

Service Fees from the Transport Workers' Union of New South Wales are accounted for on an accrual basis.

Interest is accounted for on an accrual basis.


Property rentals are accounted for on an accrual basis.

(b) Income tax

No provision for Income Tax is necessary as Industrial Trade Unions are exempt from Income Tax under Section 50-15 of the Income Tax Assessment Act 1997.

(c) Employee Entitlements

Provision is made for the Branch's liability for employee benefits arising from services rendered by employees to balance date. Employee benefits expected to be settled within one year have been measured at the amounts expected to be paid when the liability is settled plus related on costs.



NEW SOUTH WALES BRANCH

NOTES TO AND FORMING PART OF THE FINANCIAL STATEMENTS FOR THE YEAR ENDED 31 DECEMBER 2010 (Cont'd)

1. STATEMENT OF ACCOUNTING POLICIES (cont'd)

(c) Employee Entitlements (cont'd)

Other employee benefits payable later than one year have been measured at the amounts expected to be paid when the liability is settled, plus related on-costs. In the case of Long Service Leave this results in an amount not materially different to that achieved by discounting future cash flows.

Contributions are made by the Branch to employee superannuation funds and are charged as expenses when incurred.

(d) Investments

All investments and other financial assets are initially stated at cost, being the fair value of consideration given plus acquisition costs. Purchases and sales of investments are recognised on trade date, which is the date on which the entity commits to purchase, or sell the asset. Accounting policies for each category of investments and other financial assets subsequent to initial recognition are set out below.

Available-for-sale financial assets

Investments, which are classified as available for sale, are measured at fair value.

(e) Goods and Services Tax

Revenues, expenses and assets are recognised net of the amount of GST, except where the amount of GST incurred is not recoverable from the Australian Tax Office. In these circumstances the GST is recognised as part of the cost of acquisition of the asset or as part of an item of the expense. Receivables and payables on the statement of financial position are shown inclusive of GST.

(f) Accounting Standards Issued But Not Yet Effective

There have been no accounting standards issued which will impact the financial report in future periods and which are not yet effective.

2. ACCOUNTING ESTIMATES AND JUDGEMENTS

Estimates and judgements are continually evaluated and are based on historical experience and other factors, including expectations of future events that are believed to be reasonable under the circumstances.

(a) Critical accounting estimates and assumptions

The Branch makes estimates and assumptions concerning the future. The resulting accounting estimates by definition seldom equal the related actual results. There are no estimates and assumptions that have a significant risk of causing a material adjustment to the carrying amounts of assets and liabilities.

(b) Critical judgments in applying the Branch's accounting principles

There are no critical judgements that have a significant risk of causing a material adjustment to the carrying amounts of assets and liabilities.



NEW SOUTH WALES BRANCH

NOTES TO AND FORMING PART OF THE FINANCIAL STATEMENTS FOR THE YEAR ENDED 31 DECEMBER 2010 (Cont'd)

3. INFORMATION TO BE PROVIDED TO MEMBERS OR THE GENERAL MANAGER OF FAIR WORK AUSTRALIA

In accordance with the requirements of the Fair Work (Registered Organisations) Act 2009, the attention of members is drawn to the provisions of Sub-Sections (1), (2) and (3) of Section 272 of the Fair Work (Registered Organisations) Act 2009 which read as follows:

- (1) A member of a reporting unit, or the General Manager of Fair Work Australia, may apply to the reporting unit for specified prescribed information in relation to the reporting unit to be made available to the person making the application.
- (2) The application must be in writing and must specify the period within which, and the manner in which, the information is to be made available. The period must not be less than 14 days after the application is given to the reporting unit.
- (3) A Reporting unit must comply with an application made under subsection (1).

4. CASH AND CASH EQUIVALENTS 1,125 850 Cash on Hand Cash at Bank 166,755 475,846 167,880 476,696 5. INVESTMENTS 3,325 2,460 6. RECEIVABLES 3,325 2,460 6. RECEIVABLES 18,089 - Contributions in Transit Debtor - Transport Workers' Union of New South Wales Sundry Debtors 155,576 150,616 Sundry Debtors 1,389 5,313 7. PROPERTY, PLANT AND EQUIPMENT 57,335 57,335 Less Accumulated Depreciation (13,525) (4,854) MOVEMENTS IN CARRYING AMOUNTS 43,810 52,481 Balance at 1 January 2010 52,481 52,481 Additions - - Disposals - - Depreciation (8,671) (8,671) Balance at 31 December 2010 43,810 43,810			2010 \$	2009 \$
Cash at Bank 166,755 475,846 167,880 476,696 5. INVESTMENTS 3,325 2,460 4. Available-for-Sale Financial Assets Listed shares at fair value 3,325 2,460 6. RECEIVABLES 18,089 -	4.	CASH AND CASH EQUIVALENTS	,	·
5. INVESTMENTS Available-for-Sale Financial Assets Listed shares at fair value 3,325 2,460 6. RECEIVABLES Contributions in Transit Debtor - Transport Workers' Union of New South Wales Sundry Debtors 155,576 150,616 Sundry Debtors 1,389 5,313 175,054 155,929 7. PROPERTY, PLANT AND EQUIPMENT Motor Vehicles at cost Less Accumulated Depreciation 57,335 57,335 Less Accumulated Depreciation (13,525) (4,854) MOVEMENTS IN CARRYING AMOUNTS Motor Vehicles Total Balance at 1 January 2010 52,481 52,481 Additions Disposals Depreciation - - Depreciation (8,671) (8,671)				
Available-for-Sale Financial Assets Listed shares at fair value 3,325 2,460 6. RECEIVABLES Contributions in Transit Debtor - Transport Workers' Union of New South Wales Sundry Debtors 1,389 5,313 175,054 155,929 7. PROPERTY, PLANT AND EQUIPMENT Motor Vehicles at cost Less Accumulated Depreciation (13,525) (4,854) MOVEMENTS IN CARRYING AMOUNTS Balance at 1 January 2010 52,481 52,481 Additions Disposals Depreciation (8,671) (8,671) Balance at 31 December 2010			167,880	476,696
Listed shares at fair value 3,325 2,460 6. RECEIVABLES Contributions in Transit 18,089 - Debtor - Transport Workers' Union of New South Wales 155,576 150,616 Sundry Debtors 1,389 5,313 175,054 155,929 7. PROPERTY, PLANT AND EQUIPMENT Motor Vehicles at cost 57,335 57,335 Less Accumulated Depreciation (13,525) (4,854) MOVEMENTS IN CARRYING AMOUNTS Motor Vehicles Total Balance at 1 January 2010 52,481 52,481 Additions - Disposals - Depreciation (8,671) (8,671)	5.	INVESTMENTS		
Contributions in Transit 18,089 - Debtor - Transport Workers' Union of New South Wales 155,576 150,616 Sundry Debtors 1,389 5,313 175,054 155,929 7. PROPERTY, PLANT AND EQUIPMENT Motor Vehicles at cost 57,335 57,335 Less Accumulated Depreciation (13,525) (4,854) MOVEMENTS IN CARRYING AMOUNTS Balance at 1 January 2010 52,481 52,481 Additions - - Disposals - - Depreciation (8,671) (8,671) Balance at 31 December 2010 (8,671)			3,325	2,460
Debtor - Transport Workers' Union of New South Wales	6.	RECEIVABLES		
Wales 155,576 150,616 Sundry Debtors 1,389 5,313 175,054 155,929 7. PROPERTY, PLANT AND EQUIPMENT Motor Vehicles at cost Less Accumulated Depreciation Less Accumulated Depreciation 57,335 57,335 Less Accumulated Depreciation (13,525) (4,854) MOVEMENTS IN CARRYING AMOUNTS Motor Vehicles Total Balance at 1 January 2010 52,481 52,481 Additions - - Disposals - - Depreciation (8,671) (8,671) Balance at 31 December 2010			18,089	-
7. PROPERTY, PLANT AND EQUIPMENT Motor Vehicles at cost		Wales	•	•
Motor Vehicles at cost Less Accumulated Depreciation 57,335 (4,854) MOVEMENTS IN CARRYING AMOUNTS 43,810 52,481 Balance at 1 January 2010 52,481 52,481 Additions - Disposals Depreciation - (8,671) Depreciation Balance at 31 December 2010 (8,671)		Sundry Debiors		
Less Accumulated Depreciation	7.	PROPERTY, PLANT AND EQUIPMENT		
## MOVEMENTS IN CARRYING AMOUNTS Motor Vehicles Total			•	•
MOVEMENTS IN CARRYING AMOUNTS Motor Vehicles Total Balance at 1 January 2010 52,481 52,481 Additions - - Disposals - - Depreciation (8,671) (8,671) Balance at 31 December 2010 (8,671) (8,671)		Less Accumulated Depreciation	(13,525)	(4,854)
Balance at 1 January 2010 52,481 52,481 Additions Disposals Depreciation (8,671) Balance at 31 December 2010			43,810	52,481
Balance at 1 January 2010 52,481 52,481 Additions Disposals Depreciation (8,671) Balance at 31 December 2010		MOVEMENTS IN CARRYING AMOUNTS		
Additions			Motor Vehicles	Total
Disposals Depreciation Balance at 31 December 2010 (8,671) (8,671)			52,481	52,481
Depreciation (8,671) (8,671)			-	-
Balance at 31 December 2010 43,810 43,810		Depreciation	(8,671)	(8,671)
		Balance at 31 December 2010	43,810	43,810



NEW SOUTH WALES BRANCH

NOTES TO AND FORMING PART OF THE FINANCIAL STATEMENTS FOR THE YEAR ENDED 31 DECEMBER 2010 (Cont'd)

		2010 \$	2009 \$
8.	PAYABLES		
	Creditor - Transport Workers' Union of New South Wales Creditor - Transport Workers' Union of Australia Creditors and Accruals GST Payable Loan from Transport Workers' Union of New South Wales	68,541 161,859 21,299 642	214,882 34,785 8,122 127,036
		252,341	_384,825_
9.	FINANCIAL DEPENDENCE		
	The Transport Workers' Union of Australia New South Wales Brongoing financial support of the Transport Workers' Union of N		
	pay its debts as and when they fall due.	2010 \$	2009 \$
10.	CASH FLOW INFORMATION	Ψ	Ψ
	 (a) For the purpose of the Statement of Cash Flows, Cash includes: Cash on Hand and in at call deposits with banks or financial institutions, net of bank overdrafts. 		
	Cash at Bank Cash on Hand	166,755 1,125	475,846 850
		167,880	476,696
	(b) Reconciliation of cash flow from operations with operating result		
	Net (Deficit) Surplus	(163,863)	132,261
	Non cash flows in operating results		
	Depreciation Shares market value movement	8,671 (865)	4,854 -
	Changes in Assets and Liabilities		
	Increase in Contributions in Transit (Increase) in Debtor -	(18,089)	-
	Transport Workers' Union of New South Wales (Increase) in Prepayments and Sundry Debtors Increase in Employee Entitlement Provisions (Decrease)/Increase in GST Payable (Decrease)/Increase in Creditors and Accruals (Decrease)/Increase in Creditor-Transport Workers' Union of Australia Increase in amount payable to Transport Workers' Union of New South Wales	(4,960) (6,400) 9,174 (7,480) (13,486) (53,023) 68,541	(1,369) (5,313) 7,251 1,877 7,905 128,413
	CASH FLOWS FROM OPERATIONS	(181,780)	275,879



NEW SOUTH WALES BRANCH

NOTES TO AND FORMING PART OF THE FINANCIAL STATEMENTS FOR THE YEAR ENDED 31 DECEMBER 2010 (Cont'd)

11. FINANCIAL RISK MANAGEMENT

(a) General objectives, policies and processes

The Branch is exposed to risks that arise from its use of financial instruments. This note describes the Branch's objectives, policies and processes for managing those risks and the methods used to measure them.

There have been no substantive changes in the Branch's exposure to financial instrument risk, its objectives, policies and processes for managing those risks or the methods used to measure them from previous periods unless otherwise stated in this note.

The Branch's financial instruments consist mainly of deposits with banks, trade receivables and payables. The main risks the Branch is exposed to through its financial instruments are interest rate risk (see section (e)), liquidity risk and credit risk.

The Branch Committee of Management has overall responsibility for the determination of the Branch's risk management objectives and policies and whilst retaining ultimate responsibility for them, the Branch Committee of Management makes investment decisions after considering appropriate advice.

(b) Credit Risk

Credit risk is the risk that the other party to a financial instrument will fail to discharge their obligation resulting in the Branch incurring a financial loss. This usually occurs when debtors fail to settle their obligations owing to the Branch.

There is no concentration of credit risk with respect to current and non-current receivables.

The maximum exposure to credit risk, excluding the value of any collateral or other security, at balance date to recognised financial assets is the carrying amount of those assets, net of any provision for doubtful debts, as disclosed below:

	Note	2010 \$	2009 \$		
Cash at bank	4	166,755	475,846		
The cash at bank is held in high quality Australian financial institutions.					
Debtor – Transport Workers' Union of New South Wales	6	155,576	150,616		
Sundry Debtors and Contributions in Transit	_	19,478	5,313		
Total loans and receivables	_	175,054	155,929		

There has been no history of default and all receivables are likely to be repaid within the expected terms.



NEW SOUTH WALES BRANCH

NOTES TO AND FORMING PART OF THE FINANCIAL STATEMENTS FOR THE YEAR ENDED 31 DECEMBER 2010 (Cont'd)

11. FINANCIAL RISK MANAGEMENT (Cont'd)

(c) Liquidity Risk

Liquidity risk is the risk that the Branch may encounter difficulties raising funds to meet commitments associated with financial liabilities.

The Branch is exposed to this risk, as at 31 December 2010 it had \$167,880 (\$476,696 – 2009) of cash and cash equivalents to meet these obligations as they fall due. Financial liabilities at 31st December 2010 totalled \$251,699 (\$376,703 – 2009). The Branch relies on the ongoing financial support of the Transport Workers' Union of New South Wales as disclosed at Note 9 to the accounts.

(d) Market Risk

Market risk arises from the use of interest bearing, tradable financial instruments. It is the risk that the fair value or future cashflows of a financial instrument will fluctuate because of changes in interest rates (interest rate risk) or other market factors (other price risk (f)).

(e) Interest Rate Risk

The Branch's exposure to interest rate risk, which is the risk that a financial instrument's value will fluctuate as a result of changes in market interest rates and the effective weighted average interest rates on those financial assets and liabilities are summarised below.

31 December 2010	Floating interest rate	Fixed interest rate	Non- interest bearing	Total
Financial Assets	\$	\$	\$	\$
Cash and cash equivalents	166,755	-	1,125	167,880
Receivables			175,054	175,054
·	166,755	-	176,179	342,934
Weighted average Interest rate Financial Liabilities	0.80%			
Payables			(251,699)	(251,699)
Net financial assets/(liabilities)	166,755		(75,520)	91,235
31 December 2009				
Financial Assets				
Cash and cash equivalents	475,846	_	850	476,696
Receivables	-	_	155,929	155,929
	475.040		450 770	000 005
	475,846		156,779_	632,625
Weighted average Interest rate Financial Liabilities	0.79%			
Payables			(376,703)	(376,703)
Net financial assets/(liabilities)	475,846		(219,924)	255,922



TRANSPORT WORKERS' UNION OF AUSTRALIA

NEW SOUTH WALES BRANCH

NOTES TO AND FORMING PART OF THE FINANCIAL STATEMENTS FOR THE YEAR ENDED 31 DECEMBER 2010 (Cont'd)

11. FINANCIAL RISK MANAGEMENT (Cont'd)

(e) Interest Rate Risk

The following tables demonstrate the sensitivity to a reasonably possible change in interest rates, with all other variables held constant, of the Branch's profit (through the impact on floating rate and short term deposit financial assets).

Sensitivity Analysis

2010	Carrying Amount	+0.5% (50 basis points) Profit	-0.5% (50 basis points) Loss
	\$	\$	\$
Cash at Bank	166,755	834	(834)
2009	Carrying Amount	+0.5% (50 basis	- 0.5% (50 basis
•	Alliount	points)	points)
		Profit	Loss
	\$	\$	\$
Cash at Bank	475,846	2,379	(2,379)

(f) Other Price Risks

The Branch does not invest in shares or derivatives therefore it does not expose itself to the fluctuations in price that are inherent in such a market.

(g) Foreign Exchange Risk

The Branch is not directly exposed to foreign exchange rate risk.

12. RELATED PARTY TRANSACTIONS

Transactions with related parties are on normal terms and conditions no more favourable than those available to other parties, unless otherwise stated.

- (a) The aggregate amount of remuneration paid to officers during the financial year is disclosed in the Financial Report
- (b) The aggregate amount paid during the financial year to a superannuation plan in respect of elected full time officers is \$8,250 (2009 \$7,917).
- (c) There have been no other transactions between the officers and the Branch other than those relating to their membership of the Branch and the reimbursement by the Branch in respect of expenses incurred by them in the performance of their duties. Such transactions have been on conditions no more favourable than those which it is reasonable to expect would have been adopted by parties at arm's length.
- (d) Service Fees received from and Administration Fees paid to the Transport Workers' Union of New South Wales are disclosed as income and expenses respectively in the Statement of Comprehensive Income and as cash received and cash paid respectively in the Statement of Cash Flows.
- (e) Amounts receivable from and payable to the Transport Workers' Union of New South Wales at balance date are disclosed at Note 6 and Note 8 of the accounts respectively.



TRANSPORT WORKERS' UNION OF AUSTRALIA

NEW SOUTH WALES BRANCH

NOTES TO AND FORMING PART OF THE FINANCIAL STATEMENTS FOR THE YEAR ENDED 31 DECEMBER 2010 (Cont'd)

13. RELATED PARTY TRANSACTIONS (Cont'd)

The ultimate controlling entity of the Branch is the Transport Workers' Union of Australia.

Transactions with Ultimate Controlling Entity:

- (a) Sustentation Fees and Levies are disclosed as expenses in the Statement of Comprehensive Income and as payments in the Statement of Cash Flows.
- (b) The amounts payable to the Ultimate Controlling Entity at balance date are disclosed in the Statement of Financial Position.

14. SUPERANNUATION

Employees of the Branch are entitled to benefits from a superannuation plan on retirement, disability or death. The Branch participated in a defined contribution plan. The benefits provided under this plan are based on accumulated contributions and earnings for each employee. The Branch's liability is limited to paying the contributions to the plan.

15.	COMMITMENTS	2010	2009
	Costs in respect of operating leases on property and office equipment:	\$	\$
	Less than one yearOne to five yearsGreater than five years	2,592 8,640 -	36,737 91,394
		11,232	128,131

16. BRANCH DETAILS

The Registered Office of the Branch is:

31 Cowper Street
PARRAMATTA NSW 2150





Tel: +61 2 9286 5555 Fax: +61 2 9286 5599 www.bdo.com.au

Level 19, 2 Market St Sydney NSW 2000 GPO Box 2551 Sydney NSW 2001 Australia

INDEPENDENT AUDITOR'S REPORT

To the members of the Transport Workers' Union of Australia New South Wales Branch.

We have audited the accompanying financial report of Transport Workers' Union of Australia, New South Wales Branch, which comprises the statement of financial position as at 31 December 2010, and the statement of comprehensive income, statement of changes in accumulated funds and statement of cash flows for the year then ended, a summary of significant accounting policies, other explanatory notes and the Branch Committee of Management's statement.

Responsibility of the Branch Committee of Management and Secretary of the Branch

The Branch Committee of Management and the Secretary of the Branch are responsible for the preparation and fair presentation of the financial report in accordance with Australian Accounting Standards (including the Australian Accounting Interpretations) and the Fair Work (Registered Organisations) Act 2009. This responsibility also includes establishing and maintaining internal controls relevant to the preparation and fair presentation of the financial report that is free from material misstatement, whether due to fraud or error; selecting and applying appropriate accounting policies; and making accounting estimates that are reasonable in the circumstances.

Auditor's Responsibility

Our responsibility is to express an opinion on the financial report based on our audit. We conducted our audit in accordance with Australian Auditing Standards. These Auditing Standards require that we comply with relevant ethical requirements relating to audit engagements and plan and perform the audit to obtain reasonable assurance whether the financial report is free from material misstatement.

An audit involves performing procedures to obtain audit evidence about the amounts and disclosures in the financial report. The procedures selected depend on the Auditor's judgement, including the assessment of the risks of material misstatement of the financial report, whether due to fraud or error. In making those risk assessments, the Auditor considers internal control relevant to the entity's preparation and fair presentation of the financial report in order to design audit procedures that are appropriate in the circumstances, but not for the purpose of expressing an opinion on the effectiveness of the entity's internal control. An audit also includes evaluating the appropriateness of accounting policies used and the reasonableness of accounting estimates made by the Branch Committee of Management and the Secretary of the Branch, as well as evaluating the overall presentation of the financial report.

We believe that the audit evidence we have obtained is sufficient and appropriate to provide a basis for our audit opinion.

Independence

In conducting our audit, we have complied with the independence requirements of the Australian professional accounting bodies and the Fair Work (Registered Organisations) Act 2009.





INDEPENDENT AUDITOR'S REPORT (Cont'd)

Auditor's Opinion

In our opinion the general purpose financial report of Transport Workers' Union of Australia New South Wales Branch is presented fairly in accordance with applicable Australian Accounting Standards and the requirements imposed by Part 3 of Chapter 8 of the Fair Work (Registered Organisations) Act 2009.

220

BDO Audit (NSW-VIC) Pty Ltd

David McLean

Director

Member of Institute of Chartered Accountants And Holder of Current Public Practice Certificate Registered Company Auditor SYDNEY NSW 2000

25 March 2011



Certificate of Authorised Officer

I, Wayne Forno, being the State Secretary of the Transport Workers Union of Australia NSW Branch certify:

- The documents lodged herewith are copies of the Full Report and the Concise Report referred to in section 174(1) of the Fair Work (Registered Organisations) Act 2009.
- The Full Report was presented to a meeting of the Branch Committee of Management of the reporting unit (1st Meeting) on 25th March, 2011; and
- That the Concise Report was lodged to be provided to members on the 11th April, 2011; and
- That the Full Report was presented to a meeting of the Branch Committee of Management of the reporting unit (2nd Meeting) on 6th May , 2011; in accordance with section 174(1) of the Fair Work (Registered Organisations) Act 2009.

WEmo
Wayne Forno State Secretary
18/5/11
Date

CONCISE FINANCIAL REPORT
FOR THE YEAR ENDED 31 DECEMBER 2010

DISCUSSION AND ANALYSIS OF THE FINANCIAL STATEMENTS

Information on the Transport Workers' Union of Australia New South Wales Branch Concise Financial Report:

The financial statements and disclosures in the Concise Financial Report have been derived from the 2010 financial report of the Transport Workers' Union of Australia New South Wales Branch.

A copy of the full financial report and auditors report can be sent to any member, free of charge, upon request.

This discussion and analysis is provided to assist members in understanding the Concise Report. The discussion and analysis is based on Transport Workers' Union of Australia New South Wales Branch 2010 financial report.

Statement of Comprehensive Income and Statement of Financial Position:

The Branch continues to operate within expectations.

Overall income from Members Contributions/Entrance Fees increased by \$20,356 to \$529,846 from \$509,490 in 2009.

Service Fees increased by \$147,650 in line with agreement to \$822,563 from \$674,913 in the prior year.

Total expenditure was \$1,536,570 (2009: \$1,063,327). Employee Benefits increased by \$1,439, Sustentation Fees to the Transport Workers' Union of Australia increased by \$274,531 and Meeting and Conference Expenses increased by \$9,095.

Operating Surplus for the year was \$21,575 before expenses relating to prior years of \$185,438, which resulted in a deficit for the year of \$163,863 (2009: surplus of \$132,261).

The Branch continues to perform to expectations. The loan from Transport Workers' Union of New South Wales has been settled in full by the Branch in this financial year.

Cash Flow Statement

The cash flow of the Branch has been managed to ensure liabilities are met when they fall due. Cash at the end of the year amounted to \$167,880 and reflects the decrease in cash flows experienced during the year.

WAYNE FORNO BRANCH SECRETARY

25 March 2011

OPERATING REPORT

The Branch Committee of Management presents its operating report of the Transport Workers' Union of Australia New South Wales Branch for the financial year ended 31 December 2010.

- 1. The principal activities of the Branch are aimed at the improvement of wages and working conditions for members. There were no changes to those activities during the financial year.
- 2. There were no significant changes to the Branch's financial affairs during the year.
- The Branch's principal activities resulted in a deficit for the year of \$163,863 (2009: Surplus of \$132,261).
- 4. All members have a right to resign in accordance with rule 16.1 of the Union's Registered Rules and section 174(1) of the Fair Work (Registered Organisations) Act 2009. In accordance with section 174(1) of the Registered Organisations) Act 2009 a member of an organisation may resign from membership by written notice addressed and delivered to a person designated for the purpose in the rules of the organisation or a Branch of the organisation. There was no change to this rule during the year.
- 5 Mr Wayne Forno is an alternate director of TWU Super.
- 6. At the end of the financial year the number of registered members of the Branch was 40,501.
- 7. The number of persons who were employees of the reporting unit on 31 December 2010 was 3, where the number of employees includes both full-time employees and part-time employees measured on a full-time equivalent basis;
- 8. The names of each person who were members of the Branch Committee of Management at any time during the financial year are as follows:

Name	Period Position Held
George Clarke	1 January 2010 to 31 December 2010
Charles McKay	1 January 2010 to 31 December 2010
Paul Eid	1 January 2010 to 31 December 2010
Brian Beckwith	1 January 2010 to 31 December 2010
Wayne Forno	1 January 2010 to 31 December 2010
Bruce Penton	1 January 2010 to 31 December 2010
Richard Olsen	1 January 2010 to 31 December 2010
Michael Forbes	1 January 2010 to 31 December 2010
Klaus Pinkas	1 January 2010 to 31 December 2010
Ted Cook	1 January 2010 to 8 November 2010 (Retired)
Dennis Willcox	1 January 2010 to 31 December 2010
lan Sherwood	1 January 2010 to 31 December 2010
Trevor Binskin	1 January 2010 to 31 December 2010
Stephen Pettiford	1 January 2010 to 31 December 2010
David Cole	1 January 2010 to 31 December 2010
Roger Chaplin	1 January 2010 to 8 November 2010 (Resigned)
Richard Cockburn	8 November 2010 to 31 December 2010 (Appointed)
Doug Fox	27 March 2010 to 31 December 2010 (Appointed)
Donald McPherson	8 November 2010 to 31December 2010 (Appointed)
Mark Trevillian	27 March 2010 to 31 December 2010 (Appointed)

Signed in accordance with a resolution of the Branch Committee of Management:

GEORGE CLARKE 25 March, 2011 **WAYNE FORNO**

BRANCH COMMITTEE OF MANAGEMENT'S STATEMENT

On 25 March, 2011, the Branch Committee of Management of the Transport Workers' Union of Australia New South Wales Branch, passed the following resolution in relation to the general purpose financial report (GPFR) of the Branch for the year ended 31 December 2010.

The Branch Committee of Management declares in relation to the GPFR that in its opinion:

- (a) the financial report and notes comply with the Australian Accounting Standards;
- (b) the financial report and notes comply with the reporting guidelines of the General Manager of Fair Work Australia;
- (c) the financial report and notes give a true and fair view of the financial performance, financial position and cash flows of the Branch for the financial year ended 31 December 2010;
- (d) there are reasonable grounds to believe that the Branch will be able to pay its debts as and when they become due and payable; and
- (e) during the financial year ended 31 December 2010 and since the end of the financial year:
 - (i) meetings of the Branch Committee of Management were held in accordance with the rules of the organisation and the rules of the Branch; and
 - (ii) the financial affairs of the Branch have been managed in accordance with the rules of the organisation and the rules of the Branch; and
 - (iii) the financial records of the Branch have been kept and maintained in accordance with the Fair Work (Registered Organisations) Act 2009 and the Fair Work (Registered Organisations) Regulations 2009; and
 - (iv) the financial records of the Branch have been kept, as far as practicable, in a consistent manner to each of the other Branches and national office of the organisation; and
 - (v) no information has been sought in any request of a member of the Branch or the General Manager of Fair Work Australia under section 272 of the Fair Work (Registered Organisations) Act 2009; and
 - (vi) no order for inspection of the financial records was made by Fair Work Australia under section 273 of the Fair Work (Registered Organisations) Act 2009.
- (f) during the financial year ended 31 December 2010 the Branch did not participate in any recovery of wages activity.

For the Branch Committee of Management:

WAYNE FORNO

25 March 2011

STATEMENT OF COMPREHENSIVE INCOME FOR THE YEAR ENDED 31 DECEMBER 2010

FOR THE YEAR ENDED 31 DECEMBER 2010	2010 \$	2009 \$
INCOME		
Contributions and Entrance Fees Interest	529,846 3,306	509,490 1,939
Property Rentals Service Fees - Transport Workers' Union of New	14,129	9,160
South Wales Sundry Income	822,563 2,863	674,913 86
TOTAL INCOME	1,372,707	1,195,588
LESS EXPENDITURE		
Depreciation expense	8,671	4,854
Employee benefits expense	0.050	(E.EEQ)
Accrued Annual Leave	6,252	(5,556)
Fringe Benefits Tax Long Service Leave	1,953 2,922	12,807
Salaries - Officers	167,137	164,249
Salaries - Employees	17,587	22,503
Superannuation	16,770	17,179
Other expenses	212,621	211,182
Administration Fees - Transport Workers' Union of New		
South Wales	75,000	88,397
Affiliation Fees	13,990	11,589
Audit and Accountancy Fees	10,950	15,000
Audit and Accountancy Fees – Prior Year	800	990
Badges	-	2,123
Bank Charges	19,782	26,538
Commission	572	570
Computer Costs	1,461	98
Country Organising Expense	1,041	614
Donations	909	864
Electricity	2,948	3,691
Freight General Expanses	97 9,832	62 4,327
General Expenses Insurance	2,585	1,130
Legal and Professional Fees	2,000	273
Meeting and Conference Expenses	19,988	10,893
Motor Car Expenses	13,777	9,932
Officials expenses	2,361	1,911
Payroll Tax	12,745	11,786
Postage	561	1,465
Printing and Stationery	2,779	2,386
Property Expenses	41,782	39,583
Staff Training	<u>.</u>	880
Telephones	20,332	10,987
Sustentation Fees - NSW	811,286	536,003
Sustentation Fees - ACT	52,985	53,737
Training Levy	11,277	11,462
Total EVENING INC	1,129,840	847,291
TOTAL EXPENDITURE	1,351,132	1,063,327_

STATEMENT OF COMPREHENSIVE INCOME FOR THE YEAR ENDED 31 DECEMBER 2010 (Cont'd)

	2010 \$	2009 \$
OPERATING SURPLUS FOR THE YEAR	21,575	132,261
EXPENSES OF PRIOR YEARS		
Sustentation Fees ACT – Prior Year	5,404	_
Service Fees Prior Years – Transport Workers' Union of New South Wales	97,036	-
Administration Fees Prior Years - Transport Workers' Union of New South Wales	82,998	
(DEFICIT)/SURPLUS FOR THE YEAR	(163,863)	132,261
OTHER COMPREHENSIVE INCOME		**
TOTAL COMPREHENSIVE INCOME FOR THE YEAR	(163,863)	132,261

STATEMENT OF FINANCIAL POSITION AS AT 31 DECEMBER 2010

	2010 \$	200 9 \$
ASSETS Current Assets		
Cash and cash equivalents	167,880	476,696
Investments	3,325	2,460
Receivables	175,054 10,324	155,929
Prepayments		
Total Current Assets	356,583	635,085
Non Current Assets		
Property, Plant and Equipment	43,810	52,481
	43,810	52 491
Total Non Current Assets	43,010	52,481
TOTAL ASSETS	400,393	687,566
LIABILITIES		
Current Liabilities		
Payables	252,341	384,825
Provision for Accrued Annual Leave	19,274	13,022
Total Current Liabilities	271,615	397,847
New Comment Linking		
Non Current Liabilities Provision for Long Service Leave	15,729	12,807
Total Non Current Liabilities	15,729	12,807
TOTAL LIABILITIES	<u>287,344</u>	410,654
NET ASSETS	113,049	276,912
ACCUMULATED FUNDS	113,049_	276,912

STATEMENT OF CHANGES IN ACCUMULATED FUNDS FOR THE YEAR ENDED 31 DECEMBER 2010

	Accumulated Funds
	\$
Balance at 1 January 2009	144,651
Total Comprehensive Income for the year	132,261
Balance at 31 December 2009	276,912
Total Comprehensive Income for the year	(163,863)
Balance at 31 December 2010	113,049

STATEMENT OF CASH FLOWS FOR THE YEAR ENDED 31 DECEMBER 2010

	2010	2009
CASH FLOW FROM OPERATING ACTIVITIES	\$	\$
Receipts from Members - Contributions and Entrance Fees Service Fees from Transport Workers' Union of New South	511,757	509,490
Wales Payments to Transport Workers' Union of New South Wales	720,567	673,544
-Administration Fees	(89,457)	(88,397)
Payments to Suppliers and Employees Payments to Transport Workers' Union of Australia	(410,105)	(280,219)
- Sustentation Fees	(933,975)	(549,724)
Interest Received	3,306	1,939
Other Receipts	<u>16,127</u>	9,246
NET CASH PROVIDED BY OPERATING ACTIVITIES	(181,780)	275,879_
CASH FLOW FROM INVESTING ACTIVITIES		
Payment for property, plant and equipment	-	(57,335)
NET CASH USED IN INVESTING ACTIVITIES	-	(57,335)_
CASH FLOW FROM FINANCING ACTIVITIES		
Loan Repayment to Transport Workers' Union of New		
South Wales	(127,036)	
NET CASH USED IN FINANCING ACTIVITIES	(127,036)	
NET (DECREASE) INCREASE IN CASH HELD	(308,816)	218,544
Cash at beginning of Year	476,696	258,152_
CASH AT END OF YEAR	167,880	476,696

NOTES TO THE FINANCIAL STATEMENTS FOR THE YEAR ENDED 31 DECEMBER 2010

NOTE 1: BASIS OF PREPARATION OF THE CONCISE FINANCIAL REPORT

The Concise Financial Report has been prepared in accordance with Australian equivalents to International Financial Reporting Standards (AIFRS), other authoritative pronouncements of the Australian Accounting Standards Board, Urgent Issues Group Interpretations and the Fair Work (Registered Organisations) Act 2009.

The financial statements, specific disclosures and other information included in the Concise Financial Report are derived from and are consistent with the full report of the Transport Workers' Union of Australia New South Wales Branch. The Concise Financial Report cannot be expected to provide as detailed an understanding of the financial performance, financial position and financing and investing activities of Transport Workers' Union of Australia New South Wales Branch as the full financial report.

NOTE 2: INFORMATION TO BE PROVIDED TO MEMBERS OR THE GENERAL MANAGER OF FAIR WORK AUSTRALIA

In accordance with the requirements of the Fair Work (Registered Organisations) Act 2009, the attention of members is drawn to the provisions of Sub-Sections (1), (2) and (3) of Section 272 of the Fair Work (Registered Organisations) Act 2009 which read as follows:

- (1) A member of a reporting unit, or the General Manager of Fair Work Australia, may apply to the reporting unit for specified prescribed information in relation to the reporting unit to be made available to the person making the application.
- (2) The application must be in writing and must specify the period within which, and the manner in which, the information is to be made available. The period must not be less than 14 days after the application is given to the reporting unit.
- (3) A reporting unit must comply with an application made under subsection (1).

NOTE 3: FINANCIAL DEPENDENCE

The Transport Workers' Union of Australia New South Wales Branch is dependent upon the ongoing financial support of the Transport Workers' Union of New South Wales in order to pay its debts as and when they fall due.



Tel: +61 2 9286 5555 Fax: +61 2 9286 5599 Level 19, 2 Market St Sydney NSW 2000 GPO Box 2551 Sydney NSW 2001 Australia

INDEPENDENT AUDITOR'S REPORT

To the members of the Transport Workers' Union of Australia New South Wales Branch

Scope

We have audited the Concise Financial Report of Transport Workers' Union of Australia New South Wales Branch for the financial year ended 31 December 2010 comprising the Branch Committee of Management's Statement, Statement of Comprehensive Income, Statement of Financial Position, Statement of Changes in Accumulated Funds, Statement of Cash Flows and notes to the financial statements. The Branch Committee of Management and the Branch Secretary are responsible for the financial report. We have conducted an independent audit of this financial report in order to express an opinion on it to the members.

Our audit has been conducted in accordance with Australian Auditing Standards to provide reasonable assurance whether the Concise Financial Report is free of material misstatement. We have also performed an independent audit of the full financial report of Transport Workers' Union of Australia New South Wales Branch for the year ended 31 December 2010. Our audit report on the full financial report was signed on 25 March 2011, and was not subject to any qualification.

Our procedures in respect of the audit of the Concise Financial Report included testing that the information in the Concise Financial Report is consistent with the full financial report, and examination, on a test basis, of evidence supporting the amounts and other disclosures which were not directly derived from the full financial report. These procedures have been undertaken to form an opinion whether, in all material respects, the Concise Financial Report is presented fairly in accordance with Accounting Standards and the Fair Work (Registered Organisations) Act 2009.

Audit Opinion

In our opinion, the Concise Financial Report of Transport Workers' Union of Australia New South Wales Branch complies with Accounting Standards and the Fair Work (Registered Organisations) Act 2009.

BDO Audit (NSW-VIC) Pty Ltd

David McLean

Director

Member of Institute of Chartered Accountants And Holder of Current Public Practice Certificate Registered Company Auditor SYDNEY NSW 2000

25 March, 2011